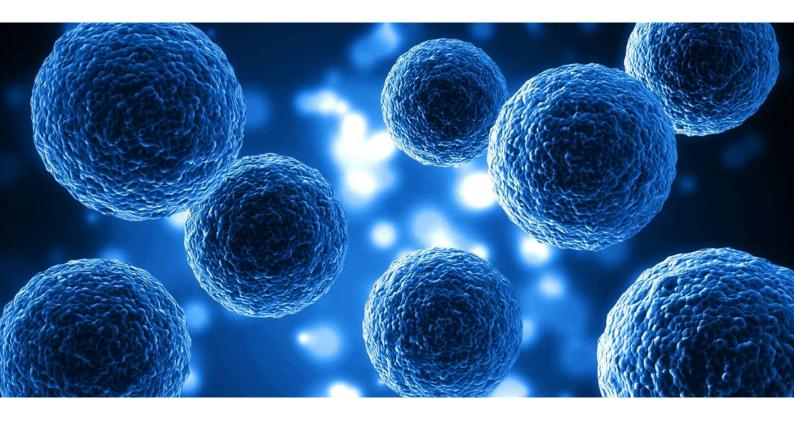


# SWISS MEDICAL NETWORK



# **INDEX**

FOREWORD	
SCIENCE AND INNOVATION, OR HOW SWISS MEDICAL NETWORK	
IS PUSHING ITS BOUNDARIES TO NEW HORIZONS	3
KEY MESSAGES	5
STRATEGIZING RESEARCH FOR IMPACT	7
RESEARCH	8
RESEARCH ORGANIZATION AND STRUCTURE	8
Structure, bodies and research axes	9
RESEARCH GOVERNANCE	10
RESEARCH STRATEGY	14
ONGOING RESEARCH DOMAINS	17
Cell Therapies	17
Digital Health and Data Science in Healthcare	24
Genomics	24
Internal Medicine	24
Interventional Radiology	24
Neurosurgery	25
Oncology	26
Ophthalmology	29
Orthopedic Surgery	35
Osteoarticular Pathologies	35
Outcome Research - Value-Based Medicine	35
Preventive and Diagnostic Medicine	36
Quality Assurance	37
Regenerative Medicine	38
Supportive Care	39
Surgery: Plastic and Reconstructive Surgery, Lymphatic Surgery,	
Microsurgery and Supermicrosurgery	40
Urology	40
Complementary actions	41
Scientific Partnerships	49
MAIN SCIENTIFIC PROGRAMS AND RESEARCH SITES	50
ON-GOING RESEARCH: STUDY PROTOCOLS	52
IMPACT OF RESEARCH PROGRAMS ON PATIENT PATHWAYS	58
EDUCATION	62
	68

SCIENTIFIC PUBLICATIONS IN PEER-REVIEWED JOURNALS	71
Cell Therapies	71
Genomics	71
Internal Medicine	71
Neurosurgery	72
Oncology	73
Ophthalmology	78
Orthopedic Surgery	80
Radiology	81
Regenerative Medicine	81
Surgery	81
Urology	91
SCIENTIFIC COMMUNICATIONS	92
Oncology	92
Orthopedic Surgery	94
Spinal Surgery	94
Urology	95

# FOREWORD – SCIENCE AND INNOVATION, OR HOW SWISS MEDICAL NETWORK IS PUSHING ITS BOUNDARIES TO NEW HORIZONS

As highlighted in previous annual reports, Swiss Medical Network is advancing its research initiatives under the «Science and Innovation» framework, which forms the core of its scientific strategy.

These initiatives focus primarily on two key areas: clinical and translational research.

At Swiss Medical Network, clinical research spans a range of medical specialties, including oncology, orthopedics, ophthalmology, interventional radiology, neurosurgery, regenerative medicine, and urology. Current clinical studies are exploring new pharmaceuticals and biologic treatments in fields like oncology and regenerative medicine, as well as cutting-edge medical technology in neurosurgery and ophthalmology. Of note, the partnership agreement established in 2023 between Swiss Medical Network and the European Institute of Oncology in Milan will significantly strengthen and expedite the clinical research conducted by our Group in its ongoing battle against cancer over the past three decades.

Translational research at Swiss Medical Network aims to bridge the gap between laboratory discoveries and clinical applications. This research emphasizes precision medicine, also known as personalized medicine, and the identification of predictive biomarkers. Key examples include using targeted next-generation sequencing (NGS) to enhance tumor treatment responses in patients with lung cancer, melanoma, or ovarian carcinoma, moving away from the traditional one-size-fits-all approach.

A major goal of Swiss Medical Network is to integrate the research efforts of the Genolier Innovation Hub with clinical teams to strengthen biomedical ecosystems in collaboration with national and international partners.

In 2023, the Network's research teams demonstrated their commitment to expanding the scope of biomolecular and technological innovations, thereby pushing the boundaries of scientific exploration.

Jacques Bernier, MD Chief Science Officer Swiss Medical Network

# SCIENCE AND INNOVATION: KEY FIGURES

14/21Clinics and Hospitals with active research teams

16 Research programs

5

Main research domains Oncology - Ophthalmology Orthopedics - Surgery - Genomics

# 139

Publications (Including Swiss Medical Network co-authorships)

8 On-going

clinical studies

>50

Scientific communications

9 Publications in journals with impact factor 2.0-10.0 29\*

Publications in journals with impact factor >10.0-50.0 \* IF: 5>50.0

# **KEY MESSAGES**

#### **EMPHASIS ON INNOVATION**

- Swiss Medical Network aligns its priorities with ongoing biomedical research initiatives in collaboration with Genolier Innovation Network and other scientific partners.
- Science and Innovation plays a pivotal role in expediting the transition of innovative solutions to clinical practice, particularly in precision medicine.
- Collaboration with external entities: Science and Innovation places a strong emphasis on collaboration, working closely with federal and international organizations like the Réseau Romand d'Oncologie, EPFL-Lausanne, ETHZ-Zurich, SAKK-Bern, EORTC-Brussels, IRCAD-Strasbourg, IEO-Milan, and more.

#### FOCUS ON RESEARCH PROGRAMS

- Swiss Medical Network is actively involved in translational, clinical and technology-driven research.
- It also initiates outcome research programs through Science and Innovation to promote access to value-based medicine and integrated care.

#### STRUCTURES AND ORGANIZATION

- Science and Innovation creates «bench to bedside» ecosystems to ensure access to clinical studies at Clinique de Genolier and other Swiss Medical Network sites.
- It facilitates coordinated efforts among researchers within Swiss Medical Network, including the consolidation of databases.
- The organization forms partnerships with key Swiss institutions engaged in biomedical research, such as Biopôle in Lausanne and StartUp Club SITEM-Insel in Bern.

#### **OPERATIONAL ASPECTS**

- Science and Innovation actively participates in prospective clinical trials while adhering to strict quality assurance and bioethical standards.
- It broadens its scientific scope to encompass emerging areas like data science, digital health, and genomics.
- The organization proactively forecasts and monitors the scientific needs of researchers in real-time.
- It hosts events exclusively dedicated to innovation and Research & Development.
- Additionally, Science and Innovation promotes scientific educational and training programs to support the growth of knowledge and skills in the field.



# STRATEGIZING RESEARCH FOR IMPACT

In biomedical medicine as in most research domains, scientific knowledge is gained and strengthened through systematic and careful observation of the pre-clinical and clinical endpoints defined by research teams. In general, to access knowledge requires the use of rigorous algorithms pertaining to sequential steps, ranging from the «from bench to bedside» approaches selected to address the relevant issue(s) to the methodologies applied to solve specific problems raised by complex clinical settings.

Nowadays health and healthcare are experiencing both increasing challenges (such as economic pressures) and growing reform opportunities (such as moves to value-based strategies). Both of them significantly impact our translational and clinical research strategies, whatever their types (academic or company-driven). At the same time, the fact that these strategies and policies are getting more and more complex exacerbates the necessity to make well focused choices, especially in private entities such as Swiss Medical Network.

Furthermore, strategizing biomedical research does have a significant impact on scientist's, doctor's and patient's options, organizational intricacies of combined investigational methods, and treatment outcomes. Last but not least, our choices are also to be defined in a way that our research pathways play important roles in enhancing sustainability imperatives and differentiation objectives.

In our 2022 scientific report, we pointed out how much the concept of «almost all development may be co-development» was one of the mottos we privilege along the «scalability» processes of our Science and Innovation community.

This is indeed an important part of the objectives that we are pursuing in framework of the research programs our teams are developing, with our efforts put forth in 5 main directions:

- 1. in regards to clinical translational research, to use evidence-based model systems;
- 2. regarding med-tech research models, to adopt and qualify innovative technologies;
- 3. with respect to education: to use and develop efficient, clinically relevant training tools;
- 4. in terms of regulation: to focus on patient centric requirements;
- 5. in regards to **interaction between translational research and patient engagement**: to involve active patients in the framework of studies with strong translational vocation.

Interdisciplinary, evidence-based models and accurate identification of clinical needs are among the main requirements to put in place if we want to move our innovative solutions discoveries more efficiently into the clinical setting, especially when we deal with new drugs.

# RESEARCH

## RESEARCH ORGANIZATION AND STRUCTURE

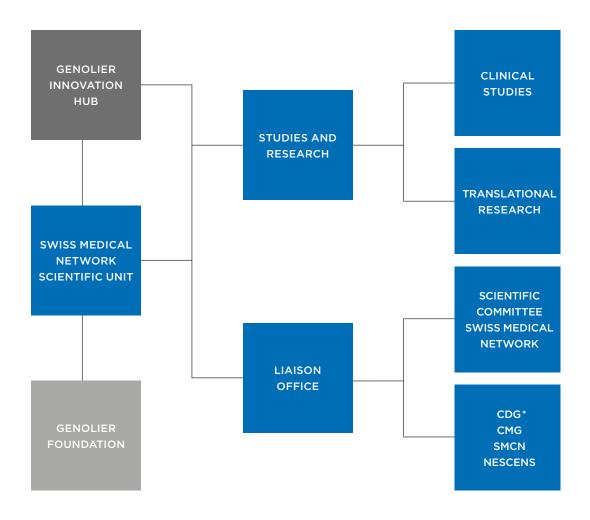
- The Scientific Executive Committee is a governing body with various advisory and supervisory functions, reporting directly to Swiss Medical Network's Board of Directors. Its role is to support and promote research at all sites.
- The Swiss Medical Network Scientific Committee coordinates plans and policies between the two entities, with a view to take concerted actions, fosters and aligns cooperation and strategies regarding the development of research programs conducted within Swiss Medical Network and other related organizations. Its focus lies in:
  - Paving the way for high-quality research;
  - Incentivizing the creation and development of research units in specific areas;
  - Spotlighting interactions with internal and external research institutes;
  - Actively supporting fundraising activities (Genolier Foundation);
  - Allocating research budgets;
  - Advising on financing measures for submitted scientific projects.
- The Project Steering Committee is composed of physicians covering different specialties and being active in various sites of Swiss Medical Network. It includes experts from research domains such as Oncology (namely Medical Oncology, Radio-Oncology, and Oncological Surgery), Orthopedic Surgery, Ophthalmology, and Cardiology and pursues three main tasks:
  - Its multi-disciplinarity is aiming at strengthening Swiss Medical Network as a biomedical research network;
  - Through the leadership of its members, this committee is bound to breed grounds for innovations through participative and interactive processes, both inside Swiss Medical Network and with other national and international research bodies;
  - The Project Steering Committee promotes research strategies aiming at a mutual integration of Genolier Innovation Hub and Swiss Medical Network's scientific platform.

Dedicated liaisons aim at facilitating the harmonization of plans and policies between these three entities – this with a view to achieving concerted actions, cooperation, and coordination of strategies along the development of research programs conducted within Swiss Medical Network and other related organizations.

Swiss Medical Network's research actions comply with the recommendations established by the Swiss Academy of Medical Sciences and bio-ethical cantonal authorities.

## STRUCTURE, BODIES AND RESEARCH AXES GENOLIER HEALTHCARE CAMPUS

The figure provides an overview of the various structures, bodies, and research axes that compose the general organization of the Genolier Healthcare Campus and Swiss Medical Network's global research platform.



\* CDG: Clinique de Genolier CMG: Centre Médical de Genolier SMCN: Swiss Multidisciplinary Cancer Network

## RESEARCH GOVERNANCE

## SCIENTIFIC EXECUTIVE COMMITTEE (In alphabetical order)



Jacques Bernier Chief Science Officer Swiss Medical Network

Specialist in Radio-Oncology and Nuclear Medicine from the University of Liège in Belgium, Jacques Bernier is the Chief Science Officer of Genolier Innovation Network. From 2006 until 2019, he was Head of the Radiation Oncology Department at Clinique de Genolier and Medical Director of Centre d'Oncologie des Eaux-Vives. He is the author/co-author of more than 140 scientific publications in peer-reviewed journals and more than 200 communications in national and international meetings.



Antoine Hubert Delegate of the Board of Directors Swiss Medical Network

Prior to acquiring a stake in Clinique de Genolier in 2002 and founding Swiss Medical Network in 2004, Antoine Hubert was mainly active in the property and real estate industry, has set up businesses and served as a director to several companies in various industries.



**Stanley Hautdidier** Director Clinique de Genolier

An engineer by training and holding a master's degree in management, Stanley Hautdidier began his career with the world leader in endoscopy and operative integration as sales manager for integrated operating rooms on behalf of the Belgian, Luxembourg and Swiss subsidiaries. Subsequently, he was CEO of an orthopedic company in Switzerland, in parallel with a consultant activity in the health sector.



**Dr. Michael Montemurro** Representative member of the medical oncologists Clinique de Genolier (Swiss Multidisciplinary Cancer Network)

Specialized in internal medicine, hematology and medical oncology, Dr Michael Montemurro held the position of Deputy Physician at CHUV Lausanne from 2016 to 2020 and is consultant medical oncologist at University College London Hospitals since 2021. He has a noteworthy academic and professional background. His expertise and research contributions, particularly in the field of gastrointestinal cancers and sarcomas, are internationally recognized.

# SWISS MEDICAL NETWORK – SCIENTIFIC COMMITTEE (In alphabetical order)



**Dr. Matti Aapro** Clinique de Genolier



**Dr. Philippe Glasson** President of the Scientific Committee Swiss Medical Network



**Dr. Jacques Bernier** Swiss Medical Network



**Dr. Oscar Matzinger** Clinique de Genolier

11



**Dr. Daniel Christen** Privatklinik Bethanien



**Dr. Christophe Cordier** Medisyn



Pr Guido Garavaglia Clinica Ars Medica



## PROJECT STEERING COMMITTEE (In alphabetical order)

#### COORDINATORS



**Dr. Jacques Bernier** Chief Science Officer Swiss Medical Network



**Pr. Walter Weder** Thoracic Surgery Privatklinik Bethanien

#### **MEMBERS**



**Pr. Guido Garavaglia** Orthopedic Surgery Clinica Ars Medica



**Dr. Oscar Matzinger** Radiation Oncology Clinique de Genolier



**Dr. Volker Kirchner** Medical Oncology Clinique de Genolier



**Dr. Gabor Sütsch** Cardiovascular Diseases Privatklinik Bethanien



**Dr. Antoine Leimgruber** Nuclear Medicine Clinique de Genolier



**Pr. Victor Valderrabano** Orthopedic Surgery Schmerzklinik Basel



**Pr. Kaweh Mansouri** Ophthalmology Swiss Visio Network



**Dr. Fabian Von Knoch** Orthopedic Surgery Privatklinik Bethanien

## RESEARCH STRATEGY

Science and Innovation covers various activities: among others, prevention, diagnosis, treatment, and post-therapeutic monitoring. By collecting evidence, its strategy is to determine the safety and efficacy of diagnostic procedures and treatment regimens along the paths to value-based medicine.

#### PRECISION MEDICINE

Through meticulous analysis of patient data and the integration of cutting-edge technologies, doctors within the network pioneer research on precision medicine approaches. Current and future studies should aim at demonstrating how tailoring medical treatments to individual patients' genetic and molecular profiles can lead to improved outcomes and personalized care.

#### INNOVATIONS IN DIAGNOSTIC IMAGING

Swiss Medical Network's research teams contribute to groundbreaking advancements in diagnostic imaging techniques. Their research objective is to reveal novel insights into non-invasive imaging modalities. Facilitating earlier and more accurate disease detection holds great promise for revolutionizing early diagnosis and intervention strategies.


#### THERAPEUTIC INNOVATIONS

Thanks to collaborative efforts to develop novel therapeutic approaches and unravel the intricate mechanisms underlying various diseases, doctors within the network are laying the groundwork for innovative treatments, including outcome measurements and translational research that have the potential to transform patient care.

#### ADVANCING TELEMEDICINE AND DIGITAL HEALTH

The network's physicians embrace the digital era, exploring the integration of telemedicine and digital health solutions into clinical practice. Research in this area highlights the potential for improved patient accessibility, real-time monitoring, and enhanced healthcare delivery through virtual platforms.

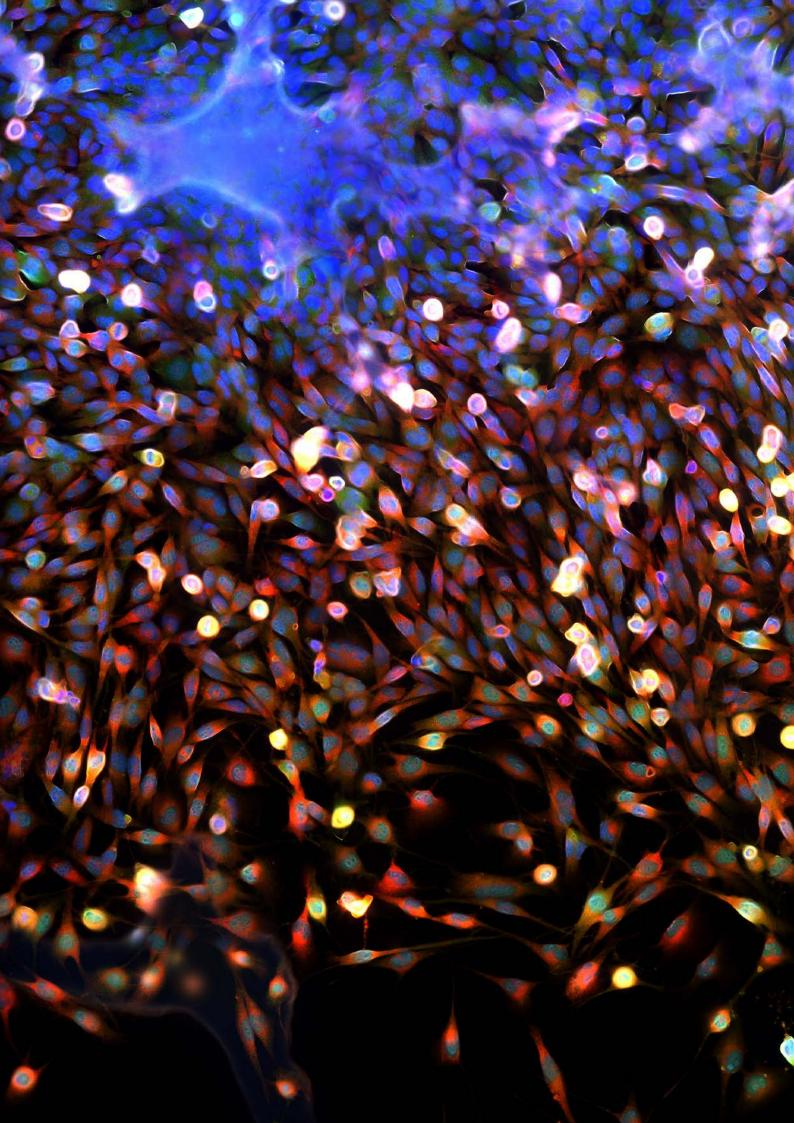
# SCIENCE AND INNOVATION: MAIN RESEARCH AXES



A large number of scientific programs are currently conducted by the Swiss Medical network's research teams along 3 main axes, namely clinical research, translational research, and technology-driven research. All of them are developed in accordance with applicable national and international regulations and directives (Quality Assurance, audits, GCP, GMP, etc.).

As a general policy, Science and Innovation adheres to the roadmap proposed by the Swiss Academy of Medical Sciences in their recent «White Paper» (Tapernoux M, Bassetti CLA. Bulletin des Médecins Suisses 2022; 103: 179-18; <u>https://doi.org/10.4414/bms.2022.20455</u>), which sets out an action plan with seven objectives, in patient-centered clinical research:

- 1. Create a national platform for the coordination of public actors in clinical research;
- 2. Build strong partnerships with society, citizens and patients;
- Promote a system of care that systematically integrates clinical research: Good care comes with - and from - good science;
- 4. Invest in the development of innovative approaches, methods and technologies in clinical research, made possible by digital technology;
- 5. Strengthen translational, multidisciplinary and integrated clinical research teams;
- 6. Ensure an attractive environment for clinical and care researchers that supports them at all career levels;
- 7. Reduce the complexity of regulatory and data-related processes to increase efficiency and accelerate the translation of clinical research.



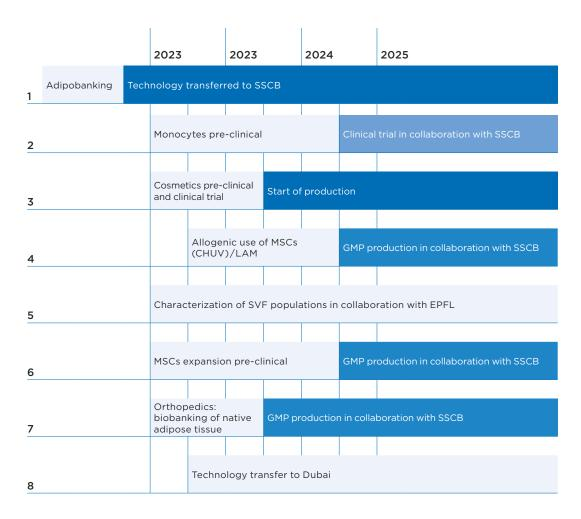
## ONGOING RESEARCH DOMAINS

(In alphabetical order)

#### **CELL THERAPIES**

#### Gianni Soldatil (Summary of Swiss Stem Cell Foundation activities - SSCF, Lugano)

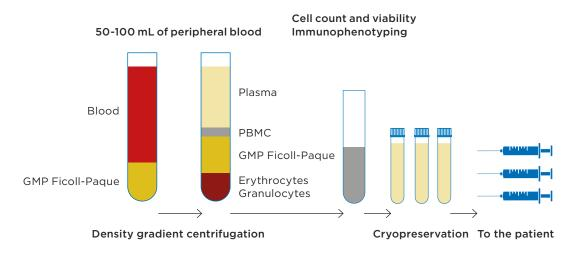
SSCF is a nonprofit foundation created in 2006 and part of Swiss Medical Network since March 2022. After a period of dormancy due to the pandemic the research activity was restarted with a small research group and is gradually increasing after activation of contacts established during the last 10 years in Switzerland and abroad. This has led SSCF to reactivate stand-by projects but also to push forward new projects. In the table below we illustrate the on-going projects.



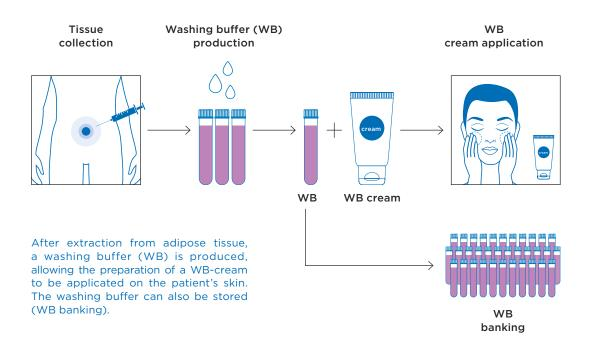
#### **RUNNING PROJECTS**

We describe here below, project by project, the research activity of SSCF in the past year.

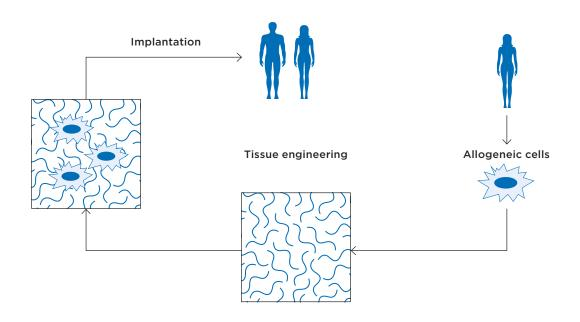
- SSCF developed since 2012 the biobanking of adipose tissue cells, called stromal vascular fraction (SVF), which is the entire cellular fraction contained in the adipose tissue after enzymatic digestion. This project was put on the market in 2014 at the Technopark Zurich and the technology transferred in 2020 to the Swiss Stem Cells Biotech in Vacallo, Switzerland. This company is actually selling the isolation and biobanking of SVF under the license of SSCF who owns the patent for the process and is waiting from the authorities to get a market authorization for this product.
- 2. The monocyte project, aiming at the GMP production of hypoxic monocytes for critical limb ischemia has been upgraded in the GMP facility of SSCB, a private company with whom SSCF works for cell therapies and a publication appeared in September on International Journal of Molecular Medicine. This project has now become the attention of a private company who would like to commercialize the monocyte product for critical limb ischemia. Here we show the preparation of monocytes starting from peripheral blood.



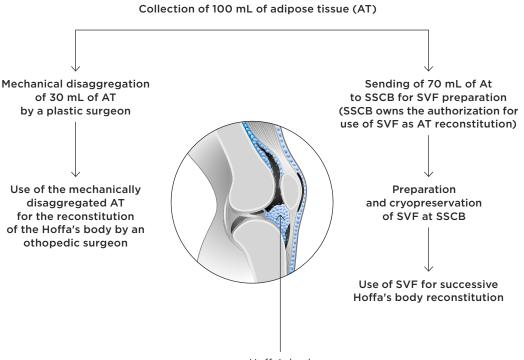
3. We realized in 2019 that stromal vascular fraction (SVF) coming from adipose tissue extraction could contain exosomes, meaning very small extra-cellular vesicles budding from mesenchymal stem cells present in the cell suspension. This led us start a project aiming at the production of a «washing buffer» containing exosomes for skin rejuvenation. The project was started in collaboration with Dr. Sophie Menkes, at the Clinique de Genolier. The project idea is summarized in the following figure.



4. A tissue engineering project, aiming at the treatment of patients with expanded allogeneic cells seeded onto a synthetic scaffold, has been initiated in July 2022 in collaboration with a private company established in EPFL campus and in collaboration with Prof. Ann-Lee Applegate of CHUV. The idea here is to allow allogeneic cells from a donor to colonize a rope-like synthetic scaffold and transplant the resulting tissue engineered product in a hand of a patient.



- 5. The collaboration with EPFL in particular with the group of Prof. Bart Deplancke has been in stand-by in the years of the pandemic but is going to be re-activated in 2024 by expanding the collaboration with this worldwide known institute.
- 6. The use of stem cells in cell therapies are going to revolutionize the medical field of therapies and in this regard, banking of SVF cells or adipose-derived mesenchymal stem cells (MSCs) will be probably the future of cell therapies. SSCF has already published a paper concerning cell expansion (see literature below) and is actually upgrading cell expansion in a GMP facility in collaboration with SSCB in Vacallo. Results of the pre-clinical tests are already available and the first cell expansion in an isolator under GMP conditions will be performed starting 2024.
- 7. SSCF is also evaluating a new biobank product based on adipose tissue that could be useful for patients in orthopedics applications. Following the new Swiss legislature, orthopedic applications using mechanically dissociated adipose tissue or adiposederived stromal vascular fraction could be considered as homologous transplants in knees, opening the way to this application that has been referred in literature as beneficial for patients suffering of osteoarthrosis of the knee. The following figure shows the approach to this pathology by single intra-operatory intervention and parallel banking of cells.



Hoffa's body

8. The request for this kind of technology is now evident worldwide and many contacts have been established to transfer our SVF-producing technology to other countries. The more concrete contact we had beginning 2023 has been with a group of investors aiming at the promotion of this technology in Arabic countries. SSCF is working actively to materialize the project.

Giulio Rusconi and colleagues published an article entitled «GMP-compliant cryopreserved and thawed native adipose tissue ready for fat grafting» in Plastic and Reconstructive Surgery (<u>https://pubmed.ncbi.nlm.nih.gov/37760974/</u>).

SSCF organized the «8<sup>th</sup> International Congress on Adipose Stem cell Treatments (iCAST)». In 2023 we repeated the meeting with a more practical approach in the technology of SVF production through mechanical devices. The program of the meeting together with the past meetings can be downloaded from the SSCF website.

#### Luca Mariotta (Summary of Swiss Stem Cells Biotech - SSCB activities, Zurich)

SSCB Swiss Stem Cells Biotech was founded in 2005 by a group of visionary researchers and doctors operating at the Cardiocentro Ticino in Lugano (Switzerland) and is today one of the leading cell biobanks in Europe. As the first private umbilical cord blood bank in Switzerland and a pioneer in cell banking, the company has since then been a complete provider of cryopreservation services for the collection, processing and storage of stem cells from umbilical cord blood and umbilical cord tissue, and now adipose tissue.

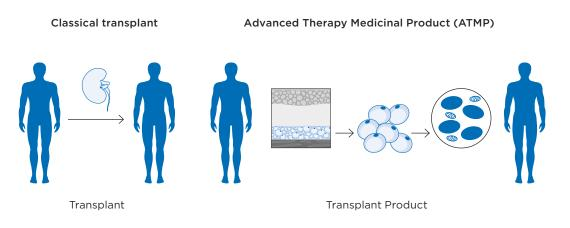
Some research projects were carried out in collaboration with the Swiss Stem Cell Foundation, in particular SSCB was supporting with its GMP certified environments, isolators and clean room technologies in the publication «Processing Adipose Tissue Samples in a GMP Environment Standardizes the Use of SVF in Cell Therapy Treatments: Data on 302 Patients».

(Cremona et. al., 2023; https://pubmed.ncbi.nlm.nih.gov/37760974/).

#### 2 Other R&D activities were carried out, on the following topics:

- 1. Project cryopreservation of native unprocessed adipose tissue in a GMP standardized environment ready for fat autograft for aesthetic and orthopedic applications. Currently autologous fat grafting is performed in one single operation step, starting with a liposuction. With this project the aim was to define an effective protocol to freeze part of the lipoaspirate in order to provide a quick access in case of need avoiding additional liposuctions and operating times. This project was carried out in collaboration with the Swiss Stem Cell Foundation and a manuscript summarizing the results has recently been submitted for peer review. The process was standardized and validated by SSCB in order to be GMP compliant to GMP guidelines and the product has been already successfully used in several clinical cases in Switzerland.
- 2. Project storage of adult peripheral blood and cellular reprogramming offers a concept that revolutionizes the way aging and cellular therapeutical applications are approached. Through a meticulous process, the potential of own blood cells is preserved for future clinical applications. The process begins by obtaining a sample of the customer's own peripheral blood, followed by the purification of the mononucleated cells contained within. These cells are then cryopreserved at a low temperature of ≤ 150°C, effectively locking them in time without undergoing any aging processes. This state-of-the-art cryopreservation ensures that the cells remain viable and available for clinical use for decades to come. The entire procedure adheres to stringent GMP compliant manufacturing standards, ensuring the cells' suitability for a wide range of future advanced therapy clinical applications. Next steps are the reprogramming and differentiation of the cells for different clinical applications such as the treatment of neurodegenerative diseases, among a big potential on other fields.

- 3. In the project CAR-T, a feasibility study was conducted and presented to Swissmedic in order to assess if the GMP accredited facility operated by SSCB could also be used for manufacturing of antitumoral CAR-T cell therapies for clinical trials. The goal for SSCB is to act as a contract development and manufacturing organization (CDMO) by exploiting the acquired expertise and state of the art cleanrooms equipped with independent isolators. The study revealed which necessary actions are required to obtain Swissmedic license approval. Therefore, SSCB committed to undertake all the necessary steps and the facility will be probably able to offer such service starting in mid 2024.
- 4. Elementary Units of Human Amniotic Membrane (HAMT-EU). The amniotic membrane represents the innermost layer of the fetal membranes, lining the cavity within which the fetus develops during pregnancy. The defrosted cryopreserved patch of human amniotic membrane is currently (for about 100 years) used in ophthalmology for the treatment of persistent epithelial defects, chronic corneal ulcers, partial corneal limbus deficiency, bullous keratopathy and other diseases of the ocular surface. The innovative use consists in overcoming the surgical method of suturing the tissue on the diseased part by applying the transplant in a non-surgical form. The patient may not go to the operating room but receive the transplant on an outpatient basis or in a «protected clinic». SSCB is in the process of finalization of the validation and standardization of the protocol in order to offer this new product.



#### REGULARY FRAMEWORK

Compared to classical transplantation, Advanced Therapy Medicinal Products (ATMPs) include gene therapies, somatic cell therapies, and tissue-engineered products that are based on genes, cells, or tissues. Often manufactured to work at the cellular or molecular level for regenerative purposes, they offer targeted and personalized treatment options.

#### DIGITAL HEALTH AND DATA SCIENCE IN HEALTHCARE

#### Patrick Bizeau (Swiss Medical Network IT Team)

The IT team is setting up the Swiss Medical Network data lake, which will be the foundation of data science for the Group.

#### GENOMICS

#### Kathrin Aprile von Hohenstaufen Puoti (Clinique de Genolier)

Kathrin Aprile von Hohenstaufen Puoti co-authored an article published in Nature, which showed that whole-genome sequencing reveals host factors underlying critical COVID-19.

#### INTERNAL MEDICINE

#### Pierre-Olivier Lang (Clinique de Genolier)

Pierre-Olivier Lang co-authored a scientific contribution on the impact of an early geriatric rehabilitation program in acutely hospitalized vulnerable patients, based on a real-life study in Switzerland. He also published three detailed reviews on the natural history and management of herpes zoster, and a contribution regarding its plan of vaccination.

#### INTERVENTIONAL RADIOLOGY

#### Pierre Bize (Clinique de Genolier)

In the field of interventional radiology, Pierre Bize continued to investigate the role of cryoablation in the management of various pathologies.

Pierre Bize also continued to participate to the clinical study entitled: «NICOLE: Neovessels embolization In Chronic Lateral Epicondylitis: a prospective, randomized, double blinded and controlled study.»

This prospective, single-center, randomized, controlled, double-blind, interventional study, the principal investigator of which is Frédéric Vauclair (CHUV), evaluates the efficacy of epicondylar vessel embolization in the management of acute epicondylitis.

Studies have indeed shown neovascularization accompanied by nerves in patients with lateral epicondylitis. It has been hypothesized that this phenomenon is the source of chronic pain in these patients. And that embolization could improve pain.

The aim of the study is to evaluate the effect on pain of such a procedure as well as its impact on patients' quality of life. The protocol has just been finalized and submitted to the ethics committee for approval.

Pierre Bize was also one of the co-authors of an article reporting on the post-mortem changes of the vascular system – a thanatological study using multidetector computed tomography.

#### NEUROSURGERY

In 2023, the articles co-authored by **Rodolfo Maduri (Clinique de Genolier)** reported on successful weaning versus permanent cerebrospinal fluid diversion after aneurysmal subarachnoid hemorrhage; on impact of very small aneurysm size and anterior communicating segment location on outcome after aneurysmal subarachnoid hemorrhage; on quality of life after poor-grade aneurysmal subarachnoid hemorrhage; and on lateral approach to the cervical spine to manage degenerative cervical myelopathy and radiculopathy.

At the **Clinique Générale-Beaulieu, Frédéric Schils** organized on November 09, 2023, the «Première journée du rachis» in Geneva. He is also conducting the «Spineart Juliet Titane» study, a prospective study aimed at studying early fusion of intervertebral implants using the SPECT-CT technique (study conducted in collaboration with the Neurosurgery Department of HUG. Frédéric Schils is also starting a study on the use of TLIF (transforaminal lumbar interbody fusion) Spine Vision implants . He was awarded as one of the first users in Switzerland of the lateral approach to the spine with more than 10 years of extensive practice, Nuvasive, in September 2023. Finally, he co-authored a report on the rapid (enhanced) recovery for fusion surgery in the degenerative spine, in a cohort of 100 consecutive patients with a minimum 1-year follow-up, report to be published in 2024.

Beyond his educational activities, **Philippe Otten (Clinique Générale Ste-Anne)** co-authored a scientific contribution on the evaluation of appropriate use criteria for surgical decision making in lumbar degenerative spondylolisthesis, in the framework of a controlled, multicentre, prospective observational study. He also co-authored posters on two neuro-surgical issues, namely those of an uncommon 4<sup>th</sup> ventricle hematoma from bulbar choroid plexus papilloma, and of cranioplasty with 3D-printed titanium flap in a case of isolated cranial melorheostosis, respectively.

#### ONCOLOGY

#### SENOLOGY

**Magdalena Kholik (Centre du Sein, Clinique de Genolier)** co-authored three articles on the therapeutic management of mammary carcinomas. The first one studied the use of neoadjuvant systemic therapy in patients with clinically node-positive breast cancer in Europe in the framework of the prospective TAXIS study (OPBC-03, SAKK 23/16, IBCSG 57-18, ABCSG-53, GBG 101), the second one reported on the association of axillary dissection with systemic therapy, and the third one studied the pre-planned feasibility tailored axillary surgery, in both studies, for the same nodal-positive patient population.

#### MEDICAL ONCOLOGY

In 2023, **Matti Aapro (Clinique de Genolier)** published a large number of peer-reviewed articles in various domains of medical oncology. His numerous research programs in geriatric oncology, breast cancer management, and supportive care, bear witness to his experience in clinical research protocols, and educational activity. Besides his clinical activities in Genolier and Geneva, Matti Aapro is President of SPCC (Sharing Progress in Cancer Care) (<u>https://www.spcc.net/</u>) an educational not for profit organization established under Swiss law. He is also President of AllCan (<u>https://www.all-can.org/</u>), a non-profit organization established under Belgian law with the aim of improving the patient pathways worldwide with the same budget, and a member of the board of UICC (International Union for Cancer Control).

Alex Friedländer (Clinique Générale-Beaulieu) contributed to clinical research aiming to identify predictive and prognostic biomarkers in lung cancer, with the goal of optimizing treatment choices.

A member of the sarcoma group of EORTC and SAKK, as well as the Founder of the swiss GIST Group, Michael Montemurro (Clinique de Genolier) co-authored an article on preoperative treatment of locally advanced rectal cancer, published in New England Journal of Medicine, and the results of a global collaborative study of CIC-rearranged, BCOR:CCNB3-rearranged and other ultra-rare unclassified undifferentiated small round cell sarcomas (GRACeful), in the European Journal of Cancer.

In regards to translational research, the collaboration between the Réseau Romand d'Oncologie and the medical oncology team of Clinique de Genolier was further developed, mainly in the field of the biomolecular approach to cancer treatment for selected patients.

#### RADIO-ONCOLOGY

#### Oscar Matzinger, Medical Director Radio-Oncology, Swiss Medical Network

It is with a sense of pride and achievement that the 2023 report of the Radiotherapy Department of the Swiss Multidisciplinary Cancer Network is presented.

This year again, our department distinguished itself with remarkable activity, characterized by a constant focus on excellence and the customization of treatments offered to our patients.

At the heart of our commitment, the highest priority is given to the very high quality of each treatment. We have adopted a highly individualized approach, ensuring that each patient receives care tailored to their specific needs. This philosophy is reflected in all our actions and is the cornerstone of our reputation.

We are particularly proud of the progress made in the radiotherapy department of the Clinique Générale-Beaulieu. With cutting-edge equipment such as Radixact and CyberKnife accelerators, the department has reached its cruising speed, marking an important milestone in our evolution.

In addition to clinical activity, our team has been fully engaged in the project to open a new service at the Clinique de Genolier scheduled for April 2024. Moreover, our collaboration with Accuray in creating a global training center, which will welcome radiotherapy professionals from 2024, underlines our commitment to being at the forefront of education and innovation in our field.

Our dynamism is also evident through our active participation in numerous research and clinical development projects. These efforts have been successful, culminating in the presentation of several abstracts at scientific congresses, summarized in the following pages. In collaboration with our industrial and academic partners, we have launched development projects aimed at contributing to the technological evolution of radiotherapy, always in the best interest of our patients.

Finally, I would like to highlight the exceptional commitment of all our collaborators. In addition to their contributions in the clinical field, they have been involved in numerous roles in teaching, scientific committees, professional associations, and health policy. Their active participation in these various domains ensures a significant influence of our department on the overall quality of care offered to patients suffering from oncological diseases.

This year again, we have faced many challenges and reached crucial milestones, always guided by our mission of excellence and innovation in the service of our patients.

#### **RADIO-CHEMOTHERAPY**

Jacques Bernier (Clinique de Genolier) co-authored the results from european metaanalyses published last year in Radiotherapy & Oncology regarding the potential relationship between season of radiotherapy and outcomes of head & neck cancer patients, a relationship that had been elicited in a previous report from a single institution. In these large MACH-NC & MARCH meta-analyses, no impact of seasonality was actually found in more than 7'000 cases from 62 randomized trials, with respect to loco-regional failures and progression – free survival rates.

#### ONCO-GYNECOLOGY

**Stéphanie Seidler (Clinique de Genolier)** research significantly contributed, as co-author, to the field of gynecological surgery, focusing on the application and evaluation of vaginal natural orifice transluminal endoscopic surgery (vNOTES) in a first publication in emergency gynecological situations, showcasing its potential benefits in urgent care settings. A second study evaluated the practicality and safety of this endoscopic surgery in obese patients, expanding the scope of this minimally invasive technique to a broader patient demographic. Lastly, a third study entitled «Impact of Uterine Weight and Shape on vNOTES Hysterectomy» analyzed how these factors influence the outcomes of this type of hysterectomies, providing critical insights from an extensive sample of 238 cases.

These studies collectively highlight Stéphanie Seidler's integral role in advancing vNOTES as a versatile and safe surgical option in gynecology, with a focus on its adaptability and effectiveness in various patient conditions and scenarios.

Stéphanie Seidler also introduced the event entitled «Tout sur l'endométriose» organized at the Clinique de Genolier, on March 26, as part of the «Journée Mondiale de l'Endométriose».

#### ONCO-SURGERY

**Pierre-Alain Clavien (Privatklinik Bethanien)** contributed significantly to various fields within surgery and liver research through a series of publications. His work broadly encompassed areas like liver resection techniques (comparing robotic vs. open approaches for hepatocellular carcinoma), surgical strategies for intrahepatic cholangiocarcinoma, and advancements in liver perfusion technology. He also focused on specific issues like post-hepatectomy liver failure, effects of COVID-19 on surgical care, and methodologies for assessing complications post-surgery. Additionally, his research delved into liver transplantation, exploring aspects like ischemia-free transplantation, small-for-size syndrome in living donor liver transplantation, and novel strategies for rescuing discarded organs for transplantation. His contributions, appearing in high-impact journals, reflect a blend of clinical innovation, surgical technique refinement, and transplantation science, underscoring his role as a leading figure in hepatic surgery and research.

The scientific contribution of **Walter Weder (Privatklinik Bethanien)** are significant advances in the management of thoracic pathologies addressed, such as surgical issues and the use of immunotherapy approaches in lung cancers.

At Privatklinik Bethanien, **Daniel Christen**, **President of the Interdisciplinary Gastroenterological Surgical Team (Interdigest)**, continued to develop a regional network of surgeons, oncologists and gastroenterologists, working closely with pathologists, radiologists and other experts on specific issues. Their main objective is a real-time implementation of the most recent scientific advances in the domain of the digestive tract malignancies.

**Christoph Andreas Maurer (Privatklinik Obach)** authored the final report of the OCUM Study on risk-adapted neoadjuvant chemoradiotherapy in rectal cancer, published in the highly ranked Journal of Clinical Oncology. (https://pubmed.ncbi.nlm.nih.gov/37335957/)

**Loïc Lang-Lazdunski (Clinique de Genolier; Clinique Générale-Beaulieu)** was member of the faculty and session chairman at the 2023 Congress of the International Mesothelioma Interest Group – IMIG (June 2023, Lille, France). He also authored a chapter entitled «Pleural Infection» in the textbook: Singh, Pelosi, Conway-Morris editors, Oxford Textbook of Respiratory Critical Care (Oxford University Press) published in 2023 . (<u>https://academic.oup.com/book/55213</u>).

#### OPHTHALMOLOGY

## 2023 Activity Report Swiss Glaucoma Research Foundation (SGRF) Kaweh Masouri, André Mermoud (Swiss Visio Network, Clinique de Montchoisi)

The Swiss Glaucoma Research Foundation continued its focus in two main areas: supporting advanced research for the development of pioneering and innovative treatments against glaucoma, and the training and education of health professionals to better diagnose, treat, and ultimately cure glaucoma. Below is a summary of these activities for the year 2023.

#### **RESEARCH ACTIVITIES**

The SGRF sustained its support for glaucoma research and led several innovative research projects:

#### **Studies**

#### **Multicentric Studies**

 MINIject<sup>®</sup> Registry Study with iSTAR Medical: Continued this registry of patients implanted with the MINIject<sup>®</sup> device, aiming to gather real-world data to address questions about ease of use during implantation, safety data in a broad population, and patient quality of life over time.

- MINIject<sup>®</sup> FDA Study: Ongoing study to test the safety and efficacy of the latest model of this device, aimed at gaining approval from the Food and Drug Administration (FDA).
- Eyewatch Study with EPFL Lausanne Start-up: Testing the world's first adjustable valve-equipped glaucoma drainage device using a magnet. Long-term results to be published in scientific literature soon.
- Argos Study Conclusion: Completed study on the ARGOS-SC medical device, an implant allowing patients to measure intraocular pressure autonomously. Aimed to demonstrate the tolerability and long-term safety of the implant in patients.

#### Monocentric Studies (initiated by Kaweh Mansouri)

- **INTEGRAL Registry Study:** A longitudinal study collecting anonymous clinical data of hundreds of glaucoma patients to identify genetic and environmental risk factors.
- Laser SLT Study: Ongoing longitudinal database tracking intraocular pressure variation in patients treated with SLT laser for glaucoma.
- XEN Implant Study: Testing the efficacy and safety of the Xen implant as a minimally invasive option in glaucoma treatment.
- **OCT Angiography Study:** Investigating the use of OCT angiography for detailed visualization of the retina and optic nerve vasculature in glaucoma diagnosis.
- **PERG Analysis Study:** Evaluating the effectiveness of «Pattern Electroretinogram» in early detection of glaucoma.

#### **Notable Publication**

 «The Science of Glaucoma Management: From Translational Research to Next-Generation Clinical Practice» by Kevin Gillmann and Kaweh Mansouri (1<sup>st</sup> Edition – 18.05.2023).

#### Achievements

- Eight scientific publications in peer-reviewed journals.
- The SGRF is now recognized as the leading Swiss research center on glaucoma.

## EDUCATIONAL ACTIVITIES

- Glaucoma on the Lake Series: Didactic courses on glaucoma for young ophthalmologists in various cities:
  - Geneva (20.10.2023)
  - Lausanne (30.11.2023)
- 7<sup>th</sup> International Montchoisi Glaucoma Symposium: Over 100 participants at the Musée Olympique de Lausanne with highly positive feedback.
- Preparation for the 8th International Montchoisi Glaucoma Symposium.

#### **TRAINING ACTIVITIES**

The Foundation supported the development of clinical and surgical skills in glaucoma treatment through various training programs:

- Training of 2 young physicians (young physicians' research program).
- Surgical training for 2 young ophthalmologists.
- Clinical and surgical training for 2 interns.

## 2023 Activity Report Swiss Visio Retina Research Center, Lausanne Aude Ambresin (Swiss Visio Network)

Swiss Visio Retina Research Center (SVRRC), directed by Aude Ambresin, is very dynamic, leading 5 investigator-initiated studies and participating in 6 multicentric studies focused on retinal diseases. Study results were presented in 2023 at major international conferences through 14 invited talks, 4 oral presentations, and 12 poster presentations. Additionally, the team published 4 peer-reviewed scientific papers and is actively engaged in advisory boards, with 6 international and 5 national participations, along with receiving the rising star award. The center's partnerships with four public and private partners demonstrate its commitment to diverse and impactful research initiatives. A pivotal achievement in 2023 was the contribution to the establishment of the Swiss Retina Research Network, catalyzing innovative collaborative projects, particularly those advancing AI applications.

#### INVESTIGATOR-INITIATED STUDIES

- Chitoroaga M, Perez Y, <u>Ambresin A</u>. Adaptive Optics-enhanced dual retinal layer imaging and region reflectivity-based segmentation: unveiling variances in healthy and diseased retina. Ongoing.
- Barbosa M, <u>Ambresin A</u>. Switch From Aflibercept to Faricimab in Patients with Neovascular Age-related Macular Degeneration. Ongoing.
- Barbosa M, <u>Ambresin A</u>. Efficacy and Durability of Faricimab Intravitreal Injections in Naïve Patients With Wet Age-related Macular Degeneration. Ongoing.
- Owlya N, <u>Ambresin A</u>. Intravitreal Faricimab in Patients Treated for Refractory Diabetic Macular Edema. Ongoing.
- Calci C, Barbosa M, Owlya N, <u>Ambresin A</u>. Evolution of Acute Intraocular Pressure Elevations Following Intravitreal Anti-VEGF Injections Over One Year of Treatment. IOP. Ongoing.

#### **MULTICENTRIC STUDIES**

- PULSAR (Bayer) Randomized, Double-Masked, Active-Controlled, Multi-Center Study Of Efficacy And Safety Of Intravitreal High Dose Aflibercept (8 mg) In Patients With Neovascular Age-Related Macular. PI 2021-2024. Ongoing.
- QUASAR (Bayer) Randomized, Double-Masked, Active-Controlled, Phase 3 Study of the Efficacy and Safety of Aflibercept 8 mg in Macular Edema Secondary to Retinal Vein Occlusion. Pl 2023-2025. Ongoing.
- SANDCAT (Roche) A Phase III, Multicenter, Randomized, Double Masked, Shamcontrolled Study to Investigate the Efficacy, Safety, Pharmacokinetics, and Pharmacodynamics of Anti-IL6 in Adult Patients With Uveitic Macular Edema.
- VOYAGER (Roche) Real-world, Long-term Data Collection to Gain Clinical Insights Into Roche Ophthalmology Products.
- INTERCEPT-AMD A Collaborative Resource of Heidelberg Multimodal Imaging of Intermediate Amd With and Without Early Atrophy to Study Prediction of Disease Progression. Collaboration with: EVICR.net, 2023-2024.
- **SPECTRUM (Bayer)** An Observational Study Program to Investigate the Effectiveness of Aflibercept 8mg Used in nDME and nAMD in a Real-world Setting.

#### CONFERENCES

#### As invited speaker

- Cas de DMLA avec mauvaise réponse à l'induction : Que faire? Journée nationale de la Société Française de Rétine; 2023 Jan 21; Paris, France.
- Influence of Retinal and Choroidal Perfusion Times Measured Using Dye Angiography on Quantitative Analysis of OCT-Angiography. 46<sup>th</sup> Macula Society Annual Meeting; 2023 Feb 17; Miami, United States.
- Recommendations for intravitreal injection. 7<sup>th</sup> Congress of the Swiss Academy of Ophthalmology; 2023 Mar 2; Lucern, Switzerland.
- Vabysmo First Line The Early Results: Own OCT examples of treatment-naïve patients.
   7<sup>th</sup> Congress of the Swiss Academy of Ophthalmology; 2023 Mar 2; Lucern, Switzerland.
- Traitement de l'atrophie géographique: Le Pegcetacoplan bientôt enregistré en Suisse? Résultats des études pivotales Oaks and Derby; Centre Ophtalmologique La Colline; 2023 Mar 30; Geneva, Switzerland.
- Improved retina fluid control with faricimab in phase 3 trials in wet AMD and DME. Symposium d'ophtalmologie; SwissVisio Montchoisi; 2023 Mar 30; Crissier; Switzerland.
- DMLA: «La cécité est-elle encore une fatalité?». Clinique de Montchoisi; 2023 Avr 27; Lausanne, Switzerland.
- Dégénérescence maculaire liée à l'âge: nouvelles options thérapeutiques. Retina Suisse 44<sup>th</sup> Annual Meeting; 2023 Apr 29; Bern, Switzerland.
- Pigment epithelium detachment in age-related macular degeneration. Oftacafé 2023 Retina Symposium; 2023 May 18; Lugano, Switzerland.
- Virtual Workshop on Evaluating Vascular Stabilization with Faricimab: Current Status and Future Directions. The Angiogenesis Foundation; 2023 Jul 12-13; Online.
- Pick up the OCT angiography findings requiring dye angiography. SOG/SSO Swiss Society of Ophtalmology; 2023 Sep 1; Lausanne, Switzerland.
- Giocatni-Aurégan A, Munk M, <u>Ambresin A</u>. Illustrative Cases Presentation: the Answer Was in the Angiography... Spot It! SOG/SSO Swiss Society of Ophtalmology; 2023 Sep 1; Lausanne, Switzerland.
- <u>Ambresin A</u>. Wet AMD and Faricimab IVI: fluid analysis using OCT in induction phase. Conference presentation and moderation at: Ophthalmic Imaging: from Theory to current Practice; 2023 Oct 13; Paris, France.
- <u>Ambresin A</u>, Owyla N. Photobiomodulation bei trockener AMD. Conference presentation at: SVRG Swiss Retina Update 2023; 2023 Nov 30; Zurich, Switzerland.

#### As free paper speaker

- Barbosa M, Owlya N, Nascimbeni A, Pannatier-Schuetz Y, Gallo Castro D, <u>Ambresin A</u>. Short-term Outcomes of Switching to Intravitreal Faricimab in Patients With Treatmentresistant Neovascular Age-related Macular Degeneration. Free paper presented at: SOG/SSO Swiss Society of Ophtalmology; 2023 Sep 1; Lausanne, Switzerland.
- Barbosa M, Owlya N, Nascimbeni A, Pannatier-Schuetz Y, Gallo Castro D, <u>Ambresin A</u>. Short-term Outcomes of Switching to Intravitreal Faricimab in Patients With Treatment-resistant Neovascular Age-related Macular Degeneration. Free paper presented at: 23<sup>rd</sup> Euretina Congress; 2023 Oct 5-8; Amsterdam, Netherlands.

- Chaudhary V, <u>Ambresin A</u>, Kotecha A, Willis JR, Souverain A, Shildkrot YE, Swaminathan B, Margaron P. Personalised Faricimab Dosing Increased the Proportion of Patients With nAMD Achieving Q16W Dosing in Year 2 of TENAYA/LUCERNE, While Maintaining Functional and Anatomical Outcomes. Free paper presented at: Retina Society 56th Annual Scientific Meeting; 2023 Oct 13; Lisbon, Portugal.
- Chaudhary V, <u>Ambresin A</u>, Kotecha A, Willis JR, Souverain A, Shildkrot YE, Swaminathan B, Margaron P. Personalised faricimab dosing increased the proportion of patients with nAMD achieving Q16W dosing in year 2 of TENAYA/LUCERNE, while maintaining functional and anatomical outcomes. Free paper presented at: 127th Annual Meeting of the American Academy of Ophthalmology; 2023 Nov 3-6; San Francisco, United States.

#### As poster presenter

- Barbosa M, Pannatier-Schuetz Y, Gallo Castro D, Nascimbeni A, <u>Ambresin A</u>. Ocular Manifestations in a Context of Primary Hyperparathyroidism: a Report of Two Cases. Poster presented at: 129<sup>e</sup> Congrès international de la Société Française d'Ophtalmologie (SFO); 2023 May 6-8; Paris, France.
- Bechara Ghobril A, Pournaras J-A, <u>Ambresin A</u>. Increased Relevance of Clinical and SD-OCT Cardinal Signs Recognition in Patients With the Underdiagnosed Macular Telangiectasia Type 2 (MacTel) Disease. Poster presented at: 129<sup>e</sup> Congrès international de la Société Française d'Ophtalmologie (SFO); 2023 May 6-8; Paris, France.
- Hebben A, <u>Ambresin A</u>. Analyse qualitative en SD-OCT de la réponse thérapeutique immédiate après un switch par faricimab hors indication chez des patients souffrant de néovaisseaux choroïdiens récidivants sous maculaires secondaires à une choriorétinopathie séreuse centrale. Poster presented at: 129e Congrès international de la Société Française d'Ophtalmologie (SFO); 2023 May 6-8; Paris, France.
- Owlya N, Nascimbeni A, Pannatier-Schuetz Y, Gallo Castro D, <u>Ambresin A</u>. Torpedo Maculopathy: Cases Series Presentation of an Underdiagnosed Rare Condition Using Multimodal Imaging. Poster presented at: 129e Congrès international de la Société Française d'Ophtalmologie (SFO); 2023 May 6-8; Paris, France.
- Barbosa M, Pannatier-Schuetz Y, Gallo Castro D, Nascimbeni A, <u>Ambresin A</u>. Ocular Manifestations in a Context of Primary Hyperparathyroidism: a Report of Two Cases. Poster presented at: SOG/SSO Swiss Society of Ophtalmology Annual Congress 2023; 2023 Aug 30 – Sep 1; Lausanne, Switzerland.
- Hatz K, <u>Ambresin A</u>, Schmid M, Prünte C, Barthelmes D, Machewitz T, Allmeier H, Márk Somfai G. Two-year Results From the Swiss Cohort of a Non-interventional Study Investigating Real-world Proactive Dosing Regimens With Intravitreal Aflibercept in Patients With nAMD: XTEND Study. Poster presented at: SOG/SSO Swiss Society of Ophtalmology Annual Congress 2023; 2023 Aug 30 – Sep 1; Lausanne, Switzerland.
- Owlya N, Hebben A, Barbosa M, Gallo Castro D, Nascimbeni AC, Pannatier-Schuetz Y, <u>Ambresin A</u>. Functional and Anatomical Outcomes of Patients Treated With Intravitreal Aflibercept for Refractory Diabetic Macular Edema Switched to Faricimab: an Interim Analysis. Poster presented at: SOG/SSO Swiss Society of Ophtalmology Annual Congress 2023; 2023 Aug 30 – Sep 1; Lausanne, Switzerland.

- Owlya N, Nascimbeni A, Pannatier-Schuetz Y, Gallo Castro D, <u>Ambresin A</u>. Torpedo Maculopathy: Cases Series Presentation of an Underdiagnosed Rare Condition Using Multimodal Imaging. Poster presented at: SOG/SSO Swiss Society of Ophtalmology Annual Congress 2023; 2023 Aug 30 – Sep 1; Lausanne, Switzerland.
- <u>Ambresin A</u>, Hock Chaun Koh A, Singer M, Tadayoni R, Hill L, Souverain A, Kotecha A, Margaron P. The Potential for Q2OW Dosing With Faricimab and Extended Treatment Outcomes in Neovascular Age-Related Macular Degeneration: a Post Hoc Analysis of the Pivotal TENAYA/LUCERNE Trials. Poster presented at: 23rd Euretina Congress; 2023 Oct 5-8; Amsterdam, Netherlands.
- Barbosa M, Calci C, Owlya N, Pannatier-Schuetz Y, Gallo Castro D, Nascimbeni AC, <u>Ambresin A</u>. Acute Intraocular Pressure Elevations Following Intravitreal Anti-VEGF Injections in Patients With Wet AMD: a Preliminary Report. Poster presented at: 23rd Euretina Congress; 2023 Oct 5-8; Amsterdam, Netherlands.
- Bechara Ghobril A, Pournaras J-A, <u>Ambresin A</u>. Increased Relevance of Clinical and SD-OCT Cardinal Signs Recognition in Patients With the Underdiagnosed Macular Telangiectasia Type 2 (MacTel) Disease. Poster presented at: 23<sup>rd</sup> Euretina Congress; 2023 Oct 5-8; Amsterdam, Netherlands.
- Owlya N, Hebben A, Barbosa M, Gallo Castro D, Nascimbeni AC, Pannatier-Schuetz Y, <u>Ambresin A</u>. Functional and Anatomical Outcomes of Patients Treated With Intravitreal Aflibercept for Refractory Diabetic Macular Edema Switched to Faricimab: an Interim Analysis. Poster presented at: 23rd Euretina Congress; 2023 Oct 5-8; Amsterdam, Netherlands.

#### COLLABORATIONS

- Prof. Panaretos. Institute of Mathematics, EPFL; Lausanne, Switzerland.
- Hon. Prof Vanderberg and Prof. Hilal Lashuel. Associate Professor of Life Sciences, Director of the Laboratory of Chemical Biology of Neurodegeneration, Brain Mind Institute, Swiss Federal Institute of Technology, EPFL; Lausanne, Switzerland.
- RetinAl Medical AG; Bern, Switzerland.
- Timothé Laforest. CEO, EarlySight; Geneva, Switzerland.

#### HONORS

• «Rising Star Award» from Roche to Mickael Barbosa.

#### **ORTHOPEDIC SURGERY**

The surgical team from Clinica Ars Medica published several articles with particular emphasis on complex reconstruction of the clavicle with a prefabricated medial femur condyle chimeric flap; clipping and exclusion of a thoracic pial arteriovenous fistula with multiple shunting points; management of spinal pial arteriovenous fistulas; and a new classification for internal carotid artery segmental agenesis based on embryologic and angiographic correlation.

Victor Valderrabano, Chairman, Swiss Ortho Center; Schmerzklinik Basel; Privatklinik Obach, is Professor of Orthopaedics (University of Basel), PhD Biomechanics (University of Calgary/Canada) and Doctor in Medicine (University of Zurich). Last year, he co-authored 6 scientific articles in peer-reviewed journals. Victor Valderrabano also delivered many presentations on national and international conferences and webinars.

#### **OSTEOARTICULAR PATHOLOGIES**

#### Adrien Schwitzguébel (Hôpital de La Providence)

Adrien Schwitzguébel is currently working on retrospective projects, including a case series of 240 patients concerning platelet-rich plasma (PRP) for big joints osteoarthritis, the comparison on maximal strength developed on smart fitness devices with different warm-up protocols, and the use of virtual reality for pain management during shock-wave therapy. We also aim to raise funds for a major project concerning stromal vascular fraction for osteoarthritis. Finally, our randomized controlled trial on PRP therapy for tennis elbow is still running.

#### **OUTCOME RESEARCH - VALUE-BASED MEDICINE**

#### Jacques Bernier (Clinique de Genolier)

Regarding the measurement of outcomes, which is a fundamental aspect of both present and future initiatives in clinical practice at Swiss Medical Network, Dr. Jacques Bernier has maintained his active participation in these endeavors. An internal report on the concept of eight paradigms in patient-centered medicine and population-oriented ecosystems) is in progress, with the collaboration of Isabelle Magnin and Esthelle le Gallic de Kerizouët. His involvement extends through ongoing connections with the International Consortium for Health Outcome Measurements (ICHOM).

#### PREVENTIVE AND DIAGNOSTIC MEDICINE

#### Jacques Proust (Clinique Nescens)

At Clinique Nescens and Laboratoire Genolier, Jacques Proust is dedicated to ensuring the development of products that stand among the most innovative and effective in the beauty and wellness industry. The «Zombie Cell Clearing Serum», a senolytic serum designed to eliminate senescent epidermal cells and to promote rejuvenation of skin structures has been commercialized. Competing for the prestigious international Global Beauty and Wellness Award, the «Zombie Cell Clearing Serum» has distinguished itself from 2000 other products, to secure its place as a finalist in the elite circle for the year 2023. The jury of GBWA is tasked with providing a meticulous evaluation of scientific knowledge related to the various components of the cosmeceutical products and their level of innovation. It also appraises the positive dermatological effects induced by these components, considering them within the broader medical context of clinical studies. This achievement serves as a compelling testament to Nescens' unwavering commitment to advancing scientific research using cutting-edge biologically active ingredients.

The 360° Protection Complex has also been developed and commercialized. It provides the skin with the most complete daily protection against the exposome (i.e. all the factors of premature aging to which the skin is exposed during a lifetime). This multiprotection daily cream has been shown by laboratory tests to be efficient against UVA, UVB radiation (level SPF30), infrared, blue light, and pollution particulate matter-induced free radical production. Aside from free radical scavengers, it also contains glycation inhibitors and boosters of skin repair mechanisms. It does not contain chemical filters known to be endocrine disruptors.

The entire Nescens product range is undergoing reformulation to enter the next generation of «clean formulas». First of all, clean formulation means formulation without preservative. Until now our products were preserved using a combination of phenoxyethanol and chlorphenesin. We now ensure a bacteriostatic effect with an association of 3 components that are shown to provide benefits to the skin and that are not listed as preservatives in the appendix of the European Regulation. «Clean formulation» also refers to developing products containing only well-tolerated active ingredients and excipients that have been clinically proven for their safety and performance. In line with this clean concept, it is necessary to limit the number of ingredients used and ensure that each component has a positive impact on the skin. Streamlined formulas are being developed to deliver only pure and concentrated active compounds to the skin. Lastly it requires to select sustainable ingredients – preferably derived from biotechnology – to ensure compliance with environmental responsibilities.

#### QUALITY ASSURANCE

#### QUALITY MANAGEMENT INITIATIVES

#### Noëlle Moser-van der Geest (Swiss Medical Network)

This year marked significant advancements in our quality management initiatives, achieving key objectives that fortify our commitment to excellence. The implementation of a new organizational structure, coupled with the enhancement of our network, has substantially elevated the effectiveness of our quality management practices. We successfully formulated a comprehensive group-wide quality policy, setting a robust foundation for standardized and structured quality management. Pioneering initiatives included hosting the inaugural Swiss Medical Quality Day and launching the first Group-wide campaign during the Patient Safety Week, themed «Speak Up @ Patient».

Furthermore, the introduction of a standardized quality management system and the execution of internal and written audits on Critical Incident Reporting System (CIRS) and the «Safe Surgery» checklist exemplify our dedication to continual improvement. Looking ahead, our objectives for the next year revolve around the continuous integration of Patient-Reported Outcome Measures (PROMs) in various clinics and specialties, conducting pilot tests on Patient-Reported Experience Measures (PREMs), implementing a quality dashboard for enhanced responsiveness, and orchestrating seamless coordination of hygiene measures throughout the organization. These strategic goals underscore our ongoing commitment to advancing quality management practices and ensuring the highest standards of patient care.

#### QUALITY ASSURANCE IN ORTHOPEDIC SURGERY

As members of the ANQ (Swiss National Association for Quality Development in Hospital), the various teams of orthopedic surgery active at Swiss Medical Network enter data into the SIRIS register (Registre Suisse des Implants). To exemplify this, as in the past years since 2016, the orthopedic surgeons from the Clinique de Genolier record and report, on an annual basis, activity volumes relevant to implanted total primary hip and knee prostheses, as well as the two-year revision rates for these primary total prostheses.

Treatment outcomes related to hip surgery (infection, periprosthetic fracture and loosening femoral dislocation), and knee surgery (patella problems, femorotibial instability and infection, and fracture) can be found at the following link:

https://www.anq.ch/fr/domaines/soins-aigus/resultats-des-mesures-soins-aigus/ step3/measure/20/year/2023/nr/26412/?no\_cache=1&tx\_anq\_anqpublicarea%5bsuch-Eingabe%5d=genolier&cHash=c7889ac90f142753852daa72aef6c597%23skalen

#### **REGENERATIVE MEDICINE**

#### Sophie Menkes (Clinique Nescens)

The following research programs were developed by Sophie Menkes throughout 2023 in the field of regenerative medicine:

- Clinical Case Publication on the Safety of Cross-Linked Hyaluronic Acids with Polyethylene Glycol: A clinical case was published focusing on the safety of cross-linked hyaluronic acids with polyethylene glycol. This study adds to the understanding of the material's biocompatibility and potential applications in clinical settings.
- · Results of a Study on the Efficacy of the «Topical Washing Buffer»: In collaboration with Gianni Soldati and Guillaume Vanthier, a study was conducted involving 10 models. The nanofat was prepared and sent to Gianni Soldati for processing. The topical washing buffer, integrated into a Nescens cream base produced by Guillaume Vanthier, showed promising results. A follow-up study with more precise data is underway prior to commercialization.
- - Ongoing Study on «Smart Combinations» Involving Nanofat and Zaffiro Infrared Laser: This study investigates the synergistic effects of combining nanofat with the Zaffiro infrared laser. Early results are very encouraging, suggesting potential advancements in aesthetic treatments.
  - Collaboration on Hand Rejuvenation Protocol and New Measurement Scale: Konstantinos Vakalopoulos and Pierre Bonetti are collaborating on a protocol for hand rejuvenation and validating a new measurement scale. This work aims to enhance the effectiveness and precision in aesthetic hand treatments.
  - Upcoming Clinical Research Studies: Two clinical studies are planned and pending approval. The first focuses on a heterologous secretome based on exosomes from human stem cells, and the second on a new filler that can be injected in liquid form and crosslinks with skin heat without the addition of BBDE.
  - Successful Launch of Damascus Rose Stem Cell-Based Exosomes: These exosomes are designed for skin rejuvenation, hair care, and post-laser treatment. Initial results are promising, indicating potential benefits in these applications.
  - Clinical Study on Intimate Area Applications of Damascus Rose Stem Cell Exosomes: Currently, we are the only center in Europe, along with a center in Spain, conducting a clinical study on the application of Damascus Rose stem cell exosomes for intimate area treatments.
  - Implementation of Remedex: Founded by Guy Magalon and his son Jeremy Magalon in 2022, Remedex is a logistic and technical platform for the optimal application of modern PRP injection processes. It provides practitioners with access to a database of scientifically validated treatment protocols and patient information documents. The platform includes the preparation of products in an aseptic manner, provision of biologically qualified single-use medical devices, REMEDEX Report software for quality control, and REMEDEX Follow-Up software for clinical data collection for medical and scientific purposes. Currently, we are equipped with the software and are awaiting the establishment of a cleanroom to develop autologous serum for ophthalmologists.

#### SUPPORTIVE CARE

# Delphine Campbell (on behalf of the Centre de Soins de Support at the Clinique de Genolier)

For people living with cancer, the diagnosis and treatments can lead to physical, psychological, and social impacts from their illness. This is why the Clinique de Genolier has established a Support Care Center. The objectives are to help patients manage the impacts of their illness, reduce the side effects of treatments, improve quality of life, and facilitate a return to everyday life and employment.

Support Care refers to all the care and support that a person suffering from (or their relatives) a serious, chronic disease may need throughout their life. In addition to specific anti-cancer treatments, the comprehensive approach results in the multidisciplinary coordination of all participants. It aims to actively involve the patient in their care journey and give them confidence in facing this new stage of life, direct people with cancer to the most suitable resources available for their situation, and help the patient better manage their difficulties.

Support care is structured around the four axes of oncological rehabilitation:

- Psychological Support: psycho-oncology, onco-sexology, medical hypnosis, sophrology, NLP (Neuro-Linguistic Programming), coaching for returning to employment, social worker from the Cancer League, Café Rencontre (Meetup Café), meeting for caregivers, and art therapy;
- 2. Nutrition: dietetic workshops, personalized nutritional follow-up;
- 3. Well-being: therapeutic massages, energetic care and massages, sound therapy, makeup/facial care workshops, socio-aesthetic nail care, and self-image coaching;
- Physical Activity: adapted physical activity, hatha yoga, Qi Gong, fencing, physiotherapy, lymphatic drainage, occupational therapy, snowshoe hiking, nautical activities on lac Léman.

The activities are offered in group workshops or individual care. A significant number of these activities pertain to the domain of innovative solutions, to be applied both during and/or after treatment.

In 2023, the Clinique de Genolier has been accredited by the European Society of Medical Center as <u>ESMO Designated Centres of Integrated Oncology & Palliative Care</u>.

In this, Supportive Care and Palliative medicine has a wide-ranging role in our spectrum of comprehensive cancer care – from patient diagnosis to survivorship. All the multidisciplinary care team has an important role in providing palliative care in inpatient and outpatient settings. An effective supportive and palliative medicine improves patient and family care and quality of life, reduces distress and discomfort, and is cost-effective. At the ESMO CONGRESS 2023, Madrid, 20-24 October, the Centre de Soins de Support of the Clinique de Genolier was also awarded by the European Oncology Nursing Society, in recognition of the research this unit is fostering in the domain of innovation. Innovation could mean a new idea, a new method of working, a new technology or a new way of public or patient involvement. The 2023 competition invited entrants to show how they and/or their team are innovating in their workplace. All the complementary therapies alleviate patients' and families' physical and psychological pain and suffering. They really appreciate this different way to deal with their disease and they do appreciate to talk to nurses and other health professionals outside the hospital environment. Patients do love to participate in our innovate workshops and we see how their conditions improve in a substantial way.

# SURGERY: PLASTIC AND RECONSTRUCTIVE SURGERY, LYMPHATIC SURGERY, MICROSURGERY AND SUPERMICROSURGERY

#### Mario Scaglioni (Klinik Pyramide am See)

Mario Scaglioni authored and co-authored a very significant number of scientific publications reporting on, among others, the use of pedicled flaps in complex defects reconstruction throughout the body, benefiting patients surgically treated for sarcomas, breast carcinomas or head-and-neck malignancies.

## UROLOGY

## Charles-Henry Rochat, Georges-Antoine de Boccard, Stefano Regusci, Martina Martins-Favre, Gergory Wirth (Urology Center, Clinique Générale-Beaulieu)

The activity of the Urology Center <u>https://www.swissmedical.net/fr/hopitaux/generale-beaulieu/specialites/urologie</u> in collaboration with the Swiss International Prostate Center (SIPC) <u>https://sipc-urology.ch/</u> continued in its various areas of expertise primarily for the treatment of prostate cancer as well as other areas of general urology.

In 2023, Hester Haverdings has joined the team of CUGB. In April she completed the Columbia microsurgery lab course and started robotic microsurgery at Clinique Générale-Beaulieu with George-Antoine de Boccard.

George-Antoine de Boccard, Martina Martins-Favre, Stefano Regusci, Charles-Henry Rochat and Gregory Wirth regularly intervene as experts in international committees.

Charles-Henry Rochat and Stefano Regusci also have an involvement in humanitarian medicine in connection with the Genolier Foundation.

The Urology Centre at the Clinique Générale-Beaulieu has been strengthened since the opening of the radiotherapy center and the oncology center. Tumor Boards are now organized weekly. Various articles on robotic prostatectomy are in press or in preparation thanks to a solid database started in 2003. The robot-assisted laparoscopy center (da Vinci) has celebrated its 20<sup>th</sup> anniversary in January 2023 with more than 4000 procedures to date.

#### COMPLEMENTARY ACTIONS

#### CLINICAL CARE AND MANAGEMENT

#### Nurse Days (September 25-26, Interlaken)

As last year, the primary objective of the Nurse Days 2023 was to acknowledge the critical role of the caregivers all along their daily commitment This initiative was also meant to provide them the possibility to meet outside the clinics in order to share their projects, and therefore boost the dynamic of joint work.

(https://www.swissmedical.net/fr/smn-events/nurse-days-25-26-septembre-2023)

More than 200 care employees (nurses, icus, sterilisation block staff, physiotherapists, etc.) took part in the 2-day get together and were offered the opportunity not only to meet with colleagues from other clinics but also interact with members of the Executive Board of Swiss Medical Network, with respect to their needs and their concerns regarding their professional development.

A number of lectures allow the participants to update their knowledge of research and clinical domains such as new concepts for care in delivery units, the innovative «Delir project» in postoperative setting, quality assurance, as well as ergo-therapeutic management in patients with visual deficit.

The Nurse Days allow discussions with colleagues, external experts and Board members. All are determined to pave the way for concentrated actions in terms of research and development in the field of clinical care and management. Moreover, it strengthens the production of scientific contributions in referenced journals.

#### HEAD AND NECK PATHOLOGIES

At the Clinique de Montchoisi, research activities of Albert Mudry, (assistant professor, head of research in history at «Ear, Nose, Throat – ENT» Stanford University and professor in history of medicine University of Paris Cité) cover the history of ENT, more particularly otology, with a particular focus on methodology, the first ideas behind progress and innovation.

#### IMMUNOLOGY: INFECTIOUS DISEASES

Throughout the first semester of 2023, Jacques Bernier (Clinique de Genolier) continued to edit the electronic version of the scientific Daily Bulletin of the SMN COVID-19 Scientific Reporting. The vocation of this daily bulletin was to offer access to prominent scientific publications on the natural history and management of the SARS-CoV-2 pandemic.

#### DIGITAL HEALTH IN ECOSYSTEMS: «INNOVATION DAY»

A joint organization between the Genolier Innovation Hub, Swiss Medical Network and the Johnson & Johnson Innovation Company, the «Innovation Day» held at Clinique Nescens, on November 2, 2023, aimed at proposing a critical appraisal of various Research and Development programs presented by six swiss start-ups, in the field of Digital health in Healthcare Ecosystem. This evaluation and interactive discussions between researchers, Genolier Innovation Hub, Swiss Medical Network, and Johnson & Johnson Innovation representatives, and academic experts allowed to identify what were the main strengths and major limitations of each of the six research programs.

These innovative solutions covered various domains of digital health such as connections between patients and hospitals in terms of communication and information exchanges, preparation of specific surgical interventions or prevention of infectious diseases. The success encountered by this joint organization justifies to set up, in 2024, similar scientific meetings benefiting from this interactive format of the «Innovation Day».

# TEAMWORK APPLICATIONS FOR PATIENT AND PERSONNEL SAFETY @ MAYO CLINIC, ROCHESTER, USA

Jacques Bernier was a member of a Swiss delegation that gathered eight physicians for a study visit at the Mayo Clinic, Rochester, on October 10-11, 2023.

The Mayo Clinic is ranked #1 among the US healthcare institutions. Initiatives to enhance value for patients in terms of safety, quality, patient experience, delivery and affordability (cost) were analyzed in depth, also through the lens of resolute policies promoting teamwork. Interactive sessions covered a number of burning issues, Mayo focused on adding value for the patient.

Among the issues addressed during the visit: institutional structure and strategic priorities; decision making models; quality strategy and underlying tactics; patient safety reporting systems; data analytic models to drive better quality. Particular emphasis was put on the processes of outcome and quality measurements, as well as new research models on patient experience. Integrating scientific domains, clinical activities and educational platforms was also part of the discussions during these two days.

#### SWISS BRIDGE FOUNDATION

As Board member of the Swiss Bridge Foundation (Zurich), Jacques Bernier continued to participate in the activities of this Foundation. The general theme of the research programs reviewed and the two scientific contributions awarded in 2023 by the Foundation Scientific Committee of the Foundation were «Resistance of cancer cells to treatment». The Swiss Bridge Award, established in 2000, has become one of Europe's most important research awards.

## NEUROTEC @ SWISS INSITUTE FOR TRANSLATIONAL AND ENTREPRENEURIAL MEDICINE (BERN, SEPTEMBER 12 AND OCTOBER 4, 2023)

Presentations of sleep center Neurotec (@ SITEM) and rebound visit at the Genolier Healthcare Campus. These two visits allowed a reciprocal presentation of the medical and research teams of both centers, as well as an evaluation of the respective strategic, organisational and operational capacities of the two entities.

#### SWISS MEDICAL NETWORK MEDICAL DAYS (INTERLAKEN MAY 26-27, 2023)

The annual Medical Days addressed once again a variety of issues for the management of the following clinical situations and pathologies.

While the sessions «Oncology and Surgery» explored cutting-edge advancements in the treatment of liver metastases and colorectal cancer, the symposia on the realm of orthopedic surgery shed light on innovative techniques and therapies.

This year, the exploration of internal medicine covered the domain of gastro-intestinal diseases, and that of the microbiome, emphasizing how breakthroughs in this field are revolutionizing our understanding of the human gut and paving the way for improved treatments.

Two lectures delved into groundbreaking research on hypoxia in space, a crucial area for future space exploration, and into the innovative use of hyperbaric treatment in Long-Covid patients, a ray of hope for those battling the lingering effects of this challenging condition.

Finally, the groundbreaking indications of the use of RNA messenger technology, a field that has garnered worldwide attention in recent times, were thoroughly revisited.

#### CLINICAL RESEARCH: EUROPEAN INSTITUTE OF ONCOLOGY (MILAN, JULY 3, 2023)

On July 3, a delegation of the Clinique de Genolier composed of managers and physicians paid a visit to the European Institute of Oncology (IEO) in Milan. The objective of this visit was, in a first step, to be briefed by IEO's staff members on the content and objectives of the phase I unit that was created in the nineties in their Institute and is nowadays considered as one of the major early clinical phase units in Europe. Several aspects of their research platform were discussed with the specialists, responsible of the unit, in terms of accreditation, medical management, protocols, and quality assurance including internal and external audits, and specific units as research nursing staff, pharmacy, and data management. The main operational components of the unit are summarized in the following figure.

NATIONAL ACCREDITATIONS	PHASE I UNIT SOPs e.g., quality assurance, risk assessments, compliance to specific ISO standards	PHASE II UNIT ROOM e.g., 4-5 treatment chairs or beds, with ad-hoc equipment	PHARMACY Preferably located in the phase I Unit
HUMAN RESOURCES Physicians, research nurses, pharmacists, data managers, administrative personnel	INDIVIDUAL CASE MANAGEMENT REVIEWS	INTERNAL AUDITT e.g, deviations from protocol, adverse events, etc.	EXTERNAL AUDITS BY NATIONAL BODIES
	DAY TIME Ad specialist, in phase I Unit	NIGHT TIME EMERGENCIES Beds in medical oncology dept: priority access	

#### Phase 1 Unit: Tentative synopsis

A final discussion between Roberto Orecchia, Chief Science Officer @ IEO and the delegates of the Clinique de Genolier allowed a broad review of the prerequisites and those strategies that allowed IEO to conduct a large number of early phase clinical studies (exceeding nowadays 60 trials) in collaboration with major pharmas, ensuring a large recruitment of patients from Italy and abroad.

## CAS - CERTIFICAT DE FORMATION CONTINUE EN GESTION PUBLIQUE (NEUCHÂTEL, JULY 7, 2023)

In the framework of this educational program, Jacques Bernier gave a lecture on the research and innovation perspectives developed at Swiss Medical Network, with particular emphasis on the main strategies and axes of prospective studies among the various sites of the Group, with particular emphasis on clinical, translational and technology-driven pathways.

# IRCAD - INSTITUTE FOR RESEARCH AGAINST CANCERS OF THE DIGESTIVE SYTEM (JULY 12-13, 2023)

On 12 and 13 July 2023, Swiss Medical Network received the visit of Jacques Marescaud, President and Founder of IRCAD, and Antonello Forgione, Director of the Institute. This visit followed the visit by a Swiss Medical Network delegation to the Institut français, at its site in Strasbourg, and aimed to forge further links between the two entities.

IRCAD is a unique research and teaching institution in the field of surgery, offering an exceptional structure and environment to surgeons of all specialties from all over the world.

The first day, which took place in Zurich, was first devoted to the presentation of our Group and that of the Privatklinik Bethanien, and how they work with particular emphasis on «Liver Regeneration-Transplantation & Works with ETHZ» (Pierre-Alain Clavien) and the application of endorectal radiotherapy using the Papillon device (Cristina Picardi).

The day of 13 July began at the Genolier Healthcare Campus, with the presentation of the innovative themes that are being developed there, and in particular at the Clinique de Genolier, Swiss Visio Network, and Genolier Innovation Hub, also in the framework of the Science and Innovation, the scientific platform of Swiss Medical Network. The afternoon was then dedicated to the visit of the Clinique Générale-Beaulieu in Geneva.

Both in Strasbourg and in French-speaking Switzerland, these exchanges between Swiss Medical Network and IRCAD have not only made it possible to offer a clear and detailed vision of the respective development programs but also to begin to draw up potential anchor points between the two entities, particularly in the field of Research & Development and biomedical innovation. All this with a view to pushing the frontiers of research and education ever further.

#### SECOND SYMPOSIUM ON SUSTAINABLE HEALTH (LOCARNO, AUGUST 5, 2023)

During the second edition of this Symposium held annually in Ticino, a multidisciplinary team from various Swiss Medical Network sites brought in a number of new perspectives on the growing interactions between research and sustainable health evolution.

Alain Kenfak provided a detailed description of the Réseau de l'Arc with particular emphasis on the innovative solutions – in terms of management quality and cost reductions – that integrated care models can offer to care providers, patients and network members, and health insurance companies as well.

In-house Biomedical Research & Development was thereafter illustrated by both Anna Gräbner who presented the content and objectives of the Genolier Innovation Hub, embedded in the Genolier Healthcare Campus, and Jacques Bernier who detailed the main strategies and research axes of «Science and Innovation», the scientific platform of Swiss Medical Network, with particular emphasis on its 2023-2025 priorities.

Pierre-Alain Clavien, from Privatklinik Bethanien, detailed the new horizons opened by Outcome Research models and parameters, such as the use of Reported Outcome Measures (PROMs).

To conclude, the final round table underscored the advances and expectations generated by the growing interactions between healthcare and sustainability.

#### VISIT TO THE AMERICAN HOSPITAL OF PARIS (SEPTEMBER 21, 2023)

This rebound-visit followed the visit that the French delegation had paid to the Genolier Healthcare campus during the spring 2023.

Numerous issues were addressed during this one-day visit thanks to the active participation of local medical staffs who presented the global strategies of the institution, as well as the content and objectives of their actions in a large number of departments, including medicine, surgery, oncology and imaging.

The «universitarisation» program of the American Hospital was discussed in depth, in particular through its growing interactions with various academic institutions from Ile de France and the progressive integration of university professors into the American Hospital's staffs.

Particular attention was paid to the strategies aimed to develop the activities of the check-up center, the coordination between the various poles of internal medicine, and the new opportunities provided by the advent of artificial intelligence in the clinical setting.

Interestingly, this visit confirmed that, notwithstanding the marked differences in environmental conditions between the two institutions, a number of opportunities and challenges were found to characterize their development. Among others, how to look ahead in terms of acquisition of modern technologies, the enhancement of quality indices for diagnostic and therapeutic procedures, the development of integrative medicine, and a common quest for improving the patient experience in both institutions.

The first exchanges which took place this year between the two institutions call for further interactions at a global scale and also between some of their departments such as imaging, oncology, and those research teams whom Paris and Genolier are empowering to make significant steps in biomedical innovations.

#### HEALTH AND LIFESPAN INVESTMENT FORUM (CLINIQUE NESCENS, OCTOBER 5, 2023)

This Forum was co-organized by Genolier Innovation Hub, Clinique Nescens and ND Capital. Among other features, the program of this event, set up by Patrick Aebischer and Jacques Bernier, covered the domains of advancing healthy aging through cross-sector partnerships and the funding of innovation in health and lifespan sciences. Two keynote lectures addressed the issues of the mechanisms of ageing, and their hallmarks, respectively.

The priorities identified during this Forum were of three orders:

#### **Partnerships**

- To act on tighter links between research and clinical implementation and to switch from «sick care» to «health care» priorities
- To associate more closely pharma-based and patient-based sciences
- To convince investors through paradigm shifts such as «from patient to person» algorithms
- To avoid the conflict of interest between provider, patient and insurance company through integrated care

#### Methodological approaches

- Towards simplified messages, simplified demonstration approaches towards clinical evidence
- To enhance database exploitation capacities by pharma companies
- To prioritize the use of evidence-based practice at every stage of activities linked to healthspan, in particular as regards lifestyle and sports
- To motivate the population to take behavioral actions or adhere to interventions as soon as 30-40 years rather than at 60-70 years

### Main domains

- Promote new concepts such as «User-Generated Content», as original, brand-specific content created by customers and published on social media or other channels
- Mobility, cognitive capacities, beauty, weight are the 4 axes of physical and mental well-being in the population
- To extend the application of non-invasive methods as e-health, wearables, etc.

The numerous interactions between the various stakeholders participating to the Forum allowed to empower scientists and healthcare providers to potentiate research on biomarkers, digital health, AI, and crowd sources, paving the way for further editions to be organized at the Genolier Innovation Hub, from the fall of 2024 on.

### FIRST SWISS MEDICAL NETWORK QUALITY DAY (BERN, OCTOBER 31, 2023)

The event offered a diverse program of internal and external presentations on a wide range of topics related to quality in healthcare – from research on PROMs & quality measurements to quality management in integrated care and rehabilitation. In particular Ms. Melanie Wickie, PhD and Ms. Daniela Zahnd from Swiss National Association for Quality Development in Hospitals and Clinics (ANQ) provided valuable insights into the ANQ measurements of rehospitalizations and infections. In the workshops, the quality managers from the clinics, regions and coordination had a lively discussion about the further development of quality in the Swiss Medical Network.

#### SWISS MEDICAL NETWORK ORTHO DAY (BERN, MARCH 17, 2023)

Chaired by Victor Valderrabano, Ivan Tami, Alec Cikes, and Philippe Glasson, the Swiss Medical Network Ortho Day was set to be a comprehensive assembly focused on the latest advancements in arthroplasty. The event's schedule was densely packed with specialized sessions, each addressing critical aspects of joint replacement surgery. The morning sessions delved into the intricacies of hand and elbow arthroplasty, exploring the management of joint prosthesis infections and the nuanced approaches to acute joint traumas in the hand, wrist, and elbow. This was followed by insightful discussions on shoulder arthroplasty, contrasting techniques and outcomes of reversed and anatomical shoulder prostheses, and addressing shoulder replacements necessitated by fractures.

Post-lunch sessions extended the scope of the conference to encompass broader, impactful areas in orthopedics. A notable session updated attendees on the intersection of rheumatology and orthopedics, setting the stage for in-depth analyses of hip arthroplasty. This included a comprehensive review of total hip replacements, the potential and challenges of revision hip arthroplasty through the anterior approach, and the global humanitarian impact of these procedures. The focus then shifted to the knee, presenting the latest on total knee replacements in athletes, innovative strides in partial knee replacements, and the technological advancements in robotic-assisted knee surgery. The day concluded with a segment dedicated to foot and ankle issues, offering expert insights into ankle instability, complex total ankle arthroplasty and hindfoot reconstruction, and the surgical management of painful bunions, providing a holistic view of the advancements and challenges in modern arthroplasty.

#### SCIENTIFIC PARTNERSHIPS

#### SITEM START-UP CLUB (SSC) - BERN

In Bern, Jacques Bernier and members of the Genolier Innovation Hub participated to the frequent meetings organized all along 2023 by the Start-Up Club of SITEM-INSEL AG (Swiss Institute for Translational and Entrepreneurial Medicine), the Genolier Foundation/ Swiss Medical Network is leading partner of.

In particular, the expertise of Swiss Medical Network was constantly requested on the occasion of the pitching events set up by the SSC to assess the value of research programs developed by swiss and international start-ups.

### **BIOPÔLE - LAUSANNE**

Likewise, our scientific team regularly participated to the scientific events organized by the Biopôle in Lausanne, in the framework of the new partnership between this entity and Swiss Medical Network. Monthly videoconferences allowed to identify and select research programmes started at Biopôle and likely to be integrated in a second phase into one of the entities of the Genolier Healthcare Campus.

#### ISTITUTO EUROPEO DI ONCOLOGIA - MILANO

The Collaboration Agreement, between the IEO and Swiss Medical Network, sets out several key objectives, including:

- The development of clinical research: Harnessing the expertise of the Istituto Europeo di Oncologia to conduct innovative clinical trials, thereby improving the understanding of oncological diseases and strengthening treatment options;
- Accreditation of the Clinique de Genolier: Recognizing the Clinique de Genolier as an Associate Center of the Istituto Europeo di Oncologia, and ensuring the highest standards of research and patient care;
- Knowledge exchange and training: Promoting the sharing of knowledge and best practices in oncology among health professionals;
- Cooperation activities: By committing to participate in cooperation activities, with modalities set out in separate agreements, including data protection and confidentiality.

This Collaboration Agreement will enable the Swiss Medical Network in general, and the Clinique de Genolier in particular, to consolidate its clinical study center, particularly in the field of early-phase trials. It will also be a key element of translational research strategies, i.e. the transition from the laboratory to the clinic, also in the context of future synergies with the Genolier Innovation Hub.

## MAIN SCIENTIFIC PROGRAMS AND RESEARCH SITES

(in alphabetical order)

- 1 CELL THERAPIES Swiss Stem Cell Foundation Swiss Stem Cells Biotech
- 2 DIGITAL HEALTH/DATA SCIENCE Swiss Medical Network
- 3 GENOMICS Clinica Sant'Anna Clinique de Genolier
- 4. HEAD AND NECK PATHOLOGIES Clinique de Montchoisi
- 5. IMMUNOLOGY INFECTIOUS DISEASES Clinique de Genolier
- 6. INTERNAL MEDICINE Clinique de Genolier Réseau de l'Arc

- 7. INTERVENTIONAL RADIOLOGY Clinique de Genolier
- 8 NEUROSURGERY

Clinique de Genolier Clinique Générale-Beaulieu Clinique Générale Ste-Anne

## 9 ONCOLOGY

Basel 11

Clinica Sant'Anna Clinique de Genolier Clinique Générale-Beaulieu Clinique Générale Ste-Anne Privatklinik Bethanien

Ο

C

Zurich 1,9, 11, 18

 $\bigcirc$ 

Moutier 6 Solothurn 11

Neuchâtel 12

Saint-Imier 6

Lausanne 4, 10

 $\bigcirc$ 

Fribourg 8-9, 11

 $\bigcirc$ 

Genolier 3, 5-9, 11, 13-17

Geneva 8-9, 21

0

Gravesano 11 Sorengo 3, 9 Lugano 1



#### **10 OPHTHALMOLOGY**

Clinique de Montchoisi Swiss Visio Network

**11. ORTHOPEDIC SURGERY** 

Clinica Ars Medica Clinique de Genolier Clinique Générale Ste-Anne Privatklinik Bethanien Privatklinik Obach Schmerzklinik Basel

12. OSTEOARTICULAR PATHOLOGY Hôpital de La Providence

13. OUTCOME RESEARCH VALUE-BASED MEDICINE Clinique de Genolier

14. PREVENTIVE AND DIAGNOSTIC MEDICINE Clinique Nescens

**15. REGENERATIVE MEDICINE** Clinique Nescens

16. QUALITY ASSURANCE Clinique de Genolier Swiss Medical Network

17. SUPPORTIVE CARE Clinique de Genolier Swiss Medical Network

18. SURGERY: PLASTIC SURGERY LYMPHATIC SURGERY MICROSURGERY Klinik Pyramide am See

21. UROLOGY Clinique Générale-Beaulieu

## SWISS MEDICAL NETWORK SITES WITH ONGOING RESEARCH PROJECTS



BASEL Schmerzklinik Basel



**BERN/JURA/NEUCHÂTEL** Réseau de l'Arc (Hôpital de Moutier et Hôpital de Saint-Imier)



FRIBOURG Clinique Générale Ste-Anne



GENEVA Clinique Générale-Beaulieu



GENOLIER Clinique de Genolier Clinique Nescens



LAUSANNE Clinique de Montchoisi Swiss Visio Network



NEUCHÂTEL Hôpital de La Providence



SOLOTHURN Privatklinik Obach



TICINO Clinica Ars Medica, Gravesano Clinica Sant'Anna, Sorengo Swiss Stem Cell Foundation, Lugano



**ZURICH** Privatklinik Bethanien Swiss Stem Cells Biotech

O Other Swiss Medical Network sites.

51

## **ON-GOING RESEARCH: STUDY PROTOCOLS**

## BREAST CANCER

#### SAKK 23/16 (TAXIS): TRIAL OVERVIEW

- Patients entered into this trial are those presenting with breast cancer, with positive axillary nodes.
- This clinical study investigates the role of a new surgical approach, called tailored axillary surgery (TAS), an innovative technique that aims at selectively removing the positive lymph nodes.
- The study compares this new surgical approach, which is likely to reduce the surgery side effects, to conventional axillary dissection.
- Should TAS be as efficacious as conventional surgery in terms of disease control, the use of this innovative approach would then improve the quality of life of a significant number of breast cancer patients with positive nodes in the axilla.

#### Trial Title

OPBC-03/SAKK 23/16/IBCSG 57-18/ABCSG-53/CBG-101. Tailored AXIIIary Surgery with or without axillary lymph node dissection followed by radiotherapy in patients with clinically node-positive breast cancer (TAXIS).

#### **Clinical Phase**

Clinical trial phase III

**Sponsor** University Hospital Basel

**Coordinating investigator** W.P. Weber, Basel

#### Patient population

The TAXIS trial will evaluate the optimal treatment for breast cancer patients with confirmed nodal disease at first diagnosis in terms of surgery and radiotherapy.

#### **Background and Rationale**

The removal of all lymph nodes in the armpit through conventional axillary dissection has been standard care for all patients with breast cancer for almost a century. In the nineties, the sentinel lymph node (SLN) procedure, which involves the selective removal of the first few lymph nodes in the lymphatic drainage system, was introduced in clinical practice. Today, conventional axillary dissection is still performed on many women with breast cancer that has spread to the nodes. It is the cause for relevant morbidity in the form of lymphedema, impairment of shoulder mobility, sensation disorders and chronic pain in as much as one third of all women undergoing the procedure. The TAXIS trial will evaluate the optimal treatment for breast cancer patients with confirmed nodal disease at first diagnosis in terms of surgery and radiotherapy.

#### Objective(s)

TAXIS will investigate the value of tailored axillary surgery (TAS), a new technique that aims at selectively removing the positive lymph nodes. TAS is a promising procedure that may significantly decrease morbidity in breast cancer patients by avoiding surgical overtreatment.

The main objective of the trial is to show that tailored axillary surgery (TAS) and axillary radiotherapy (RT) is non-inferior to axillary lymph node dissection (ALND) in terms of disease-free survival of breast cancer patients with positive nodes.

## PREVENT: STUDY OVERVIEW

- Patients entered into this study are those presenting with high-risk breast cancer and treated by surgery.
- Persistent postsurgical pain occurs in more than 30% of patients undergoing breast cancer surgery.
- This clinical study aims at determining whether pregabalin, a drug with analgesic and anxiolytic activities, may reduce the incidence of persistent postsurgical pain.
- Should a significant analgesic effect of pregabalin be demonstrated by this study, the administration of this drug would be strongly recommended in the future for breast cancer patients at risk of developing post-surgical, chronic pain syndrome.

#### Patient population

High-risk patients undergoing breast cancer surgery.

#### **Background and Rationale**

Persistent postsurgical pain occurs in more than 30% of patients undergoing breast cancer surgery. Evidence that gabapentinoids such as pregabalin may reduce the incidence of persistent postsurgical pain is ambiguous, potentially because in previous trials prophylactic treatment was administered to every patient undergoing surgery. The patients at low risk of long-term pain are exposed to side effects without much benefit to expect.

#### Objective(s)

The PREVENT study has two aims:

- Validating or refuting the utility of pregabalin to prevent longterm postoperative pain in patients at high risk of persistent pain after breast cancer surgery.
- Analyzing how side-effect information influences treatment tolerance.

In addition, genetic material will be collected for a later genetic association analysis on acute and chronic post-surgical pain.

#### Study Title

Swiss multi-center, randomized, placebo controlled trial of pregabalin for prevention of persistent pain in high risk patients undergoing breast cancer surgery.

#### **Clinical Phase**

Clinical phase III study

Sponsor-Investigator B. Rehberg-Klug, Geneva

## **RIB-ELLE: STUDY OVERVIEW**

- The patients entered into this study are post-menopausal female patients (≥ 18 years old), with a diagnosis of HR+/HER2-negative advanced breast cancer.
- Endocrine (hormonal) therapy has been the backbone of HR+/HER2- negative advanced breast cancer treatment, nevertheless its efficacy is limited.
- The primary objective is to analyze the potential advantages of the addition of ribociclib

   a CDK4/6 inhibitor to an aromatase inhibitor in these patients in comparison with the
   endocrine therapy alone.

#### Study Title

RIB-ELLE: A non-interventional study to assess the safety and efficacy of RIBociclib in combination with an aromatase inhibitor (letrozole, anastrozole, exemestane) in the swiss advanced breast cancer population.

#### **Clinical Phase**

Clinical non-interventional study

#### Sponsor-Investigator

Dr. Nadine Pasche, Novartis Pharma Schweiz AG

#### Patient population

The study will enroll 200 adult post-menopausal female patients ( $\geq$  18 years old), with a diagnosis of HR+/HER2-negative advanced breast cancer that will be treated with ribociclib and an aromatase inhibitor.

#### **Background and Rationale**

Endocrine (hormonal) therapy has been the backbone of HR+/ HER2- negative advanced breast cancer treatment, nevertheless its efficacy is limited.

Nevertheless, a recent clinical study showed that, in postmenopausal women with HR+/HER2-negative advanced breast cancer who had received ribociclib, a CDK4/6 inhibitor, plus letrozole versus placebo plus letrozole, showed that a 44% relative risk reduction was evident in the hazard rate of progression/death in favor of ribociclib plus letrozole.

#### Objective(s)

The primary objective is to analyze time to treatment failure (TTF) for the initial endocrine based treatment with ribociclib plus an aromatase inhibitor in patients with HR+/HER2-negative advanced breast cancer in a real world patient population (Switzerland).

### SAKK 23/18: TRIAL OVERVIEW

- Patients entered into this trial are those presenting with luminal B, ER<10%, cT1c-cT2c breast cancer, with (near) complete radiological response after neo-adjuvant chemotherapy (NAC).
- As NAC induces different response patterns, radiologic imaging is not sufficiently accurate in predicting residual disease. This clinical study investigates the sensitivity of vacuum-assisted biopsy (VAB) through the possibility of obtaining tissue of the former tumor center that could contribute more reliably to detect any residual tumor or respectively, rule out residual disease.
- The main objective of the trial is to determine the diagnostic accuracy of the post-NAC VAB in determining pCR, compared to open surgery.
- Should vacuum-assisted biopsy be more sensitive than open surgery to detect pCR after neo-adjuvant chemotherapy, this former technique should be considered as standard approach in the patient population mentioned above.

#### Patient population

Patients with unifocal, histologically confirmed invasive breast cancer with immunohistochemistry luminal B type (with or without overexpression or amplification of the HER2 receptor) and all ER negative (ER<10%) breast cancers. Initial tumor size larger than 1 and less than 5 cm (cT1c to cT2), any N, MO. Following neoadjuvant chemotherapy resulting in a radiological complete response or near complete response on radiologic imaging.

#### **Background and Rationale**

Neoadjuvant chemotherapy (NAC) has lately become common practice in the primary treatment of breast cancer. The use of modern NAC regimens lead to a complete pathologic remission (pCR) of the tumor in more than 50% in aggressive tumor types. In general, it is difficult to predict pCR in the absence of invasive surgical techniques, as it depends on several factors such as biological subtype, the used chemotherapy regimen and anatomic stage. As NAC induces different response patterns, radiologic imaging is not sufficiently accurate in predicting residual disease. Because of this uncertainty, surgery (and the standardized assessment of resected tissue) is so far the only valid option to either ascertain complete response or to remove the complete residual disease.

Vacuum-assisted biopsy (VAB) with the possibility of obtaining tissue of the former tumor center could contribute more reliably to detect any residual tumor or respectively, rule out residual disease. Ultrasound (US) or mammographically (MG) guided VAB will be used in this trial in order to detect residual tumor lesions in patients with radiological complete response (rCR) after NAC.

#### Objective(s)

The main objective of the trial is to determine the diagnostic accuracy of the post-NAC VAB in determining pCR compared to open surgery.

#### **Trial Title**

Vacuum assisted biopsy Immediately before Surgery as an Intra- or pre-Operative surrogate for patient response to Neoadjuvant chemotherapy for breast cancer (VISION I).

#### **Clinical Phase**

A multicenter prospective feasibility trial. Clinical trial with other health intervention.

#### Sponsor

Swiss Group for Clinical Cancer Research (SAKK)

**Coordinating investigator** C. Tausch. Zurich

#### HEDGE: STUDY OVERVIEW

- Patients entered into this study are female patients of at least 18 years old, diagnosed with breast cancer, whatever the type, treated with breast conserving surgery.
- So far at least 20% of patients undergo more than one procedure to achieve acceptable cancer-negative margins as part of breast conserving strategy. Applying a second procedure has physical, psychological and economic sequelae and delays the administration of adjuvant therapy. An efficient intraoperative assessment of the margin may solve these issues.
- The aim of this observational study is to show that the pathologist can perform the analysis of the resection margins with an accuracy at least similar to the current standard of care by using the Histolog Scanner (HLS), a recent confocal laser scanning microscopes (CLSM) imaging equipment which can improve fresh tissue ex-vivo imaging. Should the analysis of the resection margins with the Histolog Scanner with an accuracy at least similar to the current standard of care, and with a required time to assess the margins comparing favourably with that required for the same current standard of care, the Clinique of Genolier would use the innovative solution brought by the Histolog Scanner to analyze resection margins.

#### **Trial Title**

HEDGE: Integration of the Histolog Scanner (HLS), a novel ex-vivo confocal microscope designed for breast cancer detections at the margins of breast lumpectomy specimens, at the Clinique de Genolier.

#### **Clinical Type**

Monocentric, prospective, single arm, observational study

**Sponsors** Clinique de Genolier

**Coordinating investigator** Magdalena Kohlik, Clinique de Genolier

#### Patient population

Female patients of at least 18 years old, diagnosed with breast cancer, whatever the type, treated with breast conserving surgery.

#### **Background and Rationale**

Although there is no universally accepted definition of negative surgical margins, at least 20 % of patients undergo more than one procedure to achieve acceptable cancer-negative margins as part of breast conserving strategy. Applying a second procedure has physical, psychological and economic sequelae. It delays the administration of adjuvant therapy, and has been associated with an elevated risk of local and distant disease relapse. An efficient intraoperative assessment of the margin may solve these issues. Today, no studies with high levels of evidence demonstrate a significant improvement from alternative intraoperative margin assessment methods in breast conservative surgery. All have unique limitations and to date none has gained universal international adoption. There is a clear need to improve the performance of the procedure(s) analyzing tumor resection margins in breast conserving surgery.

#### Objective(s)

The primary objective is to compare the performance achieved retrospectively for breast cancer detection in lumpectomy margins using Histolog Scanner images with the detection performance achieved with the intraoperative standard of care practice performed in the Clinique de Genolier. The secondary objective is to compare the time required to assess the margins with the Histolog Scanner to the time required for the standard of care intraoperative assessment.

## VARIOUS CANCERS

### SAKK 96/12: TRIAL OVERVIEW

- Patients entered into this study are those presenting with bone metastases from castration resistant prostate cancer or from breast cancer.
- Denosumab, a monoclonal antibody, has a high activity in preventing skeletal related events. Although denosumab is generally well tolerated, severe toxicities as marked hypocalcemia can be observed after the administration of this drug.
- The main objective is to compare two modalities of Denosumab administration, namely every month vs every three months, in these two patient populations.
- Should a dose reduction of this drug show equivalent efficacies, patients could be treated with less toxicities, resulting in a better quality of life.

#### Patient population

Patients with bone metastases from castration resistant prostate cancer or from breast cancer.

#### **Background and Rationale**

Based on their ability to inhibit osteoclast activity, bisphosphonates have been used for more than a decade to delay the onset and to reduce the incidence of skeletal related events (SREs) in people with breast and prostate cancer. Traditionally, SREs were defined as a pathologic fracture, spinal cord compression, requirement for radiation therapy or surgery to bone or change in antineoplastic therapy to treat bone pain. Denosumab, a human monoclonal antibody against RANKL, entered the field and three phase 3 studies have shown a higher activity in preventing SREs as compared with zoledronic acid without impact on disease progression or death. Although denosumab is generally well tolerated, severe hypocalcemia (corrected serum calcium <1.75 mmol/L) was reported to occur in 3.1% of patients treated with denosumab (versus 1.3 % of patients treated with zoledronic acid), and even fatal and prolonged cases have been reported. The impact of dose reduction on SREs has therefore to be investigated.

#### Objective(s)

The main objective is to establish that denosumab 120 mg given every 12 weeks is non-inferior to denosumab 120 mg given every 4 weeks, in patients with bone metastases from castration resistant prostate cancer or from breast cancer.

#### Trial title

SAKK 96/12. Prevention of Symptomatic Skeletal Events with Denosumab Administered Every 4 weeks versus every 12 Weeks – A Non-Inferiority Phase III Trial.

#### Clinical phase

A Non-Inferiority Phase III Trial

#### Sponsor

Swiss Group for Clinical Cancer Research (SAKK)

**Coordinating investigator** 

R. von Moos. Kantonsspital Graubünden, Chur

## IMPACT OF RESEARCH PROGRAMS ON PATIENT PATHWAYS

EXAMPLES OF SUCCESSFUL COOPERATIVE AND INTERNAL CLINICAL STUDIES INVOLVING SWISS MEDICAL NETWORK TEAMS OR INDIVIDUALS

### ONCOLOGY

# Risk-Adapted Neoadjuvant Chemoradiotherapy in Rectal Cancer: Final Report of the OCUM Study

In a prospective multicenter interventional study, patients with rectal cancer (cT2-4, any cN, cM0) were classified according to the minimal distance between the tumor, suspicious lymph nodes or tumor deposits, and mesorectal fascia (mrMRF). Patients with a distance >1 mm underwent up-front total mesorectal excision (TME; low-risk group), whereas those with a distance ≤1 mm and/or cT4 and cT3 tumors in the lower rectal third received nCRT followed by TME surgery (high-risk group). The primary end point was 5-year LR rate.

A total of 530 patients underwent up-front surgery, and 354 had nCRT followed by surgery. Kaplan-Meier analyses revealed 5-year LR rates of 42.9%) after up-front surgery, and 5.7% after nCRT followed by surgery. The 5-year rate of distant metastases was 15.9% and 30.5%, respectively. In a subgroup analysis of 570 patients with lower and middle rectal third cII and cIII tumors, 257 (45.1%) were at low-risk. The 5-year LR rate in this group was 3.8% (95% CI, 1.4 to 6.2) after up-front surgery. In 271 high-risk patients (involved mrMRF and/or cT4), the 5-year rate of LR was 5.9% and of metastases 34.5%.

These findings support the avoidance of nCRT in low-risk patients and suggest that in high-risk patients, neoadjuvant therapy should be intensified to improve prognosis.

**Reference:** Ruppert R, Junginger T, Kube R, Strassburg J, Lewin A, Baral J, <u>Maurer CA</u>, Sauer J, Lauscher J, Winde G, Thomasmeyer R, Stelzner S, Bambauer C, Scheunemann S, Faedrich A, Wollschlaeger D, Merkel S. J Clin Oncol. 2023 Aug 20;41(24):4025-4034. doi: 10.1200/JCO.22.02166. Epub 2023 Jun 19. PMID: 37335957. https://pubmed.ncbi.nlm.nih.gov/37335957/

#### PREOPERATIVE TREATMENT OF LOCALLY ADVANCED RECTAL CANCER

This is a multicenter, unblinded, noninferiority, randomized trial of neoadjuvant FOLFOX (with chemoradiotherapy given only if the primary tumor decreased in size by <20% or if FOLFOX was discontinued because of side effects) as compared with chemoradiotherapy. Adults with rectal cancer that had been clinically staged as T2 node-positive, T3 node-negative, or T3 node-positive who were candidates for sphincter-sparing surgery were eligible to participate. The primary end point was disease-free survival. Among a total of 1194 patients, 585 were in the FOLFOX group and 543 in the chemoradiotherapy group.

At a median follow-up of 58 months, FOLFOX was noninferior to chemoradiotherapy for disease-free survival (hazard ratio for disease recurrence or death, 0.92; P = 0.005 for noninferiority). Five-year disease-free survival was 80.8% (in the FOLFOX group and 78.6% in the chemoradiotherapy group. The groups were similar with respect to overall survival (hazard ratio for death, 1.04) and local recurrence (hazard ratio, 1.18).

In conclusion, patients with locally advanced rectal cancer who were eligible for sphinctersparing surgery, preoperative FOLFOX was noninferior to preoperative chemoradiotherapy with respect to disease-free survival.

**Reference:** Schrag D, Shi Q, Weiser MR, Gollub MJ, Saltz LB, Musher BL, Goldberg J, Al Baghdadi T, Goodman KA, McWilliams RR, Farma JM, George TJ, Kennecke HF, Shergill A, <u>Montemurro M</u>, Nelson GD, Colgrove B, Gordon V, Venook AP, O'Reilly EM, Meyerhardt JA, Dueck AC, Basch E, Chang GJ, Mamon HJ. N Engl J Med. 2023 Jul 27;389(4):322-334. doi: 10.1056/NEJMoa2303269. PMID: 37272534; PMCID: PMC10775881. IF: 158.5. <u>https://pubmed.ncbi.nlm.nih.gov/37272534/</u>

#### GENOMICS

# The COVID-19 Host Genetics Initiative: A second update on mapping the human genetic architecture of COVID-19

This Initiative formed a global network of researchers to investigate the role of human genetics in SARS-CoV-2 infection and COVID-19 severity. This update describes the results of three genome-wide association meta-analyses that consist of up to 49,562 patients with COVID-19 from 46 studies across 19 countries. It reports 13 genome-wide significant loci that are associated with SARS-CoV-2 infection or severe manifestations of COVID-19. Several of these loci correspond to previously documented associations to lung or auto-immune and inflammatory diseases. They also represent potentially actionable mechanisms in response to infection. Mendelian randomization analyses support a causal role for smoking and body-mass index for severe COVID-19 although not for type II diabetes. The identification of novel host genetic factors associated with COVID-19 was made possible by the community of human genetics researchers coming together to prioritize the sharing of data, results, resources and analytical frameworks. This working model of international collaboration underscores what is possible for future genetic discoveries in emerging pandemics, or indeed for any complex human disease.

**Reference:** The complete list of authors can be found online at: COVID-19\_HGI\_r7\_ authorship\_list. Nature, 621; E7-E26; September 2023. IF: 69.50. <u>https://doi.org/10.1038/s41586-023-06355-3</u>

#### SURGERY

#### Consensus recommendations on how to assess the quality of surgical interventions

Postoperative complications represent a major public health burden worldwide. Without standardized, clinically relevant and universally applied endpoints, the evaluation of surgical interventions remains ill-defined and inconsistent, opening the door for biased interpretations and hampering patient-centered health care delivery. We conducted a Jury-based consensus conference incorporating the perspectives of different stakeholders, who based their recommendations on the work of nine panels of experts. The recommendations cover the selection of postoperative outcomes from the perspective of patients and other stakeholders, comparison and interpretation of outcomes, consideration of cultural and demographic factors, and strategies to deal with unwarranted outcomes. With the recommendations developed exclusively by the Jury, we provide a framework for surgical outcome assessment and quality improvement after medical interventions, that integrates the main stakeholders' perspectives.

**Reference:** Domenghino A, Walbert C, Birrer DL, Puhan MA, <u>Clavien P-A</u>. Outcome4Medicineconsensus group. Nat Med. 2023; 29: 811-822. IF: 87.24. <u>https://pubmed.ncbi.nlm.nih.gov/37069361/</u>



# **EDUCATION**

## IN 2023, A RANGE OF MEDICAL CONFERENCES AND SEMINARS WERE ORGANIZED EITHER IN PRESENTIAL OR HYBRID MODE. (in alphabetical order)

CLINICA ARS MEDICA	
Dolore vertebrale	02.03.2023
Medical Conference	04.04.2023
What's new in knee surgery Symposium	29.09.2023
CLINIQUE DE GENOLIER	
La place de la chirurgie dans les troubles dégénératifs du rachis: quand adresser le patient au spécialiste	
Medical Conference	19.01.2023
Journée mondiale de l'endométriose	
Public Conference	26.03.2023
Un grain de musique, une note de sable Public Conference	12.10.2023
Journée sur les pathologies de la prostate	
Medical Conference	16.11.2023
CLINIQUE DE GENOLIER CLINIQUE DE MONTCHOISI CLINIQUE VALMONT	
Fracture du col du fémur chez la personne âgée	
Medical Conference	
Dr. Jean-Marc Bougaud and Dr. Olivier Guyen	09.02.2023
Pour les thérapeutes du canton de Vaud Les principales pathologies de l'épaule et leur prise en charge	
Medical Conference Dr. Alec Cikes	16.05.2023
	10.00.2020
CLINIQUE DE MONTCHOISI	
Genou traumatique: tout savoir sur l'entorse de genou	
Symposium – Moderator: Dr. Laurent Gillain	03.11.2023

## CLINIQUE GÉNÉRALE-BEAULIEU

Journée de la médecine de l'adolescence Medical Conference	09.02.2023
2 <sup>e</sup> Journée de cancérologie Medical Conference	27.04.2023
Cancer de la peau Medical Conference	04.05.2023
2 <sup>e</sup> Journée de l'obstétrique Medical Conference	11.05.2023
Cancer pulmonaire Medical Conference	29.06.2023
International Sialendoscopy Conference Symposium	04-07.09.2023
Octobre Rose Medical Conference	06.10.2023
Cancer du sein Medical Conference	06.11.2023
1 <sup>ère</sup> Journée du rachis Medical Conference	09.11.2023

## CLINIQUE VALMONT

Douleurs du dos: rôle des thérapeutes et optimisation	
du parcours de soins	
Medical Conference	
Dr. Rodolfo Maduri	03.10.2023
Les révolutions dans la prise en charge de la sclérose en plaques	
Symposium	
Prof. Julien Bogousslavsky	02.11.2023

## KLINIK PYRAMIDE AM SEE

Vorteile der minimalinvasiven Wirbelsäulenchirurgie	
in der Behandlung von Rückenschmerzen	
Public Conference	
Dr. med. Alessandro Rustia	11.04.2023

## PRIVATKLINIK BELAIR

PRIVALININ DELAIR	
<b>Gynäkologie - Urologie</b> Public Conference	07.07.20.27
	07.03.2023
Hämatologie MPA Event	03.04.2023
Wirbelsäulenchirurgie	
MPA Event	06.11.2023
Wirbelsäulenchirurgie	
Public Conference	14.11.2023
PRIVATKLINIK BETHANIEN	
Individuelle Therapie von Kniebeschwerden	
Public Conference	02.02.2023
Diagnose und Therapie der Endometriose	
Public Conference	16.03.2023
Fortbildung Interdigest: Es fliesst!	
Doctors' training	23.03.2023
Prothetik der grossen Gelenke	
Public Conference	20.04.2023
Erkrankungen der Lendenwirbelsäule Public Conference	11 05 2027
	11.05.2023
Diagnose und Therapie von Myomen Public Conference	08.06.2023
Ernährung und Krebsprävention	00.00.2020
Public Conference	15.06.2023
Behandlung von Gelenkproblemen	
Public Conference	14.09.2023
Patient Blood Management	
Doctors' training	28.09.2023
Erfolgreich gegen Brustkrebs	
Public Conference	05.10.2023
Papillon-50 bei Rektumkarzinom	
Public Conference	26.10.2023
Schilddrüsenknoten – wie weiter?	
Public Conference	02.11.2023
Männervorsorge in der Urologie	
Public Conference	16.11.2023
Forthildung Interdigest: Es bronntl	

23.11.2023

## PRIVATKLINIK LINDBERG

Ästhetische und rekonstruktive Chirurgie	
MPA Event	23.02.2023
Demenz – Krankheitsbild und Verlauf MPA Event	30.10.2023
MPA Event	30.10.2023
PRIVATKLINIK SILOAH	
Informationsabend ROSA Orthopädie-Roboter	
für Hausärzt:Innen & Physiotherapeut:Innen	
Event for referring physicians	~~~~~~~
Dr. med. Stefan Joss, Dr. med. Uwe Bierbach, Jan Hustin	02.03.2023
Chirurgischer Assistenzroboter Rosa	
Public Conference Dr. med. Stefan Joss, Dr. med. Uwe Bierbach	22.03.2023
	22.00.2020
PRIVATKLINIK VILLA IM PARK	
Rapid Recovery - rasche Erholung nach Gelenkersatz-OP	
Public Conference - Dr. med. Lukas Schatzmann	07.09.2023
Aktiv trotz Schulterarthrose: Wie man Beweglichkeit fördert und Schmerzen lindert	
Public Conference - PD Dr. med. Thomas Suter	25.10.2023
SCHMERZKLINIK BASEL	
Therapie-Update Systemischer Lupus erythematodes	
Lunch Lecture	10.01.2023
Handchirurgie bei der Rheumatologischen Patientin	
Lunch Lecture	07.02.2023
Multimodale Schmerztherapie, Schwerpunkt Neuraltherapie	
Lunch Lecture	07.03.2023
Polymyalgia rheumatica - Differentialdiagnosen	
Lunch Lecture	11.04.2023
Fibromyalgia what is new? (via Teams)	
Lunch Lecture	09.05.2023
Rolle des Mikrobioms in der Inflammation	
Lunch Lecture	13.06.2023
Osteopenie/Osteoporose - wann Therapie starten?	
Lunch Lecture	11.07.2023
Gonarthrose wann konservativ, wann operativ?	
Lunch Lecture	15.08.2023

Rheumatoide Arthritis: Rolle der Genetik/Epigenetik Lunch Lecture	12.09.2023
Immundefizienzen, wann daran denken?	12:00:2020
Lunch Lecture	17.10.2023
Hämatologische Komplikationen in der Rheumatologie Lunch Lecture	07.11.2023
Spondylarthritis: Differenzierung radiographisch/	
nicht-radiographisch noch sinnvoll?	
Lunch Lecture	12.12.2023
SWISS MEDICAL NETWORK	
Ortho Day	
Orthopedics – Arthroplasty	
Medical Conference	
Dr. Philippe Glasson, Prof. Victor Valderrabano,	
Dr. Ivan Tami, Dr. Alec Cikes	17.03.2023
Medical Days	
Microbiome – Oncology – Surgery – Internal medicine	
Hypoxia messenger RNA - Hyperbaric medicine - COVID long	
Medical Conference	26-27.05.2023
Anesth Day	
Anesthesia - Orthopedics	
Medical Conference	
Dr. Philippe Glasson, Dr. Ali Sarraj	26.08.2023
Nurse Days	
Medical Conference	25-26.09.2023
Sport Day	
Biological innovations - Advances in sports rehabilitation	
Medical Conference	
Dr. Philippe Glasson, Dr. Adrien Schwitzguébel	05.10.2023
Onco Day	
Oncology surgery - Chronobiology - Circadian medicine	
Therapeutic approaches	
Medical Conference	
Dr. Philippe Glasson, Dr. Oscar Matzinger	11.11.2023

## SWISS VISIO NETWORK

DMLA : la cécité est-elle encore une fatalité? Public Conference	27.04.2023
Le défi des fluctuations du diabète : point de vue de l'ophtalmologue et du diabétologue Public Conference	15.11.2023
SWISS VISIO NETWORK CLINIQUE DE MONTCHOISI	
Symposium d'ophtalmologie Glaucome – Rétine – Neuro-ophtalmologie Chirurgie réfractive – Live surgeries Symposium	30.03.2023

## CONCLUSION

The 2023 scientific report for Swiss Medical Network reflects a year of remarkable strides in the realm of biomedical research. Through collaborative efforts, doctors within the network co-authored a series of groundbreaking scientific publications. These achievements underscore the network's dedication to fostering innovation and represent the success of relentless efforts that, along the main axes of co-development, continue to promote interdisciplinary and concerted actions among research teams.

This report also shows that Swiss Medical Network's researchers are playing a significant role in the scientific publications they co-author in most cases, these publications resulting from national or international collaborations.

Of note, the Science and Innovation platform is providing, in this 2023 report, four examples of successfully lead studies with strong and direct impact on patients' pathway. These lead studies were co-authored by Swiss Medical Network's teams or individuals in the framework of cooperative, multi-institutional clinical studies.

In Oncology, the final report on risk-adapted neoadjuvant chemoradiotherapy in rectal cancer (OCUM Study) supported the avoidance of neo-adjuvant chemotherapy in low-risk patients and suggested that in high-risk patients, neoadjuvant therapy should be intensified to improve prognosis. In another study dealing also with patients with locally advanced disease who were eligible for sphincter-sparing surgery rectal cancer, preoperative FOLFOX chemotherapy was noninferior to preoperative chemoradiotherapy with respect to disease-free survival.

In the genomic field, the COVID-19 Host Genetics Initiative provided a second update on mapping the human genetic architecture of this coronavirus. This working model of international collaboration underscored what is possible for future genetic discoveries in emerging pandemics, or indeed for any complex human disease.

In the surgical field, consensus recommendations on how to assess the quality of surgical interventions provided a framework for surgical outcome assessment and quality improvement after medical interventions, also integrating the main stakeholders' perspectives.

The annual scientific report not only celebrates the achievements of the past year but also serves as a roadmap for future endeavors. In 2024, the stakeholders who will develop their activities in the Genolier Innovation Hub will help Science and Innovation intensify its strategies of cross-fertilization. As we move forward, we will continue to lay the groundwork for innovative treatments, foster a culture of collaboration and ultimately translate research findings into tangible improvements in personalized patient care and the betterment of healthcare.





## Scientific Publications in Peer-Reviewed Journals

(Biomedical domains listed in alphabetical order)

This list of bibliographical references is a compilation of scientific articles that physicians from Swiss Medical Network authored or co-authored in 2023, in the framework of in-house research programs or of their participation to collaborative works, whose results were published by national/international cooperative groups or other institutions.

### **CELL THERAPIES**

#### Gianni Soldati (Swiss Stem Cell Foundation, Lugano)

 Cremona M, Rusconi G, Ferrario A, <u>Mariotta L</u>, Gola M, Soldati G. Processing Adipose Tissue Samples in a GMP Environment Standardizes the Use of SVF in Cell Therapy Treatments: Data on 302 Patients. Biomedicines. 2023 Sep 14;11(9):2533. doi: 10.3390/ biomedicines11092533. PMID: 37760974; PMCID: PMC10525825. IF: 4.70. https://pubmed.ncbi.nlm.nih.gov/37760974/

#### **GENOMICS**

#### Kathrin Aprile von Hohenstaufen Puoti (Clinique de Genolier)

 The COVID-19 Host Genetics Initiative: A second update on mapping the human genetic architecture of COVID-19. The complete list of authors can be found online at: COVID-19\_HGI\_r7\_authorship\_list. Nature, 621; E7-E26; September 2023. IF: 69.50. https://doi.org/10.1038/s41586-023-06355-3

#### INTERNAL MEDICINE

#### Pierre-Olivier Lang (Clinique de Genolier)

- Quiaios L, Krief H, Lamy O, da Rocha CG, Siegle-Authemayou ML, <u>Lang PO</u>. Impact of an early geriatric rehabilitation program in acutely hospitalised vulnerable patients: a real-life study in an ACE unit in Switzerland. Geriatr Psychol Neuropsychiatr Vieil. 2023 Mar 1;21(1):51-62. doi: 10.1684/pnv.2023.1089. PMID: 37115679. IF: 0.52. <u>https://pubmed.ncbi.nlm.nih.gov/37115679/</u>
- Lang, P.-O. Herpes zoster Part 1: The acute phase | Le zona partie 1: la phase aiguë. NPG Neurologie – Psychiatrie – Geriatrie, 2023, 23(136), pp. 216–221. IF: 0.16. https://www.sciencedirect.com/science/article/abs/pii/S1627483023000673
- <u>Lang, P.-O.</u> Herpes zoster Part 2: Postherpetic neuralgia | Le zona partie 2: les névralgies postzostériennes. NPG Neurologie - Psychiatrie - Geriatrie, 2023, 23(136), pp. 222-228. IF: 0.16.

https://www.sciencedirect.com/science/article/abs/pii/S1627483023000661

- <u>Lang, P.-O.</u> Herpes zoster Part 3: Prevention of herpes zoster and post-herpetic neuralgia | Le zona – Partie 3: la prévention du zona et des névralgies post-zostériennes. NPG Neurologie – Psychiatrie – Geriatrie, 2023, 23(136), pp. 229–235. IF: 0.16. <u>https://www.sciencedirect.com/science/article/abs/pii/S1627483023000697</u>
- Lang P-O. Vaccination contre le zona: quel(s) vaccin(s) pour le plan vaccinal 2024? Vaccination against Shingles: which vaccine(s) for the 2024 vaccination plan? Rev Geriatr 2023; 48 (6): 307-313. IF: N.A. https://www.revuedegeriatrie.fr/?s=lang+Po

#### NEUROSURGERY

### Rodolfo Maduri (Clinique de Genolier)

- Goldberg J, Z'Graggen WJ, Hlavica M, Branca M, Marbacher S, D'Alonzo D, Fandino J, Stienen MN, Neidert MC, Burkhardt JK, Regli L, Seule M, Roethlisberger M, Guzman R, Zumofen DW, <u>Maduri R</u>, Daniel RT, El Rahal A, Corniola MV, Bijlenga P, Schaller K, Rölz R, Scheiwe C, Shah M, Heiland DH, Schnell O, Beck J, Raabe A, Fung C. Quality of Life After Poor-Grade Aneurysmal Subarachnoid Hemorrhage. Neurosurgery. 2023 May 1;92(5):1052-1057. doi: 10.1227/neu.000000000002332. Epub 2023 Jan 4. PMID: 36700700. IF: 4.80. <u>https://pubmed.ncbi.nlm.nih.gov/36700700/</u>
- Roethlisberger M, Aghlmandi S, Rychen J, Chiappini A, Zumofen DW, Bawarjan S, Stienen MN, Fung C, D'Alonzo D, Maldaner N, Steinsiepe VK, Corniola MV, Goldberg J, Cianfoni A, Robert T, <u>Maduri R</u>, Saliou G, Starnoni D, Weber J, Seule MA, Gralla J, Bervini D, Kulcsar Z, Burkhardt JK, Bozinov O, Remonda L, Marbacher S, Lövblad KO, Psychogios M, Bucher HC, Mariani L, Bijlenga P, Blackham KA, Guzman R; Swiss SOS group. Impact of Very Small Aneurysm Size and Anterior Communicating Segment Location on Outcome after Aneurysmal Subarachnoid Hemorrhage. Neurosurgery. 2023 Feb 1;92(2):370-381. doi: 10.1227/neu.000000000002212. Epub 2022 Nov 17. PMID: 36469672. IF: 4.80. <u>https://pubmed.ncbi.nlm.nih.gov/36469672/</u>
- El-Garci A, Zindel-Geisseler O, Dannecker N, Rothacher Y, Schlosser L, Zeitlberger A, Velz J, Sebök M, Eggenberger N, May A, Bijlenga P, Guerra-Lopez U, Maduri R, Beaud V, Starnoni D, Chiappini A, Rossi S, Robert T, Bonasia S, Goldberg J, Fung C, Bervini D, Gutbrod K, Maldaner N, Früh S, Schwind M, Bozinov O, Neidert MC, Brugger P, Keller E, Germans MR, Regli L, Hostettler IC, Stienen MN; MoCA-DCI Study Group; MoCA-DCI Study Group. Successful weaning versus permanent cerebrospinal fluid diversion after aneurysmal subarachnoid hemorrhage: post hoc analysis of a Swiss multicenter study. Neurosurg Focus. 2023 Apr;54(4):E3. doi: 10.3171/2023.1. FOCUS22638. PMID: 37004134. IF: 4.33. <a href="https://pubmed.ncbi.nlm.nih.gov/37004134/">https://pubmed.ncbi.nlm.nih.gov/37004134/</a>
  Chibbaro S, Cornelius JF, Mallereau CH, Bruneau M, Zaed I, Visocchi M, Maduri R, Todeschi J, Bruno C, George B, Froelich S, Ganau M. Lateral Approach to the Cervical Spine to Manage Degenerative Cervical Myelopathy and Radiculopathy. Acta Neurochir Suppl. 2023;135:339-343. doi: 10.1007/978-3-031-36084-8\_51. PMID: 38153490. IF: 2.4.

https://pubmed.ncbi.nlm.nih.gov/38153490/

72

#### ONCOLOGY

# ONCOLOGY: BREAST CANCER

#### Magdalena Kohlik (Centre du Sein, Clinique de Genolier)

- Tausch C, Däster K, Hayoz S, Matrai Z, Fitzal F, Henke G, Zwahlen DR, Gruber G, Zimmermann F, Andreozzi M, Goldschmidt M, Schulz A, Maggi N, Saccilotto R, Heidinger M, Mueller A, Tampaki EC, Bjelic-Radisic V, Sávolt Á, Smanykó V, Hagen D, Müller DJ, Gnant M, Loibl S, Markellou P, Bekes I, Egle D, Ruhstaller T, Muenst S, Kuemmel S, Vrieling C, Satler R, Becciolini C, Bucher S, Kurzeder C, Simonson C, Fehr PM, Gabriel N, Maráz R, Sarlos D, Dedes KJ, Leo C, Berclaz G, Fansa H, Hager C, Reisenberger K, Singer CF, Montagna G, Reitsamer R, Winkler J, Lam GT, Fehr MK, Naydina T, Kohlik M, Clerc K, Ostapenko V, Lelièvre L, Heil J, Knauer M, Weber WP. Trends in use of neo-adjuvant systemic therapy in patients with clinically node-positive breast cancer in Europe: prospective TAXIS study (OPBC-03, SAKK 23/16, IBCSG 57-18, ABCSG-53, GBG 101). Breast Cancer Res Treat. 2023 Sep;201(2):215-225. doi: 10.1007/s10549-023-06999-9. Epub 2023 Jun 25. PMID: 37355526; PMCID: PMC10361860. IF: 4.62. https://pubmed.ncbi.nlm.nih.gov/37355526/
- Weber WP, Matrai Z, Hayoz S, Tausch C, Henke G, Zimmermann F, Montagna G, Fitzal F, Gnant M, Ruhstaller T, Muenst S, Mueller A, Lelièvre L, Heil J, Knauer M, Egle D, Sávolt Á, Heidinger M, Kurzeder C; TAXIS Study Writing Group; Zwahlen DR, Gruber G, Ackerknecht M, Kuemmel S, Bjelic-Radisic V, Smanykó V, Vrieling C, Satler R, Hagen D, Becciolini C, Bucher S, Simonson C, Fehr PM, Gabriel N, Maráz R, Sarlos D, Dedes KJ, Leo C, Berclaz G, Fansa H, Hager C, Reisenberger K, Singer CF, Loibl S, Winkler J, Lam GT, Fehr MK, Kohlik M, Clerc K, Ostapenko V, Maggi N, Schulz A, Andreozzi M, Goldschmidt M, Saccilotto R, Markellou P. Association of Axillary Dissection With Systemic Therapy in Patients With Clinically Node-Positive Breast Cancer. JAMA Surg. 2023 Oct 1;158(10):1013-1021. doi: 10.1001/jamasurg.2023.2840. PMID: 37466971; PM-CID: PMC10357358. IF: 16.68. https://pubmed.ncbi.nlm.nih.gov/37466971/
- Weber WP, Matrai Z, Hayoz S, Tausch C, Henke G, Zwahlen DR, Gruber G, Zimmermann F, Seiler S, Maddox C, Ruhstaller T, Muenst S, Ackerknecht M, Kuemmel S, Bjelic-Radisic V, Kurzeder C, Újhelyi M, Vrieling C, Satler R, Meyer I, Becciolini C, Bucher S, Simonson C, Fehr PM, Gabriel N, Maráz R, Sarlos D, Dedes KJ, Leo C, Berclaz G, Dubsky P, Exner R, Fansa H, Hager C, Reisenberger K, Singer CF, Reitsamer R, Reinisch M, Winkler J, Lam GT, Fehr MK, Naydina T, Kohlik M, Clerc K, Ostapenko V, Fitzal F, Nussbaumer R, Maggi N, Schulz A, Markellou P, Lelièvre L, Egle D, Heil J, Knauer M. Tailored axillary surgery in patients with clinically node-positive breast cancer: Pre-planned feasibility substudy of TAXIS (OPBC-03, SAKK 23/16, IBCSG 57-18, ABCSG-53, GBG 101). Breast. 2021 Dec;60:98-110. doi: 10.1016/j.breast.2021.09.004. Epub 2021 Sep 8. PMID: 34555676; PMCID: PMC8463904. IF: 3.9.

https://pubmed.ncbi.nlm.nih.gov/34555676/

# ONCO-GYNECOLOGY

# Stéphanie Seidler (Clinique de Genolier)

- Ferro R, Hurni Y, <u>Seidler S</u>, Huber D. Transvaginal natural orifice transluminal endoscopic surgery (vNOTES) in gynecological emergencies. Eur J Obstet Gynecol Reprod Biol X. 2023 Nov 21;20:100261. doi: 10.1016/j.eurox.2023.100261. PMID: 38035122; PMCID: PMC10686844. IF: 2.83. <u>https://pubmed.ncbi.nlm.nih.gov/38035122/</u>
- Hurni Y, Simonson C, Di Serio M, Lachat R, Bodenmann P, <u>Seidler S</u>, Huber D. Feasibility and safety of vNOTES for gynecological procedures in obese patients. J Gynecol Obstet Hum Reprod. 2023 Dec;52(10):102687. doi: 10.1016/j.jogoh.2023.102687. Epub 2023 Oct 26. PMID: 37898303. IF: 2.15. <u>https://pubmed.ncbi.nlm.nih.gov/37898303/</u>
- Hurni Y, Fung H, Simonson C, Serio MD, Lachat R, Bodenmann P, <u>Seidler S</u>, Huber D. Impact of Uterine Weight and Shape on vNOTES Hysterectomy: Analysis of 238 Consecutive Cases. J Minim Invasive Gynecol. 2023 Nov 21:S1553-4650(23)00962-7. doi: 10.1016/j.jmig.2023.11.008. Epub ahead of print. PMID: 37981263. IF: 4.31. https://pubmed.ncbi.nlm.nih.gov/37981263/

#### ONCOLOGY: THORACIC SURGERY

#### Walter Weder (Privatklinik Bethanien)

- Blakely CM, Weder W, Bubendorf L, He J, Majem M, Shyr Y, Chaft JE. Primary endpoints to assess the efficacy of novel therapeutic approaches in epidermal growth factor receptor-mutated, surgically resectable non-small cell lung cancer: A review. Lung Cancer. 2023 Mar;177:59-72. doi: 10.1016/j.lungcan.2023.01.002. Epub 2023 Jan 2. PMID: 36736076. IF: 6.08. <u>https://pubmed.ncbi.nlm.nih.gov/36736076/</u>
- Barbarossa A, Van Raemdonck D, <u>Weder W</u>, Ceulemans LJ. Urgent lung volume reduction surgery is effective for secondary pneumothorax in emphysema patients. Interdiscip Cardiovasc Thorac Surg. 2023 Jun 1;36(6):ivad099. doi: 10.1093/icvts/ ivad099. PMID: 37289548; PMCID: PMC10287893. IF: 1.97.

https://pubmed.ncbi.nlm.nih.gov/37289548/

- Chen T, Zhao W, Ji C, Luo J, Wang Y, Liu Y, <u>Weder W</u>, Fang W. Minimally invasive sleeve lobectomy for centrally located lung cancer: A real-world study with propensity-score matching. Front Oncol. 2023 Feb 1;13:1099514. doi: 10.3389/fonc.2023.1099514. PMID: 36816921; PMCID: PMC9929062. IF: 6.24. <u>https://pubmed.ncbi.nlm.nih.gov/36816921/</u>
- Cascone T, Kar G, Spicer JD, Garcia-Campelo R, Weder W, Daniel DB, Spigel DR, Hussein M, Mazieres J, Oliveira J, Yau EH, Spira AI, Anagnostou V, Mager R, Hamid O, Cheng LY, Zheng Y, Blando J, Tan TH, Surace M, Rodriguez-Canales J, Gopalakrishnan V, Sellman BR, Grenga I, Soo-Hoo Y, Kumar R, McGrath L, Forde PM. Neoadjuvant Durvalumab Alone or Combined with Novel Immuno-Oncology Agents in Resectable Lung Cancer: The Phase 2 NeoCOAST Platform Trial. Cancer Discov. 2023 Sep 14. doi: 10.1158/2159-8290.CD-23-0436. Epub ahead of print. PMID: 37707791. IF: 38.27. https://pubmed.ncbi.nlm.nih.gov/37707791/
- Luo J, Ji C, Campisi A, Chen T, <u>Weder W</u>, Fang W. Surgical Outcomes of Video-Assisted versus Open Pneumonectomy for Lung Cancer: A Real-World Study. Cancers (Basel). 2022 Nov 19;14(22):5683. doi: 10.3390/cancers14225683. PMID: 36428775; PMCID: PMC9688192. IF: 5.2. <u>https://pubmed.ncbi.nlm.nih.gov/36428775/</u>

# Loïc Lang-Lazdunski (Clinique de Genolier; Clinique Générale-Beaulieu) Textbook Chapter

 Lang-Lazdunski L: «Pleural infection», in: Singh, Pelosi, Conway-Morris editors, Oxford Textbook of Respiratory Critical Care (Oxford University Press), 2023. <u>https://academic.oup.com/book/55213</u>.

# **ONCOLOGY: MEDICAL ONCOLOGY**

### Matti Aapro (Clinique de Genolier)

- Peters S, Addeo A, <u>Aapro M</u>. Carrières en oncologie et leadership féminin: les progrès sont-ils au point mort ? Rev Med Suisse. 2023 May 17;19(827):929-930. French. doi: 10.53738/REVMED.2023.19.827.929. PMID: 37195104. IF: 0.13. <u>https://pubmed.ncbi.nlm.nih.gov/37195104/</u>
- Lawler M, Davies L, Oberst S, Oliver K, Eggermont A, Schmutz A, La Vecchia C, Allemani C, Lievens Y, Naredi P, Cufer T, Aggarwal A, <u>Aapro M</u>, Apostolidis K, Baird AM, Cardoso F, Charalambous A, Coleman MP, Costa A, Crul M, Dégi CL, Di Nicolantonio F, Erdem S, Geanta M, Geissler J, Jassem J, Jagielska B, Jonsson B, Kelly D, Kelm O, Kolarova T, Kutluk T, Lewison G, Meunier F, Pelouchova J, Philip T, Price R, Rau B, Rubio IT, Selby P, Južnič Sotlar M, Spurrier-Bernard G, van Hoeve JC, Vrdoljak E, Westerhuis W, Wojciechowska U, Sullivan R. European Groundshot-addressing Europe's cancer research challenges: a Lancet Oncology Commission. Lancet Oncol. 2023 Jan;24(1):e11-e56. doi: 10.1016/S1470-2045(22)00540-X. Epub 2022 Nov 16. Erratum in: Lancet Oncol. 2023 Jan;24(1):e10. PMID: 36400101. IF: 51.10. <u>https://pubmed.ncbi.nlm.nih.gov/36400101/</u>
- Baker P, <u>Aapro M</u>, Collen S, Price R, van Poppel H. Men and cancer: Tackling the excess burden. J Cancer Policy. 2023 Jul 19;37:100432. doi: 10.1016/j.jcpo.2023.100432. Epub ahead of print. PMID: 37473914. IF: 1.18. <u>https://pubmed.ncbi.nlm.nih.gov/37473914/</u>
- Gascón P, Goldsmith D, <u>Aapro M</u>, Dellanna F, Esmael A, Zabransky M. Epoetin alfa biosimilar (HX575): A review of 15 years' post-approval clinical experience. Crit Rev Oncol Hematol. 2023 Jan;181:103894. doi: 10.1016/j.critrevonc.2022.103894. Epub 2022 Dec 5. PMID: 36481307. IF: 6.62. <u>https://pubmed.ncbi.nlm.nih.gov/36481307/</u>
- Cuerda C, Muscaritoli M, Chourdakis M, Krznaric Z, Archodoulakis A, Gürbüz S, Berk K, <u>Aapro M</u>, Farrand C, Patja K, Schneider S, Barazzoni R. Nutrition education in medical schools (NEMS) project: Promoting clinical nutrition in medical schools – Perspectives from different actors. Clin Nutr. 2023 Jan;42(1):54-59. doi: 10.1016/j.clnu.2022.11.003. Epub 2022 Nov 5. PMID: 36473759. IF: 7.64.

https://pubmed.ncbi.nlm.nih.gov/36473759/

- Arends J, Muscaritoli M, Anker S, Audisio R, Barazzoni R, Bosnjak S, Bossi P, Bowman J, Gijssels S, Krznarić Ž, Strasser F, <u>Aapro M</u>. Overcoming barriers to timely recognition and treatment of cancer cachexia: Sharing Progress in Cancer Care Task Force Position Paper and Call to Action. Crit Rev Oncol Hematol. 2023 May;185:103965. doi: 10.1016/j.critrevonc.2023.103965. Epub 2023 Mar 15. PMID: 36931616. IF: 6.62. <u>https://pubmed.ncbi.nlm.nih.gov/36931616/</u>
- Celio L, Bartsch R, <u>Aapro M</u>. Dexamethasone-sparing regimens with NEPA (netupitant/palonosetron) for the prevention of chemotherapy-induced nausea and vomiting in older patients (>65 years) fit for cisplatin: A sub-analysis from a phase 3 study. J Geriatr Oncol. 2023 Jul;14(6):101537. doi: 10.1016/j.jgo.2023.101537. Epub 2023 Jun 7. PMID: 37290207. IF: 3.92. <u>https://pubmed.ncbi.nlm.nih.gov/37290207/</u>

- Herrstedt J, Celio L, Hesketh PJ, Zhang L, Navari R, Chan A, Saito M, Chow R, <u>Aapro M</u>. 2023 updated MASCC/ESMO consensus recommendations: prevention of nausea and vomiting following high-emetic-risk antineoplastic agents. Support Care Cancer. 2023 Dec 21;32(1):47. doi: 10.1007/s00520-023-08221-4. PMID: 38127246; PMCID: PMC10739516. IF: 3.60. <u>https://pubmed.ncbi.nlm.nih.gov/38127246/</u>
- Scotté F, Schwartzberg L, Lihara H, <u>Aapro M</u>, Gralla R, Hesketh PJ, Jordan K, Chow R, Herrstedt J. 2023 updated MASCC/ESMO Consensus recommendations: Prevention of nausea and vomiting following moderately emetic risk antineoplastic agents. Support Care Cancer. 2023 Dec 20;32(1):45. doi: 10.1007/s00520-023-08222-3. PMID: 38114821. IF: 3.6. <u>https://pubmed.ncbi.nlm.nih.gov/38114821/</u>
- Gligorov J, Benderra MA, Barthere X, de Forceville L, Antoine EC, Cottu PH, Delaloge S, Pierga JY, Belkacemi Y, Houvenaegel G, Pujol P, Rivera S, Spielmann M, Penault-Llorca F, Namer M; et l'ensemble des experts des votes des RPC Saint-Paul 2022-2023. Recommandations francophones pour la pratique clinique concernant la prise en charge des cancers du sein de Saint-Paul-de-Vence 2022-2023. Bull Cancer. 2023 Nov;110(10S):10S1-10S43. doi: 10.1016/S0007-4551(23)00473-3. PMID: 38061827. IF: 1.31. <u>https://pubmed.ncbi.nlm.nih.gov/38114821/</u>
- <u>Aapro M</u>, Chaplin S, Cornes P, Howe S, Link H, Koptelova N, Mehl A, Di Palma M, Schroader BK, Terkola R. Cost-effectiveness of granulocyte colony-stimulating factors (G-CSFs) for the prevention of febrile neutropenia (FN) in patients with cancer. Support Care Cancer. 2023 Sep 20;31(10):581. doi: 10.1007/s00520-023-08043-4. PMID: 37728795; PMCID: PMC10511548. IF: 3.60. https://pubmed.ncbi.nlm.nih.gov/37728795/

#### Michael Montemurro (Clinique de Genolier)

- Schrag D, Shi Q, Weiser MR, Gollub MJ, Saltz LB, Musher BL, Goldberg J, Al Baghdadi T, Goodman KA, McWilliams RR, Farma JM, George TJ, Kennecke HF, Shergill A, <u>Montemurro M</u>, Nelson GD, Colgrove B, Gordon V, Venook AP, O'Reilly EM, Meyerhardt A, Dueck AC, Basch E, Chang GJ, Mamon HJ. Preoperative Treatment of Locally Advanced Rectal Cancer. N Engl J Med. 2023 Jul 27;389(4):322-334. doi: 10.1056/NEJMoa2303269. Epub 2023 Jun 4. PMID: 37272534; PMCID: PMC10775881. IF: 158.5. <u>https://pubmed.ncbi.nlm.nih.gov/37272534/</u>
- Palmerini E, Gambarotti M, Italiano A, Nathenson MJ, Ratan R, Dileo P, Provenzano S, Jones RL, DuBois SG, Martin-Broto J, de Alava E, Baldi GG, Grignani G, Ferraresi V, Brunello A, Paoluzzi L, Bertulli R, Hindi N, <u>Montemurro M</u>, Rothermundt C, Cocchi S, Salguero-Aranda C, Donati D, Martin JD, Abdelhamid Ahmed AH, Mazzocca A, Carretta E, Cesari M, Pierini M, Righi A, Sbaraglia M, Laginestra MA, Scotlandi K, Dei Tos AP, Ibrahim T, Stacchiotti S, Vincenzi B. A global collaboRAtive study of CIC-rearranged, BCOR:CCNB3-rearranged and other ultra-rare unclassified undifferentiated small round cell sarcomas (GRACefUI). Eur J Cancer. 2023 Apr;183:11-23. doi: 10.1016/j.ejca.2023.01.003. Epub 2023 Jan 18. PMID: 36791667. IF: 8.4. https://pubmed.ncbi.nlm.nih.gov/36791667/

### Antoine Leimgruber (Clinique de Genolier)

- Testart Dardel N, <u>Isenborghs E</u>, Valerio M, Michielin O, Schaefer N. Single Seminal Vesicle Metastasis From Dorsal Melanoma Detected by 18 F-FDG PET/CT and Confirmed by Biopsy. Clin Nucl Med. 2023 Mar 1;48(3):e151-e152. doi: 10.1097/ RLU.000000000004472. Epub 2022 Nov 11. PMID: 36354642. IF: 10.78. https://pubmed.ncbi.nlm.nih.gov/36354642/
- <u>Tabotta F</u>, Gnesin S, Dunet V, Ponti A, Digklia A, Boughdad S, Schaefer N, Prior JO, Villard N, Tsoumakidou G, Denys A, Duran R. 99mTc-macroaggregated albumin SPECT/CT predictive dosimetry and dose-response relationship in uveal melanoma liver metastases treated with first-line selective internal radiation therapy. Sci Rep. 2023 Aug 12;13(1):13118. doi: 10.1038/s41598-023-39994-7. PMID: 37573346; PMCID: PMC10423257. IF: 4.84. <u>https://pubmed.ncbi.nlm.nih.gov/37573346/</u>
- Pellenc Q, Benali K, Milleron O, Leimgruber A, Jondeau G, Rouzet F. Red Blood Cell Scintigraphy and the Controversy of Endotension After Aortic Aneurysm Endovascular Repair. Eur J Vasc Endovasc Surg. 2023 Oct 11:S1078-5884(23)00824-9. doi: 10.1016/j.ejvs.2023.10.012. Epub ahead of print. PMID: 37832910. IF: 5.32. <u>https://pubmed.ncbi.nlm.nih.gov/37832910/</u>
- Lobb RJ, Visan KS, Wu LY, Norris EL, Hastie ML, Everitt S, Yang IA, Bowman RV, Siva S, Larsen JE, Gorman JJ, MacManus M, <u>Leimgruber A</u>, Fong KM, Möller A. An epithelialto-mesenchymal transition induced extracellular vesicle prognostic signature in nonsmall cell lung cancer. Commun Biol. 2023 Jan 18;6(1):68. doi: 10.1038/s42003-022-04350-4. PMID: 36653467; PMCID: PMC9849257. IF: 6.54. <u>https://pubmed.ncbi.nlm.nih.gov/36653467/</u>

#### **RADIO-ONCOLOGY**

#### Clinique de Genolier; Clinique Générale-Beaulieu

- Conrad M, Dal Bello R, van Timmeren JE, Andratschke N, Wilke L, Guckenberger M, Tanadini-Lang S, Balermpas P. Effect of 0.35 T and 1.5 T magnetic fields on superficial dose in MR-guided radiotherapy of laryngeal cancer. Clin Transl Radiat Oncol. 2023 Apr 1;40:100624. doi: 10.1016/j.ctro.2023.100624. PMID: 37090848; PMCID: PMC10113768. IF: 4.73. <u>https://pubmed.ncbi.nlm.nih.gov/37090848/</u>
- Lorton O, Achard V, Koutsouvelis N, Jaccard M, Vanhoutte F, Dipasquale G, Ost P, Zilli T. Elective Nodal Irradiation for Oligorecurrent Nodal Prostate Cancer: Interobserver Variability in the PEACE V-STORM Randomized Phase 2 Trial. Adv Radiat Oncol. 2023 Jun 13;8(6):101290. doi: 10.1016/j.adro.2023.101290. PMID: 38047214; PMCID: PMC10692293. IF: 0.86. https://pubmed.ncbi.nlm.nih.gov/38047214/

#### RADIO-CHEMOTHERAPY

#### Jacques Bernier (Clinique de Genolier)

Limkin E, Blanchard P, Lacas B, Bourhis J, Parmar M, Licitra L, Le QT, Yom SS, Fortpied C, Langendijk J, Vermorken JB, <u>Bernier J</u>, Overgaard J, Harris J, Pignon JP, Auperin A; MACH-NC and MARCH collaborative groups. Season of radiotherapy and outcomes of head & neck cancer patients in the MACH-NC & MARCH meta-analyses. Radiother Oncol. 2023 Nov 11;190:110011. doi: 10.1016/j.radonc.2023.110011. PMID: 37956890. IF: 6.90. <u>https://pubmed.ncbi.nlm.nih.gov/37956890/</u>

#### OPHTHALMOLOGY

# Kaweh Mansouri, André Mermoud (Swiss Visio Network; Clinique de Montchoisi) XEN

 Torbey J, Paillard A, Rao HL, <u>Bravetti GE</u>, <u>Mermoud A</u>, <u>Mansouri K</u>. XEN 45 Gel Stent Implantation In Open Angle Glaucoma: 5-Year Results Of A Prospective Study. J Glaucoma. 2023 Sep 4. doi: 10.1097/IJG.000000000002302. Epub ahead of print. PMID: 37725786. IF: 2.29. <u>https://pubmed.ncbi.nlm.nih.gov/37725786/</u>

#### ARGOS

- Szurman P, Gillmann K, Seuthe AM, Dick HB, Hoffmann EM, <u>Mermoud A</u>, Mackert MJ, Weinreb RN, Rao HL, <u>Mansouri K</u>; EYEMATE-SC Study Group. EYEMATE-SC Trial: Twelve-Month Safety, Performance, and Accuracy of a Suprachoroidal Sensor for Telemetric Measurement of Intraocular Pressure. Ophthalmology. 2023 Mar;130(3): 304-312. doi: 10.1016/j.ophtha.2022.09.021. Epub 2022 Oct 3. PMID: 36202141. IF: 14.27. https://pubmed.ncbi.nlm.nih.gov/36202141/
- Szurman P, <u>Mansouri K</u>, Dick HB, <u>Mermoud A</u>, Hoffmann EM, Mackert M, Weinreb RN, Rao HL, Seuthe AM; EYEMATE-SC study group. Safety and performance of a suprachoroidal sensor for telemetric measurement of intraocular pressure in the EYEMATE-SC trial. Br J Ophthalmol. 2023 Apr;107(4):518-524. doi: 10.1136/bjophthalmol-2021-320023. Epub 2021 Nov 12. PMID: 34772665; PMCID: PMC10086291. IF: 5.90. https://pubmed.ncbi.nlm.nih.gov/34772665/
- Mansouri K, Gillmann K, Rao HL, Szurman P, Weinreb RN; ARGOS -2 Study Group. Measurement of intraocular temperature in glaucoma: week-day and seasonal fluctuations. Br J Ophthalmol. 2023 Jul;107(7):941-945. doi: 10.1136/bjophthalmol-2021-320495. Epub 2022 Apr 20. PMID: 35443998. IF: 5.90. https://pubmed.ncbi.nlm.nih.gov/35443998/
- Van den Bosch JJON, Pennisi V, <u>Mansouri K</u>, Weinreb RN, Thieme H, Hoffmann MB, Choritz L. Effect of eyelid muscle action and rubbing on telemetrically obtained intraocular pressure in patients with glaucoma with an IOP sensor implant. Br J Ophthalmol. 2023 Oct;107(10):1425-1431. doi: 10.1136/bjophthalmol-2021-320508. Epub 2022 Jun 14. PMID: 35701079; PMCID: PMC10579178. IF: 14.27. https://pubmed.ncbi.nlm.nih.gov/35701079/

MINIJECT

 Dick HB, Mackert MJ, Ahmed IIK, Denis P, Hirneiß C, Flowers BE, Singh IP, <u>Mansouri K</u>, M Fea A. Two-Year Performance And Safety Results Of The MINIject Supraciliary Implant In Patients With Primary Open-Angle Glaucoma. Am J Ophthalmol. 2023 Dec 16:S0002-9394(23)00517-2. doi: 10.1016/j.ajo.2023.12.006. Epub ahead of print. PMID: 38109951. IF: 5.48. <u>https://pubmed.ncbi.nlm.nih.gov/38109951/</u>

#### Others

 <u>Bravetti GE</u>, Gillmann K, Salinas L, Berdahl JP, Lazcano-Gomez GS, Williamson BK, Dorairaj SK, Seibold LK, Smith S, Aref AA, Darlington JK, Jimenez-Roman J, Mahootchi A, <u>Mansouri K</u>. Surgical outcomes of excisional goniotomy using the kahook dual blade in severe and refractory glaucoma: 12-month results. Eye (Lond). 2023 Jun;37(8):1608-1613. doi: 10.1038/s41433-022-02196-y. Epub 2022 Aug 9. PMID: 35945340; PMCID: PMC10220026. IF: 4.45. <u>https://pubmed.ncbi.nlm.nih.gov/35945340/</u>

- Chan PPM, Larson MD, Dickerson JE Jr, Mercieca K, Koh VTC, Lim R, Leung EHY, Samuelson TW, Larsen CL, Harvey A, Töteberg-Harms M, Meier-Gibbons F, Shu-Wen Chan N, Sy JB, <u>Mansouri K</u>, Zhang X, Lam DSC. Minimally Invasive Glaucoma Surgery: Latest Developments and Future Challenges. Asia Pac J Ophthalmol (Phila). 2023 Nov-Dec 01;12(6):537-564. doi: 10.1097/APO.000000000000646. Epub 2023 Nov 27. PMID: 38079242. IF: 2.9. <u>https://pubmed.ncbi.nlm.nih.gov/38079242/</u>
- Calci C, Castro DG, Schuetz YP, <u>Mermoud A</u>, <u>Ambresin A</u>. Rapidly Progressive Visual Field Deterioration in a Glaucomatous Patient Treated with Several Anti-VEGF Injections for Neovascular AMD: A Case Report. Klin Monbl Augenheilkd. 2023 Apr;240(4):478-480. English. doi: 10.1055/a-2004-5664. Epub 2023 Apr 25. PMID: 37164425. IF: 0.80. <u>https://pubmed.ncbi.nlm.nih.gov/37164425/</u>
- <u>Mansouri K</u>, Rostaminasab G, Ahmadi Jouybari T, Bagheri M. The use of orthokine therapy for the treatment of post refractive surgery corneal ulcer, a case report. Int Immunopharmacol. 2023 Jul;120:110273. doi: 10.1016/j.intimp.2023.110273. Epub 2023 May 14. PMID: 37192554. IF: 5.60. <u>https://pubmed.ncbi.nlm.nih.gov/37192554/</u>

### Textbook

 Gillmann K and <u>Mansouri K</u>. Science of Glaucoma Management: From Translational Research to Next-Generation Clinical Practice. San Diego: Elsevier Science & Technology, 1st Edition, May 18, 2023; Paperback ISBN: 9780323884426, eBook ISBN: 9780323884433.

#### Aude Ambresin, (Swiss Visio Retina Research Center)

- Tsiropoulos GN, Vallée R, Calci C, Gallo Castro D, <u>Ambresin A</u>. Patient Perspective on the Monitoring of Their Wet Age-Related Macular Degeneration during Coronavirus Disease 2019: A Retrospective Study. Medicina (Kaunas). 2023 Mar 2;59(3):490. doi: 10.3390/medicina59030490. PMID: 36984491; PMCID: PMC10053385.IF: 2.94. https://pubmed.ncbi.nlm.nih.gov/36984491/
- Calci C, Castro DG, Schuetz YP, Mermoud A, <u>Ambresin A</u>. Rapidly Progressive Visual Field Deterioration in a Glaucomatous Patient Treated with Several Anti-VEGF Injections for Neovascular AMD: A Case Report. Klin Monbl Augenheilkd. 2023 Apr;240(4):478-480. English. doi: 10.1055/a-2004-5664. Epub 2023 Apr 25. PMID: 37164425. IF: 0.8. <u>https://pubmed.ncbi.nlm.nih.gov/37164425/</u>
- El Karmy B, Gallo Castro D, <u>Ambresin A</u>, Preventive inflammation management with steroids before retreatment with anti-VEGF after severe inflammation due to brolucizumab, Klin Monatsbl Augenheilkd 2023; 240(4): 556-562. IF: 0.8. <u>https://pubmed.ncbi.nlm.nih.gov/37164395/</u>
- Pietzuch M, Mantel I, <u>Ambresin A</u>, Tappeiner C, Nagyova D, Donati G, Pfister IB, Schild C, Garweg JG. Intravitreal Dexamethasone as a Rescue for Anti-Vascular Endothelial Growth Factor Therapy in Neovascular Age-Related Macular Degeneration with Persistent Disease Activity and High Treatment Demand. J Ocul Pharmacol Ther. 2023 Dec 20. doi: 10.1089/jop.2023.0105. Epub ahead of print. PMID: 38117666. IF: 2.85. <a href="https://pubmed.ncbi.nlm.nih.gov/38117666/">https://pubmed.ncbi.nlm.nih.gov/38117666/</a>

# ORTHOPEDIC SURGERY

# Victor Valderrabano (Swiss Ortho Center, Schmerzklinik Basel)

- Santini S, Marinozzi A, Herrera-Pérez M, Tejero S, Wiewiorski M, de Cesar Netto C, Godoy-Santos AL, <u>Valderrabano V</u>. The Classic Three-Month Post-Operative Adaptation Phase in Foot and Ankle Surgery-An Expert Perspective. J Clin Med. 2023 Sep 26;12(19):6217. doi: 10.3390/jcm12196217. IF: 4.96.
- https://pubmed.ncbi.nlm.nih.gov/37834861/
- de Cesar Netto C, <u>Valderrabano V</u>, Mansur NSB. Multidirectional Chronic Ankle Instability: What Is It? Foot Ankle Clin. 2023 Jun;28(2):405-426. doi: 10.1016/j.fcl.2023.01.012. Epub 2023 Mar 10. PMID: 37137631. IF: 1.50. <u>https://pubmed.ncbi.nlm.nih.gov/37137631/</u>
- Pflüger P, <u>Valderrabano V</u>. Sprain of the Medial Ankle Ligament Complex. Foot Ankle Clin. 2023 Jun;28(2):355-367. doi: 10.1016/j.fcl.2023.01.009. Epub 2023 Mar 27. PMID: 37137629. IF: 1.50. <u>https://pubmed.ncbi.nlm.nih.gov/37137629/</u>
- Ammann E, Meier RL, Rutz E, Studer K, <u>Valderrabano V</u>, Camathias C. Elevated hip adduction angles and abduction moments in the gait of adolescents with recurrent patellar dislocation. Arch Orthop Trauma Surg. 2023 Jul;143(7):4031-4041. doi: 10.1007/ s00402-022-04703-y. Epub 2022 Nov 26. PMID: 36435929. IF: 2.44. <u>https://pubmed.ncbi.nlm.nih.gov/36435929/</u>
- Santini S, Alharbi W, Teoh KH, Herrera-Perez M, <u>Valderrabano V</u>. Hybrid-Total Ankle Arthroplasty (H-TAA) for Failed Talar Component in Mobile-Bearing Total Ankle Arthroplasty. J Clin Med. 2023 Feb 22;12(5):1764. doi: 10.3390/jcm12051764. PMID: 36902551; PMCID: PMC10003300. IF: 4.96. <u>https://pubmed.ncbi.nlm.nih.gov/36902551/</u>
- Meisterhans M, <u>Valderrabano V</u>, Wiewiorski M. Medial oblique malleolar osteotomy for approach of medial osteochondral lesion of the talus. Arch Orthop Trauma Surg. 2023 Jul;143(7):3767-3778. doi: 10.1007/s00402-022-04598-9. Epub 2022 Sep 5. PMID: 36063209. IF: 1.78. <u>https://pubmed.ncbi.nlm.nih.gov/36063209/</u>

# Clinica Ars Medica

 Giesen T, Costa F, Fritsche E. Complex reconstruction of the clavicle with a prefabricated medial femur condyle chimeric flap including a superficial circumflex iliac artery perforator flap: A case report. Microsurgery. 2023 Sep 5. doi: 10.1002/micr.31108. Epub ahead of print. PMID: 37668043. IF: 2.08.

https://pubmed.ncbi.nlm.nih.gov/37668043/

- Marchi F, Mollica C, Bonasia S, Robert T. Clipping and exclusion of a thoracic pial arteriovenous fistula with multiple shunting points: how I do it. Acta Neurochir (Wien). 2023 Apr;165(4):983-987. doi: 10.1007/s00701-022-05472-8. Epub 2023 Jan 16. PMID: 36645489.IF: 2.4. <u>https://pubmed.ncbi.nlm.nih.gov/36645489/</u>
- Mollica C, Bonasia S, Marchi F, Robert T. Spinal Pial Arteriovenous Fistulas: Angioarchitecture and Management. Contemporary Neurosurgery, May 2023. IF: 0.2. DOI: 10.1097/01.CNE.0000936048.37373.a4
- Bonasia S, Smajda S, Ciccio G, Bojanowski MW, Robert T. Proposed new classification for internal carotid artery segmental agenesis based on embryologic and angiographic correlation. Surg Radiol Anat. 2023 Apr;45(4):375-387. doi: 10.1007/s00276-023-03102-1. Epub 2023 Feb 14. PMID: 36786934. IF: 1.4. https://pubmed.ncbi.nlm.nih.gov/36786934/

#### Book publication

 Anatomy of cranial arteries, embryology and variants. Robert T, Bonasia S, Bojanowski MW, eds. Springer, October 2023. ISBN 9783031329135.

#### RADIOLOGY

#### Pierre Bize (Clinique de Genolier)

Egger C, Wiskott K, Vaucher P, Suppan L, Doenz F, <u>Bize P</u>, Grabherr S. Post-mortem changes of the vascular system-a thanatological study using multidetector computed tomography. Int J Legal Med. 2023 Jul;137(4):1109-1115. doi: 10.1007/s00414-023-02999-y. Epub 2023 Apr 26. Erratum in: Int J Legal Med. 2023 May 10;: PMID: 37099083; PMCID: PMC10247833. IF: 2.79. <u>https://pubmed.ncbi.nlm.nih.gov/37099083/</u>

#### **REGENERATIVE MEDICINE**

#### Sophie Menkes (Clinique Nescens)

<u>Menkes S</u>. 2023. Safety and aesthetic outcomes of using fillers with different cross-linking agents. A case report. Journal of Applied Cosmetology. 41, 2 (Aug. 2023), 120/125. IF: 0.18. https://doi.org/10.56609/jac.v41i2.297

#### SURGERY

#### Surgery: Gastro-intestinal tract

#### Pierre-Alain Clavien (Privatklinik Bethanien)

- Funk LM, Barr J, Johnston FM, Smith BK, Cooper Z, Pugh C, Dimick JB, <u>Clavien P-A</u>, Read TE, Wong SL. Annals of Surgery Open Access: Where is the Value, and What does the Future Hold? Ann Surg. 2023; 277: e249-e251.IF: 10.1. https://pubmed.ncbi.nlm.nih.gov/36218310/
- Di Benedetto F, Magistri P, Di Sandro S, Sposito C, Oberkofler C, Brandon E, Samstein B, Guidetti C, Papageorgiou A, Frassoni S, Bagnardi V, <u>Clavien P-A</u>, Citterio D, Kato T, Petrowsky H, Halazun KJ, Mazzaferro V; Robotic HPB Study Group. Safety and Efficacy of Robotic vs Open Liver Resection for Hepatocellular Carcinoma. JAMA Surg. 2023; 158: 46-54. IF: 16.68. <u>https://pubmed.ncbi.nlm.nih.gov/36416833/</u>
- Koerkamp BG, <u>Clavien P-A</u>, Polak WG. Surgical resection for intrahepatic cholangiocarcinoma – can we really improve survival by resecting more lymph nodes? J Hepatol. 2023; 78: 235-237. IF: 25.70. <u>https://pubmed.ncbi.nlm.nih.gov/36567229/</u>
- Schuler MJ, Becker D, Mueller M, Bautista Borrego L, Mancina L, Huwyler F, Binz J, Hagedorn C, Schär B, Gygax E, Weisskopf M, Sousa Da Silva RX, Antunes Crisóstomo JM, Dutkowski P, Rudolf von Rohr P, <u>Clavien P-A</u>, Tibbitt MW, Eshmuminov D, Hefti M. Observations and findings during the development of a subnormothermic/normothermic long-term ex vivo liver perfusion machine. Artif Organs. 2023; 47: 317-329. IF: 2.11. <u>https://pubmed.ncbi.nlm.nih.gov/36106378/</u>
- Birrer DL, Kachaylo E, Breuer E, Linecker M, Kron P, Ungethüm U, Hagedorn C, Steiner R, Kälin C, Borrego LB, Dufour JF, Foti M, Hornemann T, <u>Clavien P-A</u>, Humar B. Normalization of lipid oxidation defects arising from hypoxia early posthepatectomy prevents liver failure in mouse. Am J Transplant. 2023; 23: 190-201. IF: 8.8. https://pubmed.ncbi.nlm.nih.gov/36804129/

- Domenghino A, Staiger RD, Abbassi F, Serra-Burriel M, Leutwyler K, Aeby G, Turina M, Gutschow CA, <u>Clavien P-A</u>, Puhan MA. Delivering Safe Surgical Care While Simultaneously Caring for Patients With COVID-19; Assessment of Patient Selection, Volume and Outcomes in a Tertiary Care Hospital. Int J Public Health. 2023; 68: 1605640. IF: 5.05. <u>https://pubmed.ncbi.nlm.nih.gov/37051309/</u>
- Schlegel A, Mueller M, Muller X, Eden J, Panconesi R, von Felten S, Steigmiller K, Sousa Da Silva RX, de Rougemont O, Mabrut JY, Lesurtel M, Cerisuelo MC, Heaton ND, Allard MA, Adam R, Monbaliu D, Jochmans I, Haring MPD, Porte RJ, Parente A, Muiesan P, Kron P, Attia M, Kollmann D, Berlakovich G, Rogiers X, Petterson K, Kranich AL, Amberg S, Müllhaupt B, <u>Clavien P-A</u>, Dutkowski P. A multicenter randomizedcontrolled trial of hypothermic oxygenated perfusion (HOPE) for human liver grafts before transplantation. J Hepatol. 2023; 78: 783-793. IF: 25.7. https://pubmed.ncbi.nlm.nih.gov/36681160/
- Madadi-Sanjani O, Kuebler JF, Brendel J, Wiesner S, Mutanen A, Eaton S, Domenghino A, <u>Clavien P-A</u>, Ure BM. Implementation and validation of a novel instrument for the grading of unexpected events in paediatric surgery: Clavien-Madadi classification. Br J Surg. 2023; 110: 576-58. IF: 9.6. <u>https://pubmed.ncbi.nlm.nih.gov/36848201/</u>
- <u>Clavien P-A</u>, Ure BM, Madadi-Sanjani O. Discussing Complications after Surgery Consists of Multiple Dimensions. Eur J Pediatr Surg. 2023; 33: 103-104. IF: 2.55. <u>https://pubmed.ncbi.nlm.nih.gov/36931292/</u>
- Laurinavicius P, Müller PC, Ghafoor S, Jonas JP, Oberkofler CE, <u>Clavien P-A</u>, Petrowsky H. Right-sided ALPPS after preoperative emergency embolization of the right hepatic artery: case with a favorable anatomy. J Surg Case Rep. 2023; 2023: rjad180. IF: 0.50. report https://pubmed.ncbi.nlm.nih.gov/37064062/
  - Sun K, Bochicchio D, <u>Clavien P-A</u>, Dutkowski P, Humar B. Surgical Approach, Challenges, and Resolutions for Uterus Transplantation in Rats. J Vis Exp. 2023; (194). IF: 1.42. <u>https://pubmed.ncbi.nlm.nih.gov/37125791/</u>
  - Heeb LV, Taskoparan B, Katsoulas A, Beffinger M, <u>Clavien P-A</u>, Kobold S, Gupta A, Berg JV. HDR-based CRISPR/Cas9-mediated Knockout of PD-L1 in C57BL/6 Mice.
  - Bio Protoc. 2023; 13: e4724. IF: 0.70. <u>https://pubmed.ncbi.nlm.nih.gov/37497456/</u>
  - Balci D, Nadalin S, Mehrabi A, Alikhanov R, Fernandes ESM, Di Benedetto F, Hernandez-Alejandro R, Björnsson B, Efanov M, Capobianco I, <u>Clavien P-A</u>, Kirimker EO, Petrowsky H. Revival of associating liver partition and portal vein ligation for staged hepatectomy for perihilar cholangiocarcinoma: An international multicenter study with promising outcomes. Surgery. 2023; 173: 1398-1404. IF: 2.67. https://pubmed.ncbi.nlm.nih.gov/36959071/
  - Horisberger K, Rössler F, Oberkofler CE, Raptis D, Petrowsky H, <u>Clavien P-A</u>. The value of intraoperative dynamic liver function test ICG in predicting postoperative complications in patients undergoing staged hepatectomy: a pilot study. Langenbecks Arch Surg. 2023; 408: 264. IF: 2.45. <u>https://pubmed.ncbi.nlm.nih.gov/37403000/</u>

- Müller PC, Breuer E, Nickel F, Zani S Jr, Kauffmann E, De Franco L, Tschuor C, Krohn PS, Burgdorf SK, Jonas JP, Oberkofler CE, Petrowsky H, Saint-Marc O, Seelen L, Molenaar IQ, Wellner U, Keck T, Coratti A, van Dam JL, de Wilde R, Koerkamp BG, Valle V, Giulianotti P, Ghabi E, Moskal D, Lavu H, Vrochides D, Martinie J, Yeo C, Sánchez-Velázquez P, Ielpo B, Ajay PS, Shah MM, Kooby DA, Gao S, Hao J, He J, Boggi U,Hackert T, Allen P, Borel-Rinkes IHM, <u>Clavien P-A</u>. Robotic Distal Pancreatectomy: A Novel Standard of Care? Benchmark Values for Surgical Outcomes From 16 International Expert Centers. Ann Surg. 2023; 278: 253-259. IF: 13.78. <u>https://pubmed.ncbi.nlm.nih.gov/35861061/</u>
- Guo Z, Zhao Q, Jia Z, Huang C, Wang D, Ju W, Zhang J, Yang L, Huang S, Chen M, Zhu X, Hu A, Ma Y, Wu L, Chen Y, Han M, Tang Y, Wang G, Wang L, Li L, Xiong W, Zhang Z, Shen Y, Tang Z, Zhu C, Chen X, Hu X, Guo Y, Chen H, Ma Y, Zhang T, Huang S, Zeng P, Lai S, Wang T, Chen Z, Gong J, Yu J, Sun C, Li C, Tan H, Liu Y, Dong Y, Sun C, Liao B, Ren J, Zhou Z, Andrea S, Björn N, Cai C, Gong F, Rong J, Huang W, Guan X, <u>Clavien P-A</u>, Stefan TG, Huang J, He X. A randomized-controlled trial of ischemia-free liver transplantation for end-stage liver disease. J Hepatol. 2023; 79: 394-402. IF: 25.7. <u>https://pubmed.ncbi.nlm.nih.gov/37086919/</u>
- Huwyler F, Eden J, Binz J, Cunningham L, Sousa Da Silva RX, <u>Clavien P-A</u>, Dutkowski P, Tibbitt MW, Hefti M. A Spectrofluorometric Method for Real-Time Graft Assessment and Patient Monitoring. Adv Sci (Weinh). 2023; 10: e2301537. IF: 17.52. <u>https://pubmed.ncbi.nlm.nih.gov/37265001/</u>
- Kambakamba P, Schneider MA, Linecker M, Kirimker EO, Moeckli B, Graf R, Reiner CS, Nguyen-Kim TDL, Kologlu M, Karayalcin K, <u>Clavien P-A</u>, Balci D, Petrowsky H. Early Postoperative Serum Phosphate Drop Predicts Sufficient Hypertrophy After Liver Surgery. Ann Surg. 2023; 278: 763-77. IF: 13.78. https://pubmed.ncbi.nlm.nih.gov/37465990/
- Hakeem AR, Mathew JS, Aunés CV, Mazzola A, Alconchel F, Yoon YI, Testa G, Selzner N, Sarin SK, Lee KW, Soin A, Pomposelli J, Menon K, Goyal N, Kota V, Abu-Gazala S, Rodriguez-Davalos M, Rajalingam R, Kapoor D, Durand F, Kamath P, Jothimani D, Sudhindran S, Vij V, Yoshizumi T, Egawa H, Lerut J, Broering D, Berenguer M, Cattral M, <u>Clavien P-A</u>, Chen CL, Shah S, Zhu ZJ, Ascher N, Bhangui P, Rammohan A, Emond J, Rela M. Preventing Small-for-size Syndrome in Living Donor Liver Transplantation: Guidelines From the ILTS-iLDLT-LTSI Consensus Conference. Transplantation. 2023; 107: 2203-2215. IF: 6.2. <u>https://pubmed.ncbi.nlm.nih.gov/37635285/</u>
- Chadha R, Sakai T, Rajakumar A, Shingina A, Yoon U, Patel D, Spiro M, Bhangui P, Sun LY, Humar A, Bezinover D, Findlay J, Saigal S, Singh S, Yi NJ, Rodriguez-Davalos M, Kumar L, Kumaran V, Agarwal S, Berlakovich G, Egawa H, Lerut J, Clemens Broering D, Berenguer M, Cattral M, <u>Clavien P-A</u>, Chen CL, Shah S, Zhu ZJ, Ascher N, Bhangui P, Rammohan A, Emond J, Rela M. Anesthesia and Critical Care for the Prediction and Prevention for Small-for-size Syndrome: Guidelines from the ILTS-iLDLT-LTSI Consensus Conference. Transplantation. 2023; 107: 2216-2225. IF: 6.2. https://pubmed.ncbi.nlm.nih.gov/37749811/

- Kow AWC, Liu J, Patel MS, De Martin E, Reddy MS, Soejima Y, Syn N, Watt K, Xia Q, Saraf N, Kamel R, Nasralla D, McKenna G, Srinvasan P, Elsabbagh AM, Pamecha V, Palaniappan K, Mas V, Tokat Y, Asthana S, Cherukuru R, Egawa H, Lerut J, Broering D, Berenguer M, Cattral M, <u>Clavien P-A</u>, Chen CL, Shah S, Zhu ZJ, Emond J, Ascher N, Rammohan A, Bhangui P, Rela M, Kim DS, Ikegami T; ILTS-iLDLT-LTSI SFSS Working Group. Post Living Donor Liver Transplantation Small-for-size Syndrome: Definitions, Timelines, Biochemical, and Clinical Factors for Diagnosis: Guidelines From the ILTS-iLDLT-LTSI Consensus Conference. Transplantation. 2023; 107: 2226-2237. IF: 6.2. <a href="https://pubmed.ncbi.nlm.nih.gov/37749812/">https://pubmed.ncbi.nlm.nih.gov/37749812/</a>
- Kirchner VA, Shankar S, Victor DW 3<sup>rd</sup>, Tanaka T, Goldaracena N, Troisi RI, Olthoff KM, Kim JM, Pomfret EA, Heaton N, Polak WG, Shukla A, Mohanka R, Balci D, Ghobrial M, Gupta S, Maluf D, Fung JJ, Eguchi S, Roberts J, Eghtesad B, Selzner M, Prasad R, Kasahara M, Egawa H, Lerut J, Broering D, Berenguer M, Cattral MS, <u>Clavien P-A</u>, Chen CL, Shah SR, Zhu ZJ, Ascher N, Ikegami T, Bhangui P, Rammohan A, Emond JC, Rela M. Management of Established Small-for-size Syndrome in Post Living Donor Liver Transplantation: Medical, Radiological, and Surgical Interventions: Guidelines From the ILTS-iLDLT-LTSI Consensus Conference. Transplantation. 2023; 107: 2238-2246. IF: 6.2. https://pubmed.ncbi.nlm.nih.gov/37749813/
- Sousa Da Silva RX, Breuer E, Shankar S, Kawakatsu S, Hołówko W, Santos Coelho J, Jeddou H, Sugiura T, Ghallab M, Da Silva D, Watanabe G, Botea F, Sakai N, Addeo P, Tzedakis S, Bartsch F, Balcer K, Lim C, Werey F, Lopez-Lopez V, Peralta Montero L, Sanchez Claria R, Leiting J, Vachharajani N, Hopping E, Torres OJM, Hirano S, Andel D, Hagendoorn J, Psica A, Ravaioli M, Ahn KS, Reese T, Montes LA, Gunasekaran G, Alcázar C, Lim JH, Haroon M, Lu Q, Castaldi A, Orimo T, Moeckli B, Abadía T, Ruffolo L, Dib Hasan J, Ratti F, Kauffmann EF, de Wilde RF, Polak WG, Boggi U, Aldrighetti L, McCormack L, Hernandez-Alejandro R, Serrablo A, Toso C, Taketomi A, Gugenheim J, Dong J, Hanif F, Park JS, Ramia JM, Schwartz M, Ramisch D, De Oliveira ML, Oldhafer KJ, Kang KJ, Cescon M, Lodge P, Rinkes IHMB, Noji T, Thomson JE, Goh SK, Chapman WC, Cleary SP, Pekolj J, Regimbeau JM, Scatton O, Truant S, Lang H, Fuks D, Bachellier P, Ohtsuka M, Popescu I, Hasegawa K, Lesurtel M, Adam R, Cherqui D, Uesaka K, Boudjema K, Pinto-Margues H, Grat M, Petrowsky H, Ebata T, Prachalias A, Robles-Campos R, Clavien P-A. Novel Benchmark Values for Open Major Anatomic Liver Resection in Non-cirrhotic Patients: A Multicentric Study of 44 International Expert Centers. Ann Surg. 2023; 278: 748-755. IF: 13.78. https://pubmed.ncbi.nlm.nih.gov/37465950/
  - Li Z, Rammohan A, Gunasekaran V, Hong S, Chen IC, Kim J, Hervera Marquez KA, Hsu SC, Kirimker EO, Akamatsu N, Shaked O, Finotti M, Yeow M, Genedy L, Dutkowski P, Nadalin S, Boehnert MU, Polak WG, Bonney GK, Mathur A, Samstein B, Emond JC, Testa G, Olthoff KM, Rosen CB, Heimbach JK, Taner T, Wong TC, Lo CM, Hasegawa K, Balci D, Cattral M, Sapisochin G, Selzner N, Bin Jeng L, Broering D, Joh JW, Chen CL, Suk KS, Rela M, <u>Clavien P-A</u>. Novel Benchmark for Adult-to-Adult Living-donor Liver Transplantation: Integrating Eastern and Western Experiences. Ann Surg. 2023; 278: 798-806. IF: 13.78. <u>https://pubmed.ncbi.nlm.nih.gov/37477016/</u>

- Sousa Da Silva RX, Bautista Borrego L, Lenggenhager D, Huwyler F, Binz J, Mancina L, Breuer E, Wernlé K, Hefti M, Mueller M, Cunningham L, De Oliveira ML, Petrowsky H, Weber A, Dutkowski P, Hoffmann W, Gupta A, Tibbitt MW, Humar B, Clavien P-A. Defatting of Human Livers During Long-Term e x situ Normothermic Perfusion: Novel Strategy to Rescue Discarded Organs for Transplantation. Ann Surg. 2023; 278: 669-675. IF: 13.78. https://pubmed.ncbi.nlm.nih.gov/37497663/
- Chiche L, Yang HK, Abbassi F, Robles-Campos R, Stain SC, Ko CY, Neumayer LA, Pawlik TM, Barkun JS, Clavien P-A. Quality and Outcome Assessment for Surgery. Ann Surg. 2023; 278: 647-654. IF: 13.78. <u>https://pubmed.ncbi.nlm.nih.gov/37555327/</u>
- Eshmuminov D, Studer DJ, Lopez Lopez V, Schneider MA, Lerut J, Lo M, Sher L, Musholt TJ, Lozan O, Bouzakri N, Sposito C, Miceli R, Barat S, Morris D, Oehler H, Schreckenbach T, Husen P, Rosen CB, Gores GJ, Masui T, Cheung TT, Kim-Fuchs C, Perren A, Dutkowski P, Petrowsky H, Thiis- Evensen E, Line PD, Grat M, Partelli S, Falconi M, Tanno L, Robles-Campos R, Mazzaferro V, Clavien P-A, Lehmann K. Controversy Over Liver Transplantation or Resection for Neuroendocrine Liver Metastasis: Tumor Biology Cuts the Deal. Ann Surg. 2023. [Epub ahead of print] PMID: 35975918. IF: 13.78. https://pubmed.ncbi.nlm.nih.gov/35975918/
- Lopez-Lopez V, Linecker M, Caballero-Llanes A, Reese T, Oldhafer KJ, Hernandez-Alejandro R, Tun-Abraham M, Li J, Fard-Aghaie M, Petrowsky H, Brusadin R, Lopez-Conesa A, Ratti F, Aldrighetti L, Ramouz A, Mehrabi A, Autran Machado M, Ardiles V, De Santibañes E, Marichez A, Adam R, Truant S, Pruvot FR, Olthof P, Van Gulick T, Montalti R, Troisi RI, Kron P, Lodge P, Kambakamba P, Hoti E, Martinez-Caceres C, de la Peña-Moral J, Clavien P-A, Robles-Campos R. Liver Histology Predicts Liver Regeneration and Outcome in ALPPS: Novel Findings from A Multicenter Study. Ann Surg. 2023. [Epub ahead of print] PMID: 37487004. IF: 13.78. https://pubmed.ncbi.nlm.nih.gov/37487004/
- McCarron FN, Yoshino O, Müller PC, Wang H, Wang Y, Ricker A, Mantha R, Driedger M, Beckman M, Clavien P-A, Vrochides D, Martinie JB. Expanding the utility of robotics for pancreaticoduodenectomy: a 10-year review and comparison to international benchmarks in pancreatic surgery. Surg Endosc. 2023. [Epub ahead of print] PMID: 37749202. IF: 3.5. https://pubmed.ncbi.nlm.nih.gov/37749202/
- Giudicelli G, Gero D, Romulo L, Chirumamilla V, Iranmanesh P, Owen CK, Bauerle W, Garcia A, Lucas L, Mehdorn AS, Pandey D, Almuttawa A, Cabral F, Tiwari A, Lambert V, Pascotto B, De Meyere C, Yahyaoui M, Haist T, Scheffel O, Robert M, Nuytens F, Azagra S, Kow L, Prasad A, Vaz C, Vix M, Bindal V, Beckmann JH, Soussi D, Vilallonga R, El Chaar M, Wilson EB, Ahmad A, Teixeira A, Hagen ME, Toso C, Clavien P-A, Puhan M, Bueter M, Jung MK. Global benchmarks in primary robotic bariatric surgery redefine quality standards for Roux-en-Y gastric bypass and sleeve gastrectomy. Br J Surg. 2023. [Epub ahead of print] PMID: 37981863P.IF: 9.6.

https://pubmed.ncbi.nlm.nih.gov/37981863/

#### **Reviews and Meta-Analyses**

- Joliat GR, Kobayashi K, Hasegawa K, Thomson JE, Padbury R, Scott M, Brustia R, Scatton O, Tran Cao HS, Vauthey JN, Dincler S, Clavien P-A, Wigmore SJ, Demartines N, Melloul E. Guidelines for Perioperative Care for Liver Surgery: Enhanced Recovery After Surgery (ERAS) Society Recommendations 2022. World J Surg. 2023; 47: 11-34. IF: 2.6. https://pubmed.ncbi.nlm.nih.gov/36310325/
- Domenghino A, Walbert C, Birrer DL, Puhan MA, <u>Clavien P-A</u>. Outcome4Medicineconsensus group. Consensus recommendations on how to assess the quality of surgical interventions. Nat Med. 2023; 29: 811-822. IF: 87.24. https://pubmed.ncbi.nlm.nih.gov/37069361/
- Eshmuminov D, <u>Clavien P-A</u>. Long-term dynamic ex vivo organ preservation. Nat Rev Gastroenterol Hepatol. 2023; 20: 267-268. IF: 73.08. https://pubmed.ncbi.nlm.nih.gov/36564518/
- Soin A, Lesurtel M, Bhangui P, Cocchi L, Bouattour M, <u>Clavien P-A</u>. Are patients with hepatocellular carcinoma and portal vein tumour thrombosis candidates for liver transplantation? J Hepatol. 2023; 78: 1124-1129. IF: 25.7. https://pubmed.ncbi.nlm.nih.gov/37208099/
- Eshmuminov D, Aminjonov B, Palm RF, Malleo G, Schmocker RK, Abdallah R, Yoo C, Shaib WL, Schneider MA, Rangelova E, Choi YJ, Kim H, Rose JB, Patel S, Wilson GC, Maloney S, Timmermann L, Sahora K, Rössler F, Lopez-Lopez V, Boyer E, Maggino L, Malinka T, Park JY, Katz MHG, Prakash L, Ahmad SA, Helton S, Jang JY, Hoffe SE, Salvia R, Taieb J, He J, <u>Clavien P-A</u>, Held U, Lehmann K. FOLFIRINOX or Gemcitabine-based Chemotherapy for Borderline Resectable and Locally Advanced Pancreatic Cancer: AMulti-institutional, Patient-Level, Meta-analysis and Systematic Review. Ann Surg Oncol. 2023; 30: 4417-4428. IF: 4.33.

https://pubmed.ncbi.nlm.nih.gov/37020094/

- Eshmuminov D, Aminjonov B, Palm RF, Malleo G, Schmocker RK, Abdallah R, Yoo C, Shaib WL, Schneider MA, Rangelova E, Choi YJ, Kim H, Rose JB, Patel S, Wilson GC, Maloney S, Timmermann L, Sahora K, Rössler F, Lopez-Lopez V, Boyer E, Maggino L, Malinka T, Park JY, Katz MHG, Prakash L, Ahmad SA, Helton S, Jang JY, Hoffe SE, Salvia R, Taieb J, He J, <u>Clavien P-A</u>, Held U, Lehmann K. ASO Visual Abstract: FOLF-IRINOX or Gemcitabine Based Chemotherapy for Borderline Resectable and Locally Advanced Pancreatic Cancer: A Multi-Institutional, Patient-Level Meta-Analysis and Systematic Review. Ann Surg Oncol. 2023; 30: 4431-4432. IF: 4.33. https://pubmed.ncbi.nlm.nih.gov/37067744/
- Abbassi F, Walbert C, Kehlet H, Grocott MPW, Puhan MA, <u>Clavien P-A</u>. Perioperative outcome assessment from the perspectives of different stakeholders: need for reconsideration? Br J Anaesth. 2023; 131: 969-971. IF: 4.15. https://pubmed.ncbi.nlm.nih.gov/37879999/

# Editorials and Letters to the Editor

- Abou Khouzam R, Lehn JM, Mayr H, <u>Clavien P-A</u>, Wallace MB, Ducreux M, Limani P, Chouaib S. Hypoxia, a Targetable Culprit to Counter Pancreatic Cancer Resistance to Therapy. Cancers (Basel). 2023; 15: 1235. IF: 6.57. <u>https://pubmed.ncbi.nlm.nih.gov/36831579/</u>
- Müller PC, Borel Rinkes IHM, <u>Clavien P-A</u>. Response to Letter to the Editor on Robotic Distal Pancreatectomy, a Novel Standard of Care? Benchmark Values for Surgical Outcomes From 16 International Expert Centers. Ann Surg Open. 2023; 4: e239. IF: 1.7. <u>https://pubmed.ncbi.nlm.nih.gov/37600886/</u>
- Stahel PF, Weckbach S, Ziran N, Smith WR, Moore EE, Pape HC, Clavien P-A.
- Patient Safety in Surgery announcing the journal's first impact factor (3.7). Patient Saf Surg. 2023; 17:22. IF: 3.7. <u>https://pubmed.ncbi.nlm.nih.gov/37644592/</u>

#### Textbook Editor

Atlas of Upper Gastrointestinal and Hepato-Pancreato-Biliary Surgery. Springer Verlag GmbH & Co.KG, Heidelberg, <u>Clavien P-A</u>, Sarr MG & Fong Y., Editors (80 chapters)

- 1<sup>st</sup> edition 2007 (translated in Russian)
- 2<sup>nd</sup> edition 2016 (translated in Russian and Chinese)
- 3<sup>rd</sup> edition 2023 (in preparation)

#### Christoph Andreas Maurer (Privatklinik Obach)

 Ruppert R, Junginger T, Kube R, Strassburg J, Lewin A, Baral J, <u>Maurer CA</u>, Sauer J, Lauscher J, Winde G, Thomasmeyer R, Stelzner S, Bambauer C, Scheunemann S, Faedrich A, Wollschlaeger D, Merkel S. Risk-Adapted Neoadjuvant Chemoradiotherapy in Rectal Cancer: Final Report of the OCUM Study. J Clin Oncol. 2023 Aug 20;41(24):4025-4034. doi: 10.1200/JCO.22.02166. Epub 2023 Jun 19. PMID: 37335957. IF: 50.73. https://pubmed.ncbi.nlm.nih.gov/37335957/

#### Surgery: ORL (Ear Nose Throat)

#### Albert Mudry (Clinique de Montchoisi)

- <u>Mudry A</u>, Laccourreye O. 2023: Total laryngectomy's 150th anniversary! Eur Ann Otorhinolaryngol Head Neck Dis. 2023 Jan;140(1):1. doi: 10.1016/j.anorl.2022.10.006. Epub 2022 Nov 18. PMID: 36404207. IF: 2.66. https://pubmed.ncbi.nlm.nih.gov/36404207/
- <u>Mudry A</u>, Righini CA. Friedrich Trendelenburg's tracheal tampon-cannula. Eur Ann Otorhinolaryngol Head Neck Dis. 2023 May;140(3):135-138. doi: 10.1016/j. anorl.2022.10.005. Epub 2022 Nov 30. PMID: 36463094. IF: 2.66. <u>https://pubmed.ncbi.nlm.nih.gov/36463094/</u>
- Laccourreye O, Holsinger FC, Mudry A. A "royal" total laryngectomy that never was. Eur Ann Otorhinolaryngol Head Neck Dis. 2023 Mar 30:S1879-7296(23)00044-3. doi: 10.1016/j.anorl.2023.03.003. Epub ahead of print. PMID: 37003898. IF: 2.66. <u>https://pubmed.ncbi.nlm.nih.gov/37003898/</u>
- Chern A, <u>Mudry A</u>, Lustig LR. Bell's Palsy and Its Semantic Change over Time. Otol Neurotol. 2023 Jan 1;44(1):90-95. doi: 10.1097/MAO.000000000003742. Epub 2022 Nov 4. PMID: 36344494. IF: 2.10. <u>https://pubmed.ncbi.nlm.nih.gov/36344494/</u>
- <u>Mudry A</u>. Sex and the nose: What's it all about, ChatGPT? Eur Ann Otorhinolaryngol Head Neck Dis. 2023 Apr 20:S1879-7296(23)00049-2. doi: 10.1016/j.anorl.2023.03.008. Epub ahead of print. PMID: 37087366. IF: 2.66. <u>https://pubmed.ncbi.nlm.nih.gov/37087366/</u>

 Ben-Shlomo N, <u>Mudry A</u>, Naples J, Walsh J, Smith TR, Laws ER, Corrales CE. Hajek and Hirsch: Otolaryngology Pioneers of Endonasal Transsphenoidal Pituitary Surgery. Laryngoscope. 2023 Apr;133(4):807-813. doi: 10.1002/lary.30496. Epub 2022 Nov 24. PMID: 36420787; PMCID: PMC10023270. IF: 2.97.

https://pubmed.ncbi.nlm.nih.gov/36420787/

- Laccourreye O, Garcia D, Guiquerro S, <u>Mudry A</u>. 1885: First total laryngectomy and artificial larynx in France. Eur Ann Otorhinolaryngol Head Neck Dis. 2023 Feb 27:S1879-7296(23)00027-3. doi: 10.1016/j.anorl.2023.02.005. Epub ahead of print. PMID: 36858931. IF: 2.66. <u>https://pubmed.ncbi.nlm.nih.gov/36858931/</u>
- Laccourreye O, Garcia D, <u>Mudry A</u>. Total laryngectomy for laryngeal cancer 150 years after its first description: A boon more than a calamity: A STROBE analysis. Eur Ann Otorhinolaryngol Head Neck Dis. 2023 Jan;140(1):25-29. doi: 10.1016/j.anorl.2022.09.001. Epub 2022 Oct 6. PMID: 36210325. IF: 2.66. https://pubmed.ncbi.nlm.nih.gov/36210325/
- Mudry A, Vergez S. Carl Gussenbauer and the first artificial larynx after total laryngectomy. Eur Ann Otorhinolaryngol Head Neck Dis. 2023 Mar;140(2):89-91. doi: 10.1016/j.anorl.2022.10.004. Epub 2022 Nov 18. PMID: 36404206. IF: 2.66. https://pubmed.ncbi.nlm.nih.gov/36404206/
- <u>Mudry A</u>, Laccourreye O. 150 years ago: First complete removal of the larynx by Theodor Billroth. Eur Ann Otorhinolaryngol Head Neck Dis. 2023 Jan;140(1):49-52. doi: 10.1016/j.anorl.2022.10.001. Epub 2022 Nov 1. PMID: 36333211. IF: 2.66. <u>https://pubmed.ncbi.nlm.nih.gov/36333211/</u>
- Sokiranski R, Faltings D, Sokiranski S, Pirsig W, <u>Mudry A</u>. Probable fatal mastoiditis by the around 2300 year old Heidelberg's Egyptian mummy Djed-Hor. Eur Ann Otorhinolaryngol Head Neck Dis. 2023 Mar 29:S1879-7296(23)00039-X. doi: 10.1016/j.anorl.2023.02.006. Epub ahead of print. PMID: 37002005. IF: 2.66. https://pubmed.ncbi.nlm.nih.gov/37002005/
- Flohr S, Kierdorf U, Kierdorf H, <u>Mudry A</u>. Is the promontory a promising site to diagnose otitis media in paleopathology? A search for evidence. Int J Paleopathol 2023;43:106-111. IF: 1.25. <u>https://pubmed.ncbi.nlm.nih.gov/37918134/</u>

# Surgery: plastic and reconstructive surgery, lymphatic surgery, microsurgery and super microsurgery

# Mario Scaglioni (Klinik Pyramide am See)

- Meroni M, <u>Scaglioni MF</u>. Reply to: Re: Revisiting the pedicled circumflex scapular artery (pCSA) perforator flap: From simple to complex loco-regional reconstructions. J Plast Reconstr Aesthet Surg. 2023 Oct 17:S1748-6815(23)00617-4. doi: 10.1016/j. bjps.2023.10.070. PMID: 37919168. Online ahead of print. IF: 3.02. No abstract available. <u>https://pubmed.ncbi.nlm.nih.gov/37919168/</u>
- Alban A, Meroni M, Fuchs B, <u>Scaglioni MF</u>. Combined use of lower medial thigh perforator (LMTP) flap and pedicled medial sural artery perforator flap (MSAP) for lateral knee defects coverage after sarcoma resection: A case report and literature review of soft tissue defect around knee reconstruction. Microsurgery. 2023 Oct 13. doi: 10.1002/micr.31125. Online ahead of print. PMID: 37830398. IF: 2.08. https://pubmed.ncbi.nlm.nih.gov/37830398/

- Meroni M, Scaglioni MF. Revisiting the pedicled circumflex scapular artery (pCSA) perforator flap: From simple to complex locoregional reconstructions. J Plast Reconstr Aesthet Surg. 2023 Aug 28:S1748-6815(23)00491-6. doi: 10.1016/j.bjps.2023.08.025. PMID: 37748998. Online ahead of print. IF: 3.02. https://pubmed.ncbi.nlm.nih.gov/37748998/
- Poskevicius A, Meroni M, Fuchs B, <u>Scaglioni MF</u>. Combined perforator flaps and lymphatic procedures in reconstructions after sarcoma resection. Microsurgery. 2023 Sep 24. doi: 10.1002/micr.31119. PMID: 37743714. Online ahead of print. IF: 2.08. <u>https://pubmed.ncbi.nlm.nih.gov/37743714/</u>
- Fuchs B, Schelling G, Elyes M, Studer G, Bode-Lesniewska B, <u>Scaglioni MF</u>, Giovanoli P, Heesen P, On Behalf Of The SwissSarcomaNetwork. Unlocking the Power of Benchmarking: Real-World-Time Data Analysis for Enhanced Sarcoma Patient Outcomes. Cancers (Basel). 2023 Sep 2;15(17):4395. doi: 10.3390/cancers15174395. PMID: 37686671. IF: 5.20. <u>https://pubmed.ncbi.nlm.nih.gov/37686671/</u>
- Vourvachis M, Goodarzi MR, <u>Scaglioni MF</u>, Tartanus J, Jones A, Cheng HT, Abdelrahman M. Pedicled circumflex scapular artery perforator flap with intra-axillary tunneling for axillary defect coverage after surgical excision of hidradenitis suppurativa: A case report and literature review. Microsurgery. 2023 Sep 7. doi: 10.1002/micr.31105. Online ahead of print. PMID: 37675648 Review. IF: 2.08. <u>https://pubmed.ncbi.nlm.nih.gov/37675648/</u>
- Meroni M, <u>Scaglioni MF</u>. Pedicled circumflex scapular artery perforator flap with intraaxillary tunneling for axillary defect coverage after surgical excision of hidradenitis suppurativa: A case report and literature review. Microsurgery. 2023 Aug 25. doi: 10.1002/micr.31102. Online ahead of print. PMID: 37626471. IF: 2.08. https://pubmed.ncbi.nlm.nih.gov/37626471/
- <u>Scaglioni MF</u>, Meroni M, Fuchs B. Combination of four pedicled flaps for multilayer reconstruction of massive pelvic defect: A case report. Microsurgery. 2023 Apr 23. doi: 10.1002/micr.31051. Online ahead of print. PMID: 37088915. IF: 2.08.
- <u>https://pubmed.ncbi.nlm.nih.gov/37088915/</u>
- Fritz C, Meroni M, <u>Scaglioni MF</u>. Pedicled double-paddle conjoined medial sural artery perforator flap for popliteal defect coverage after skin tumor excision: A case report. Microsurgery. 2023 Apr 6. doi: 10.1002/micr.31050. Online ahead of print. PMID: 37022117. IF: 2.08. <u>https://pubmed.ncbi.nlm.nih.gov/37022117/</u>
- Mosku N, Heesen P, Christen S, <u>Scaglioni MF</u>, Bode B, Studer G, Fuchs B; Swiss Sarcoma Network. The Sarcoma-Specific Instrument to Longitudinally Assess Health-Related Outcomes of the Routine Care Cycle. Diagnostics (Basel). 2023 Mar 22;13(6):1206. doi: 10.3390/diagnostics13061206. PMID: 36980513. Free PMC article. Review. IF: 3.99. <u>https://pubmed.ncbi.nlm.nih.gov/36980513/</u>
- Theus-Steinmann C, Schelling G, Heesen P, Breitenstein S, <u>Scaglioni MF</u>, Fuchs B. How Is the Spectrum of Sarcoma Surgery Assessed? Cancers (Basel). 2023 Feb 18;15(4):1305. doi:10.3390/cancers15041305. PMID: 36831645. IF: 5.2. <u>https://pubmed.ncbi.nlm.nih.gov/36831645/</u>
- Rodi T, <u>Scaglioni MF</u>. Reply: The Versatility of the Pedicled Medial Sural Artery Perforator Flap: From Simple to Its Chimeric Pattern and Clinical Experience with 37 Cases. Plast Reconstr Surg. 2023 Feb 1;151(2):345e-346e. doi: 10.1097/PRS.0000000000009871. Epub 2022 Nov 15. PMID: 36696341. IF: 4.73. https://pubmed.ncbi.nlm.nih.gov/36696341/

- Yoshimatsu H, Karakawa R, Scaglioni MF, Fuse Y, Yano T. Use of intraoperative indocyanine green angiography for detection and prediction of congestion in pedicled island flaps. Microsurgery. 2023 Jan 17. doi: 10.1002/micr.31009. Online ahead of print. PMID: 36649266. IF:2.08. <u>https://pubmed.ncbi.nlm.nih.gov/36649266</u>
- <u>Scaglioni MF</u>, Meroni M. The use of arterial coupler for small size perforator-to-perforator microvascular anastomosis. Microsurgery. 2023 Jun 22. doi: 10.1002/micr.31078. Online ahead of print. PMID: 37345620. IF: 2.08. <a href="https://pubmed.ncbi.nlm.nih.gov/37345620/">https://pubmed.ncbi.nlm.nih.gov/37345620/</a>
- Tartanus J, Meroni M, <u>Scaglioni MF</u>. The use of double free flaps with intra-flap anastomosis for complex defects reconstruction. Microsurgery. 2023 Jul 3. doi:10.1002/micr.31083. Online ahead of print. PMID: 37401118. IF: 2.08. <u>https://pubmed.ncbi.nlm.nih.gov/37401118/</u>
- <u>Scaglioni MF</u>, Meroni M, Fritsche E. Stacked profunda artery perforator flaps with intraflap anastomosis for moderate to large breast autologous reconstruction. Microsurgery. 2023 Jul;43(5):444-451. doi: 10.1002/micr.30974. Epub 2022 Oct 7. PMID: 36205200. IF: 2.08. <u>https://pubmed.ncbi.nlm.nih.gov/36205200/</u>
- Calabrese S, Meroni M, <u>Scaglioni MF</u>. The use of vertical postero-medial thigh flap as lymphatic flow-through flap for upper thigh defect reconstruction and lymphatic sequelae prevention in sarcoma surgery: A case report. Microsurgery. 2023 May;43(4):382-386. doi: 10.1002/micr.30971. Epub 2022 Oct 4. PMID: 36193796. IF: 2.08. <u>https://pubmed.ncbi.nlm.nih.gov/36193796/</u>
- Werner J, Rajan GP, <u>Scaglioni MF</u>. Functional reconstruction of the unilateral supraglottis and piriform sinus with a triple chimeric superficial circumflex iliac artery perforator flap after supraglottic laryngectomy: A case report.Microsurgery. 2023 Mar;43(3):266-272. doi: 10.1002/micr.30951. Epub 2022 Aug 15. PMID: 35969412. IF: 2.08. <u>https://pubmed.ncbi.nlm.nih.gov/35969412/</u>
- <u>Scaglioni MF</u>, Meroni M, Fuchs B, Knobe M, Fritsche E. The use of the chimeric conjoint flap technique for complex defects reconstruction throughout the body: Clinical experience with 28 cases. Microsurgery. 2023 Feb;43(2):109-118. doi: 10.1002/micr.30936. Epub 2022 Jul 1. PMID: 35775973 IF: 2.08.

https://pubmed.ncbi.nlm.nih.gov/35775973/

 <u>Scaglioni MF</u>, Meroni M, Fritsche E. Pedicled superficial circumflex iliac artery perforator flap combined with lymphovenous anastomosis between the recipient site lymphatic vessels and flap superficial veins for reconstruction of groin/thigh tissue defect and creation of lymph flow-through to reduce lymphatic complications: A report of preliminary results. Microsurgery. 2023 Jan;43(1):44-50. doi: 10.1002/micr.30840. Epub 2021 Nov 15. PMID: 34779002. IF:2.08.

https://pubmed.ncbi.nlm.nih.gov/34779002/

#### UROLOGY

# Charles-Henry Rochat, Gregory Johannes Wirth, Martina Martins-Favre (Clinique Générale-Beaulieu)

- Falagario UG, Knipper S, Pellegrino F, Martini A, Akre O, Egevad L, Grönberg H, Moschovas MC, Bravi CA, Tran J, Heiniger Y, von Kempis A, Schaffar R, Carrieri G, <u>Rochat CH</u>, Mottrie A, Ahlering TE, John H, Patel V, Graefen M, Wiklund P; ERUS Scientific Working Group on Prostate Cancer of the European Association of Urology. Prostate Cancer-specific and All-cause Mortality After Robot-assisted Radical Prostatectomy: 20 Years' Report from the European Association of Urology Robotic Urology Section Scientific Working Group. Eur Urol Oncol. 2023 Sep 1:S2588-9311(23)00168-2. doi: 10.1016/j.euo.2023.08.005. Epub ahead of print. PMID: 37661459. IF: 13.10. <u>https://pubmed.ncbi.nlm.nih.gov/37661459/</u>
- Pellegrino F, Falagario UG, Knipper S, Martini A, Akre O, Egevad L, Aly M, Moschovas MC, Bravi CA, Tran J, Heiniger Y, von Kempis A, Schaffar R, Carrieri G, Briganti A, Montorsi F, <u>Rochat CH</u>, Mottrie A, Ahlering TE, John H, Patel V, Graefen M, Wiklund P; ERUS Scientific Working Group on Prostate Cancer of the European Association of Urology. Assessing the Impact of Positive Surgical Margins on Mortality in Patients Who Underwent Robotic Radical Prostatectomy: 20 Years' Report from the EAU Robotic Urology Section Scientific Working Group. Eur Urol Oncol. 2023 Dec 27:S2588-9311(23)00287-O. doi: 10.1016/j.euo.2023.11.021. Epub ahead of print. PMID: 38155061. IF: 13.10. <u>https://pubmed.ncbi.nlm.nih.gov/38155061/</u>

# Scientific Communications

(Specialities in alphaberical order)

# ONCOLOGY

#### RADIO-ONCOLOGY

#### Clinique de Genolier; Clinique Générale-Beaulieu

#### Oral presentations

- Nagy A, Fargier-Voiron M, Perichon N, Matzinger O, Jaccard M. Synchrony modality on Radixact: Characterization of dose profiles and development of an End-to-End methodology, Journées Scientifiques SFPM 2023, June 7-9<sup>th</sup>, Nancy.
- Fargier-Bochaton M, M. Jaccard M. Radiotherapy of the breast: Radixact and Procubitus
   O. 18<sup>th</sup> Journée Romande de Radio-Oncologie, October 5<sup>th</sup> 2023, Vevey.
- Fargier-Voiron M, Nagy A, Perichon N, De Marco C, Conrad M, Matzinger O, Jaccard M. Synchrony modality on RadiXact: development of an End-to-End methodology. Rencontres des Physiciens romands, October 6<sup>th</sup> 2023, Hôpital de la Tour, Geneva.
- M. Fargier-Voiron M, Nagy A, Perichon N, De Marco C, Conrad M, Matzinger O, Jaccard M. Synchrony modality on Radixact: Evaluation of the targeting accuracy SSRPM Annual Meeting 2023, November 30<sup>th</sup> – December 1<sup>st</sup>, Luzern.

#### Posters

- Perichon N, Jaccard M, Fargier-Voiron M, Matzinger O, Bulling S. End-to-end tests for Cyberknife treatment delivery with Raystation treatment planning system. ESTRO annual meeting 2023, May 12-16<sup>th</sup>, Vienna.
- Jaccard M, Fargier-Voiron M, Perichon N, De Marco C, Matzinger O, Bulling S, Caparrotti F. Evaluation of treatment delivery quality for right breast tomotherapy in prone position. ESTRO annual meeting 2023, May 12-16th, Vienna.
- De Marco C, Fargier-Voiron M, Perichon N, Matzinger O, Jaccard M. Changing TPS: What methodology to adopt to avoid traumatizing a radiotherapy service? Example of VMAT technique treatments for locoregional left breasts. Journées Scientifiques SFPM 2023, June 7-9<sup>th</sup>, Nancy.
- Jaccard M, Fargier-Voiron M, Perichon N, Conrad M, De Marco C, Cosinschi A, Fargier-Bochaton O, Matzinger O and Caparrotti F. Prone position for right breast tomotherapy treatment: dosimetric advantage and delivery quality assessment. SASRO Annual meeting 2023, August 31<sup>st</sup> - September 2<sup>nd</sup>, Bern.
- Fargier-Voiron M, Nagy A, Perichon N, Conrad M, De Marco C, Cosinschi A, Matzinger O, Caparrotti F, Jaccard M. Dosimetric comparison between CyberKnife and Radixact for prostate stereotactic body radiotherapy with and without urethra sparing. SASRO Annual meeting 2023, August 31<sup>st</sup>- September 2nd, Bern.
- De Marco C, Fargier-Voiron M, Perichon N, Matzinger O, Jaccard M. New TPS in a radiotherapy department: a methodology to maintain treatment planning quality – Example for locoregional left breasts treatments. SASRO Annual meeting 2023, August 31<sup>st</sup> - September 2<sup>nd</sup>, Bern.
- Aubry C, Legros S, Jaccard M, Matzinger O. Evolution of organs at risk contouring time. SASRO Annual meeting 2023, August 31<sup>st</sup> - September 2<sup>nd</sup>, Bern.

 Lorton O, Achard V, Koutsouvelis N, Jaccard M, Vanhoutte F, Dipasquale G, Ost P, Zilli T. Elective Nodal Irradiation for Oligorecurrent Nodal Prostate Cancer: Interobserver Variability in the PEACE V-STORM Randomized Phase 2 Trial. SASRO Annual meeting 2023, August 31<sup>st</sup>- September 2<sup>nd</sup>, Bern.

#### Lectures

 Perichon N. Master Physique fondamentale et applications, parcours Physique médicale, Teaching in dosimetry of ionizing radiation, 30h, 2<sup>nd</sup> semester 2022, Rennes (France).

#### Participation in training courses and congresses

- Perichon N. ESTRO course Advanced Imaging for Physicists, March 26-30th Brussels.
- Fargier-Voiron M. RayStation Scripting course, RaySearch Laboratories, March 21-22<sup>th</sup>, online course.
- Jaccard M, Perichon N, Fargier-Voiron M, Conrad M, Décaillet S, De Marco C. Rencontre des Physiciens Romands, March 10th 2023, Clinique Générale-Beaulieu.
- Matzinger O, Cosinschi A, Vermeille M, Caparrotti F, Jaccard M and Fargier-Voiron M. ESTRO annual meeting 2023, May 12-16th, Vienna.
- Perichon N. SASRO one-day multidisciplinary workshop: MR integration in radiation therapy, May 22 2023, Zurich.
- De Marco C, Perichon N, Nagy A. Journées Scientifiques SFPM 2023, June 7-9<sup>th</sup>, Nancy.
- Jaccard M, Perichon N, Fargier-Voiron M. Applied Medical Physics Meeting, June 22<sup>nd</sup>, Bern.
- Matzinger O, Cosinschi A, Caparrotti F, Vermeille M, Jaccard M, Perichon N, Conrad M. SASRO Annual meeting 2023, August 31st- September 2<sup>nd</sup>, Bern.
- Lestrade L. SFRO Annual meeting 2023, September 20<sup>th</sup> September 23<sup>rd</sup>.
- Matzinger O, Fargier-Bochaton O, Vermeille M, Fargier-Voiron M, Jaccard M, Décaillet S.
   18<sup>th</sup> Journée Romande de Radio-Oncologie, October 5<sup>th</sup> 2023, Vevey.
- Jaccard M, Perichon N, Fargier-Voiron M. Rencontre des Physiciens Romands, October 6<sup>th</sup> 2023, Hôpital de la Tour, Geneva.
- De Marco C. User meeting RaySearch France, October 17-18th, Nice.
- Fargier-Voiron M, Jaccard M. SSRPM Annual Meeting 2023, November 30th December 1<sup>st</sup>, Luzern.
- Jaccard M, Conrad M. Applied Medical Physics Meeting, December 15th, Bern.

#### **Conference chairmanships**

- M. Conrad chaired the Physics Symposium, Offline, online, real-time adaptation: challenges and opportunities during the SASRO Annual meeting 2023, August 31<sup>st</sup> – September 2<sup>nd</sup>, Bern.
- M. Jaccard chaired the Proffered Paper Session III, Biology Clinics Physics, during the SASRO Annual meeting 2023, August 31<sup>st</sup>- September 2<sup>nd</sup>, Bern.
- M. Jaccard was a member of the Jury for the Young Investigator Award during the SASRO Annual meeting 2023, August 31<sup>st</sup>- September 2<sup>nd</sup>, Bern.
- M. Jaccard chaired the scientific session SSRMP Research grant during the SSRMP Annual Meeting 2023, November 30<sup>th</sup> – December 1<sup>st</sup>, Luzern.

#### ORTHOPEDIC SURGERY

# Victor Valderrabano (Schmerzklinik Basel)

#### Chairmanships

- Swiss Medical Network Ortho Day 2023, Bellevue Palace Bern, March 17, 2023.
- IBRA Orthopaedic Foot & Ankle MASTER COURSE, International Bone Research Association IBRA, Anatomy Department, University of Basel, November 17–18, 2023.
- 2<sup>nd</sup> Basel International Ankle Osteoarthritis Course, IBRA Orthopaedic Foot & Ankle MASTER COURSE, International Bone Research Association IBRA, Anatomy Department, University of Basel, June 9-10, 2023.

#### Presentations, Moderations, Workshops in Conferences

Numerous presentations on national and international conferences and webinars.

#### SPINAL SURGERY

# Frédéric Schils (Clinique Générale-Beaulieu)

- Schils F: Step by step cervical arthroplasty Tips and tricks: Spineart Arthroplasty Symposium , October 26-27, 2023, Lisbon Portugal
- Schils F: Literature overview and typical indications of cervical disc arthroplasty: Spineart Arthroplasty Symposium , October 26-27, 2023, Lisbon Portugal
- Schils F: Hernies discales et décompressions, 1<sup>ère</sup> journée du rachis November 09, .2023, Geneva, Switzerland
- Schils F: Les colonnes instrumentées pourquoi, quand, comment ? 1<sup>ère</sup> journée du rachis, November 09, 2023, Geneva, Switzerland
- Schils F: Robotic Spine Surgery where do we stand and where do we go?, November 23, 2023, Iberic Spine Summit, Lisbon, Portugal
- Schils F: Live Surgery in Los Angeles, USA, with Dr. Michael Dorsi: Minimal Invasive Tlif with robotics, October 16, 2023

#### Philippe Otten (Clinique Générale Ste-Anne)

#### Lectures and Courses

- Otten P: Présentation de cas et discussion avec panel, SYNS, Fribourg, Mai 2023.
- Mannion A F, Mariaux F, Werth P, Pearson A M, Lurie J, Fekete T F, Kohler M, Haschtmann D, Kleinstueck F S, Jeszenszky D, Loibl M, <u>Otten P</u>, Norberg I M, Porchet F : Evaluation of «appropriate use criteria» for surgical decision making in lumbar degenerative spondylolisthesis. A controlled, multicentre, prospective observational study. Eurospine 2023, Frankfurt, Octobre 2023.
- <u>Otten P</u>: Le développement durable dans les Hôpitaux et en chirurgie du rachis. Présentation et session's Chairman. Spine Summit Francophone, Bordeaux, Novembre 2023.

#### Posters

- Valsecchi D, <u>Otten P</u>: Uncommon 4<sup>th</sup> ventricule hematoma from bulbar choroid plexus papilloma. Joint Annual Meeting of the SNS and SGNC (EPoster), Zurich, November 23-24, 2023.
- Valsecchi D, Sprenger L, Maestretti G, <u>Otten P</u>: Cranioplasty with 3D-printed titanium flap in a case of isolated cranial melorheostosis, a case report. Joint Annual Meeting of the SNS and SGNC (EPoster), Zurich, November 23-24, 2023.

#### **Educational activities**

• Otten P: Cours de Neurochirurgie, Master Médecine UniFribourg.

#### UROLOGY

# Rochat C-H (Clinique Générale-Beaulieu)

# Symposia, webinars, workshops and courses

- <u>Rochat C-H</u>: Surgical workshop on obstetric fistula repair and urethral stenosis in Tanguiéta, North Benin, April 3–15, 2023.
- Rochat C-H: Collaboration Europe/Afrique francophone autour de la fistule obstétricale:
   30 ans d'expérience. Webinar Falsulf (Fédération des associations et des sociétés d'urologie de langue française), September 1<sup>st</sup>, 2023.
- <u>Rochat C-H</u>: Moderation at Humans at the Cutting Edge of Robotic Surgery 2023 International Innovation Awards 2023, Ghent, Belgium, October 8, 2023.
- <u>Rochat C-H</u>: 30 years of experience in Benin: how to scale up. Congrès FIGO, Paris, October 12, 2023.
- <u>Rochat C-H</u>: Fistules obstétricales: le modèle de Tanguiéta. Congrès AFU, Paris, November 22, 2023.
- <u>de Boccard G-A</u>: 20 years of Robotic Assisted Vasectomy Reversal. 11<sup>th</sup> Annual Symposium of the Robotic Assisted Microsurgical & Endoscopic Society, Istanbul, November 4, 2023.
- <u>de Boccard G-A</u>: Robotic Assisted Microsurgery in Ophthalmology. Théa Fondation for Innovation and Training in Surgery, Geneva, October 20, 2023.

#### Wirth G (Clinique Générale-Beaulieu)

- Moderator at the "Congrès Annuel de la Société Suisse d'Urologie", Lausanne, September 20, 2023.
- Audit as an expert leader mandated by the German Society of Oncology (DKG) and OnkoZert, a certification body, at the prostate center of the Biel Hospital, July 25-26, 2023.
- Course (undergraduate) at the Faculty of Medicine, Pharmaceutical Sciences of Gynecology and Andrology, Geneva.
- Course (postgraduate), urological emergencies, Emergency Department, HUG, Geneva.
- Implementation of the da Vinci robotic surgery program, Daler Hospital (Fribourg), April 2023, with the first intervention on site on April 27, 2023.

#### Martins-Favre M (Clinique Générale-Beaulieu)

- <u>Martins-Favre M</u>, Wirth G, Hauser J, Carera C, Caviezel A, Fleury N, Chollet Y, Rohner S, Tuchschmid Y, Gross T, Verzotti G, Lalive JE, Treuthardt C, Rochat CH, Mayor G, Sao-Nam T, Altwegg G, Klein J, de Boccard GA, Vlamopoulos Y, De Gorski A, Bitton A, Mottaz A, Schoofs F, Hugonnet C, Iselin C, Mc Adam-Gampert S, Fenner V, Mart A, Renard J, Regusci S. Does the quality performance of the radiologist and MRI ameliorate the diagnostic accuracy of prostate fusion-guided targeted biopsy in the detection of prostate cancer. Congrès suisse d'urologie Urology, September 21-22, 2023.
- <u>Martins-Favre M</u>, Regusci S: Symposium Thérapie focale et Imagerie uroradiologique du cancer de la prostate. Du diagnostic de qualité au choix du meilleur traitement – Centre Biotech, Geneva, 31.10.2023.
- <u>Martins-Favre M</u>: Membre de la Commission d'analyse SAB Projet Perfuse Hôpital Edouard Henriot - Lyon, décembre 2023.

#### Regusci S (Clinique Générale-Beaulieu)

 <u>Regusci S</u>, Van Riel L, Rochat CH, Vlamopoulos Y, Bitton A, De Reijke T, Martins-Favre M. Focal transperineal laser ablation (TPLA) treatment of localized prostate cancer: short and mid-term functional outcomes and toxicity. ESUR Rome, Septembre 21, 2023.

#### Textbook

- <u>Rochat CH</u>: Robot-assisted Prostatectomy Anterior Approach. Robotic Urology. Hubert John and Peter Wiklund Editors. Springer, in press.
- <u>de Boccard G</u>: Robotic Assisted Vasectomy Reversal and Varicocelectomy. Robotic U
- Dubuisson JB, Dubuisson J, <u>Martins Favre M</u>, <u>Wirth GJ</u>: «Ureteral Complications of Gynecological Surgery», Springer, 2023, ISBN 978-3-031-15597-0. <u>https://link.springer.com/book/10.1007/978-3-031-15598-7</u>

#### Poster

#### • 1<sup>st</sup> prize

Pellegrino F, <u>Rochat CH</u>: Prostate cancer specific and all-cause mortality after robotassisted radical prostatectomy: 20 years report from the EAU Robotic Urology Section (ERUS) Scientific Working Group. EERUS Congress, Florence, September 13-15, 2023.

# **SCIENTIFIC REPORT 2023**

Swiss Medical Network Route du Muids 3, CH-1272 Genolier www.swissmedical.net